

HR ANALYSIS DASHBOARD

Associates Degree

Bachelor's Degree

Doctoral Degree

High School

Master's Degree

Overall Employees

1470

Attrition

237

Attrition Rate

16.12%

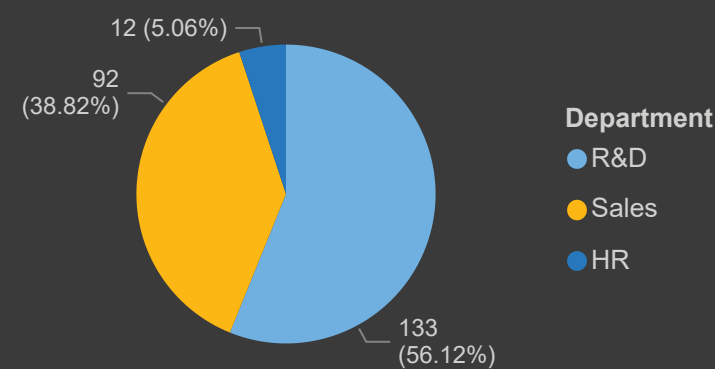
Active Employees

1233

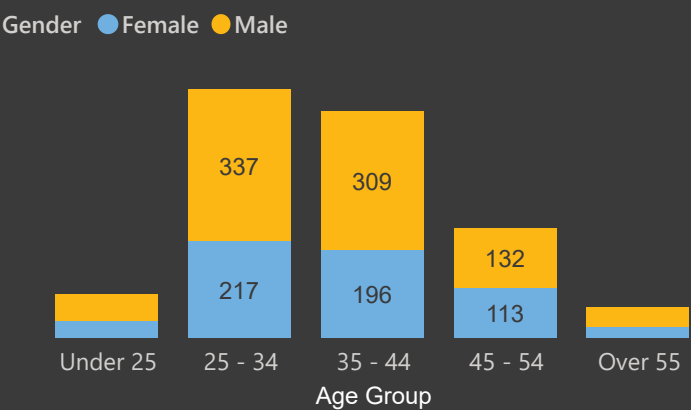
Average Age

37

Department-wise Attrition



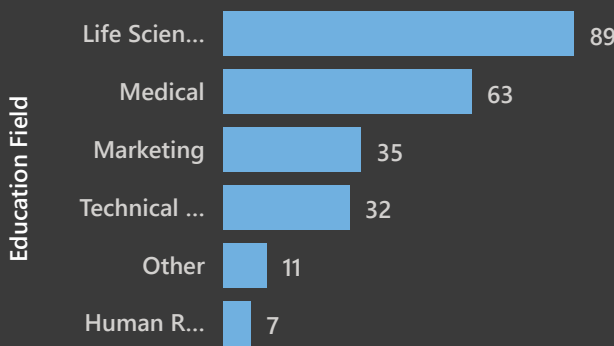
Number of Employees by Age Group



Job Satisfaction

Job Role	1	2	3	4	Total
Human Resources	10	16	13	13	52
Research Director	15	16	27	22	80
Sales Representative	12	21	27	23	83
Manager	21	21	27	33	102
Healthcare Representative	26	19	43	43	131
Manufacturing Director	26	32	49	38	145
Laboratory Technician	56	48	75	80	259
Research Scientist	54	53	90	95	292
Sales Executive	69	54	91	112	326
Total	289	280	442	459	1470

Attrition Count by Education Field



Attrition Rate by Gender for Different Age Groups

