

WINES REVIEWS

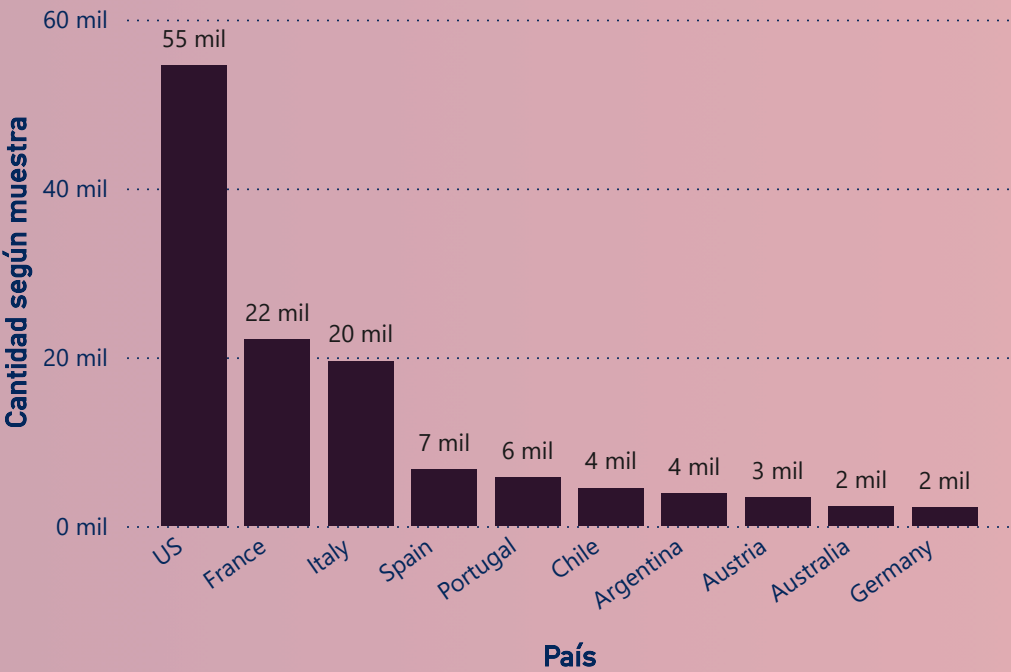
130 mil

Vinos

42 %

USA #1

Top 10 de Países por cantidad de vinos

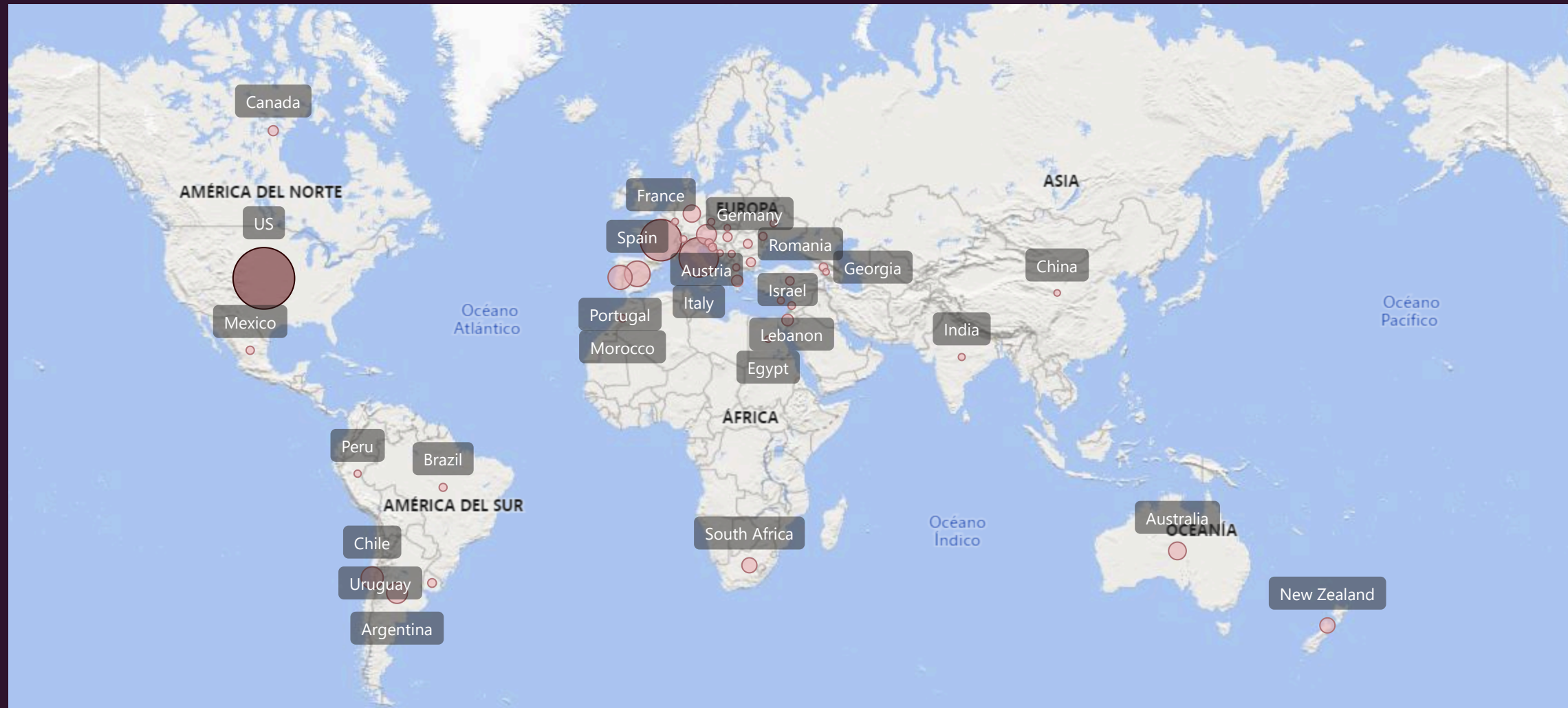


Vinos por puntaje segun País

Titulo	Variedad
Avignonesi 1995 Occhio di Pernice (Vin Santo di Montepulciano)	Prugnolo Gentile
Biondi Santi 2010 Riserva (Brunello di Montalcino)	Sangiovese
Cardinale 2006 Cabernet Sauvignon (Napa Valley)	Cabernet Sauvign
Casa Ferreirinha 2008 Barca-Velha Red (Douro)	Portuguese Red
Casanova di Neri 2007 Cerretalto (Brunello di Montalcino)	Sangiovese Gross
Cayuse 2008 Bionic Frog Syrah (Walla Walla Valley (WA))	Syrah
Chambers Rosewood Vineyards NV Rare Muscat (Rutherglen)	Muscat
Charles Smith 2006 Royal City Syrah (Columbia Valley (WA))	Syrah
Château Cheval Blanc 2010 Saint-Émilion	Bordeaux-style Re
Château Haut-Brion 2014 Pessac-Léognan	Bordeaux-style W
Château Lafite Rothschild 2010 Pauillac	Bordeaux-style Re
Château Léoville Barton 2010 Saint-Julien	Bordeaux-style Re
Château Léoville Las Cases 2010 Saint-Julien	Bordeaux-style Re
Krug 2002 Brut (Champagne)	Champagne Blenc
Louis Roederer 2008 Cristal Vintage Brut (Champagne)	Champagne Blenc
Quinta do Noval 2011 Nacional Vintage (Port)	Port



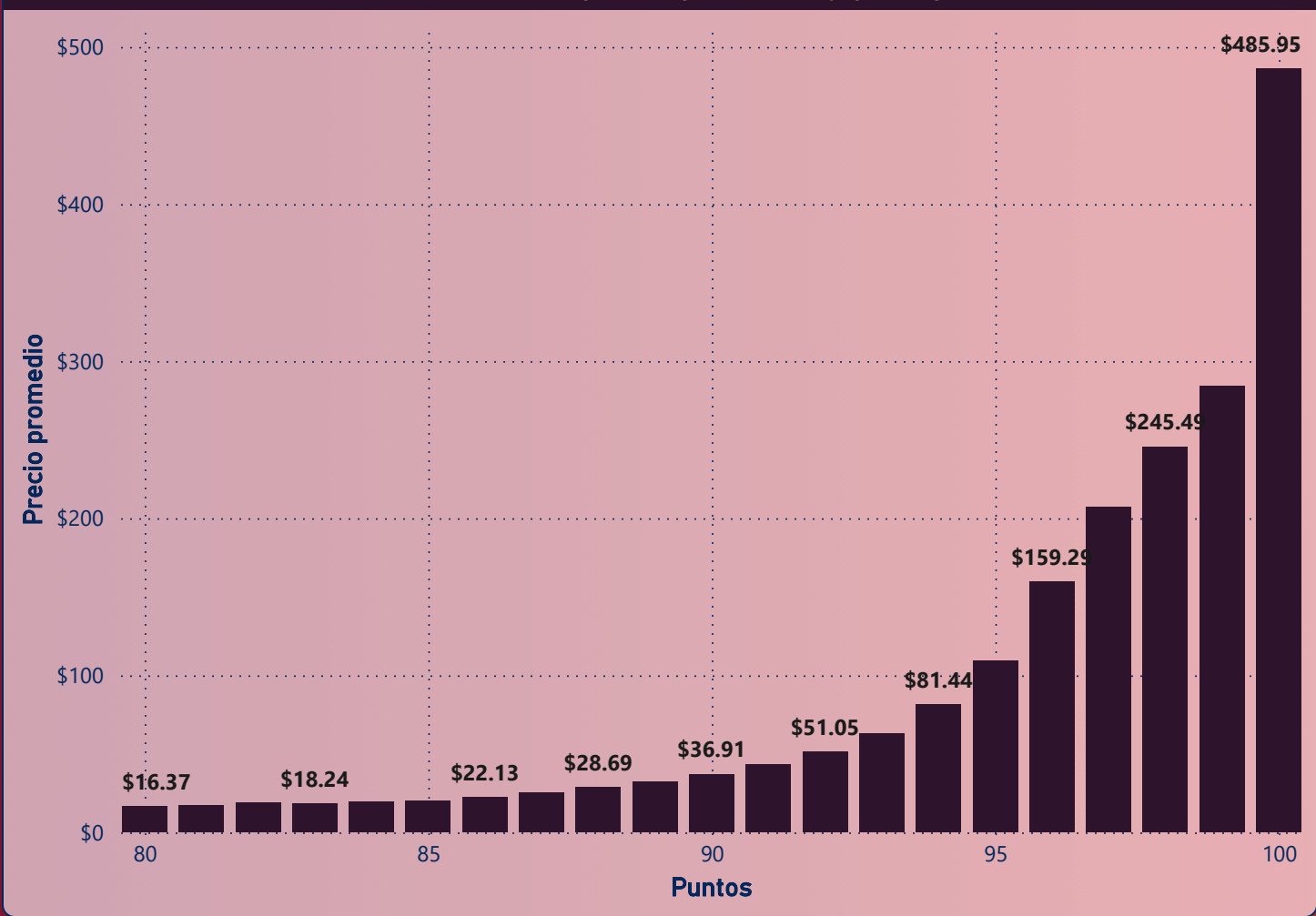
Países productores de Vinos



WINES REVIEWS



Relación entre precio promedio y puntaje



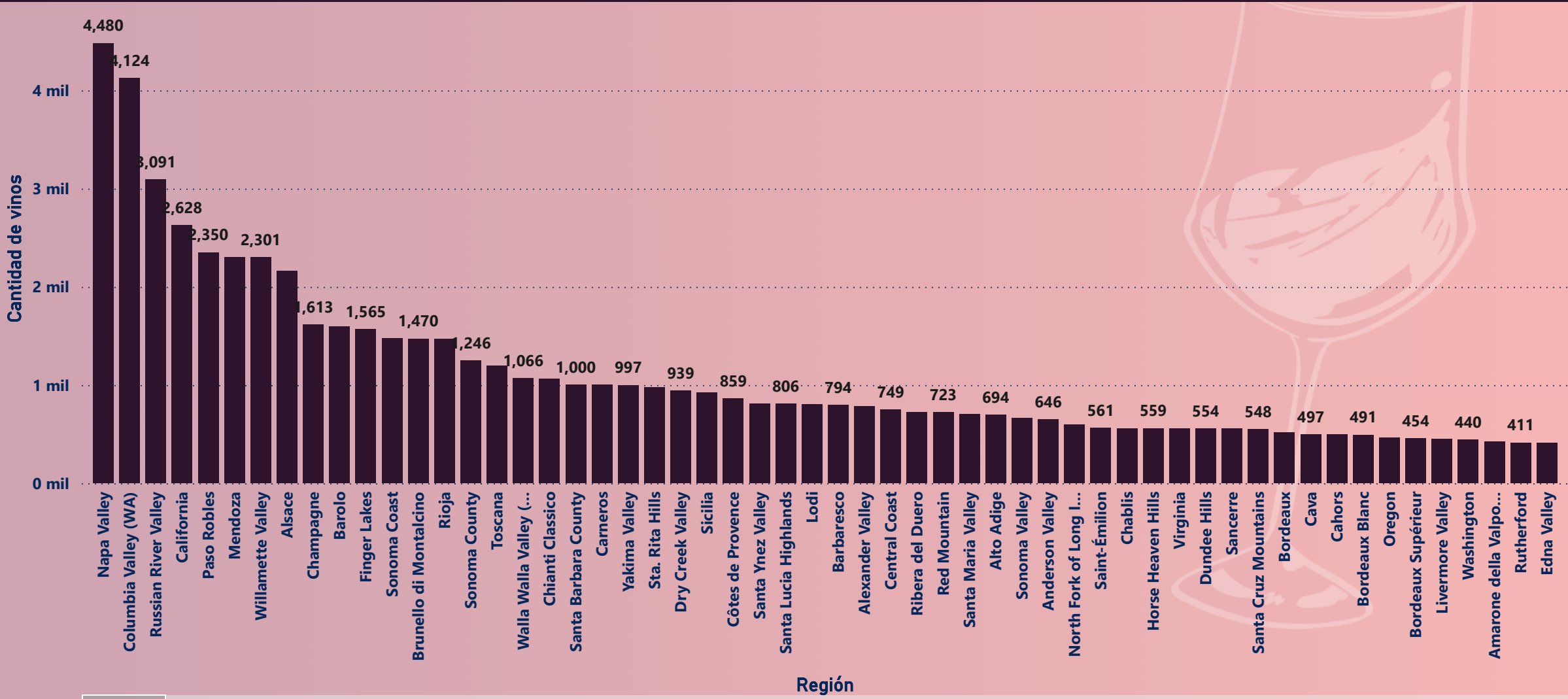
Países con mayor promedio de puntaje en vinos

country	# Vinos	Mediana de points
England	74	91
Austria	3,345	90
Canada	257	90
Germany	2,165	90
India	9	90
Australia	2,329	89
Bulgaria	141	89
China	1	89
France	22,093	89
Hungary	146	89
Israel	505	89
Switzerland	7	89
Luxembourg	6	89
Morocco	28	89
Croatia	73	88
Czech Republic	12	88
Total	129,909	88





Regiones con mayor producción de vinos





Variedad de uvas

