



# ITALY

Current G-Grade

## 7.2/10

MIN: 6.1 MAX: 9.4

### 2.8

#### Population

in Millions of people, 2014

### 2.1

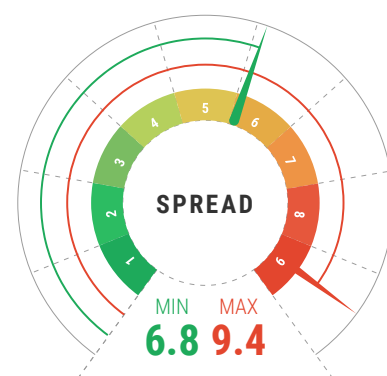
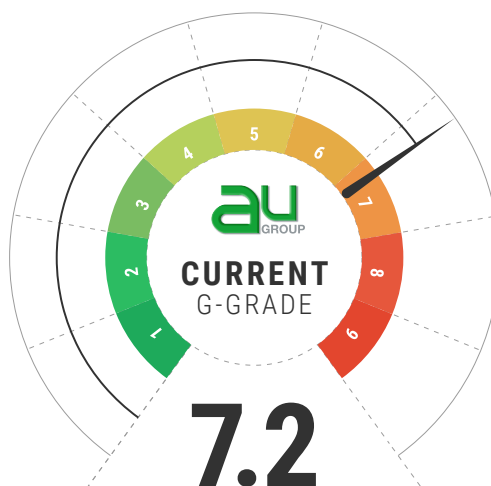
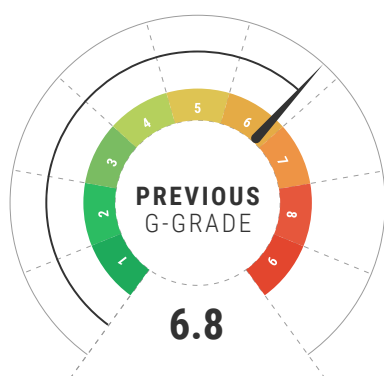
#### Gross Domestic Product

in % of change, 2014

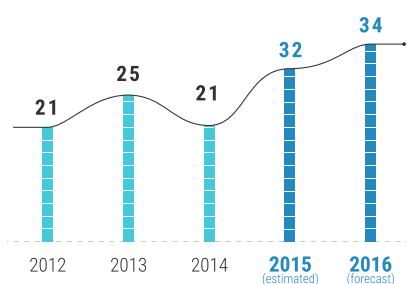
### 4 900

#### Gross Domestic Product per Capita

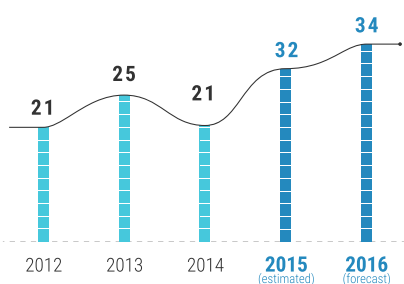
in USD, 2014



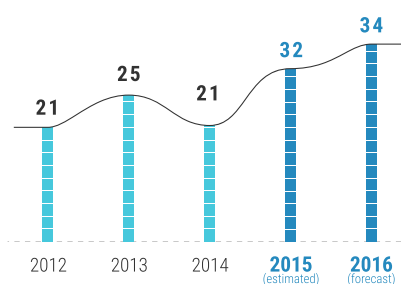
#### POPULATION (in Millions of people)



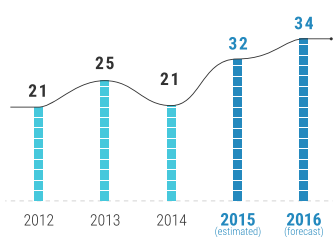
#### GROSS DOMESTIC PRODUCT (in % Change)



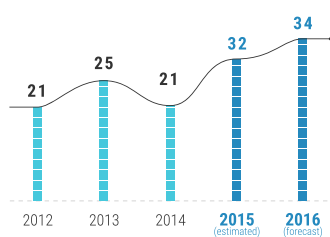
#### GROSS DOMESTIC PRODUCT per CAPITA (in US Dollars)



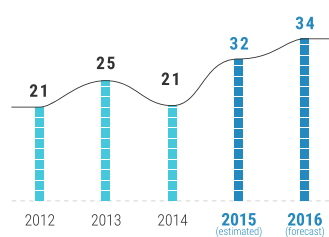
#### INFLATION (index)



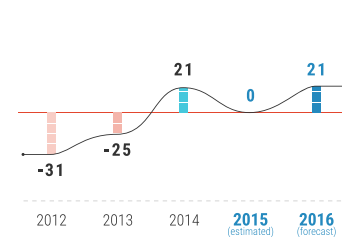
#### UNEMPLOYMENT RATE (in % of total labor force)



#### GENERAL GOVERNMENT GROSS DEBT (in % of GDP)



#### CURRENT ACCOUNT BALANCE (in % of GDP)



Source: International Monetary Fund