

# Cucumber Report

Jun 7, 2024, 11:28:43 PM

Start : Jun 07, 11:28:37.460 PM

End : Jun 07, 11:28:42.564 PM

Duration : 5.104 s

Features

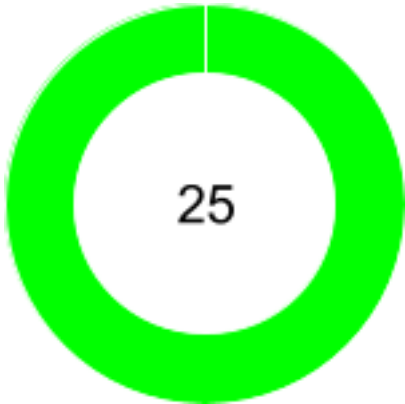
Scenarios

Steps

PASSED - 1  
FAILED - 0  
SKIPPED - 0

PASSED - 5  
FAILED - 0  
SKIPPED - 0

PASSED - 25  
FAILED - 0  
SKIPPED - 0

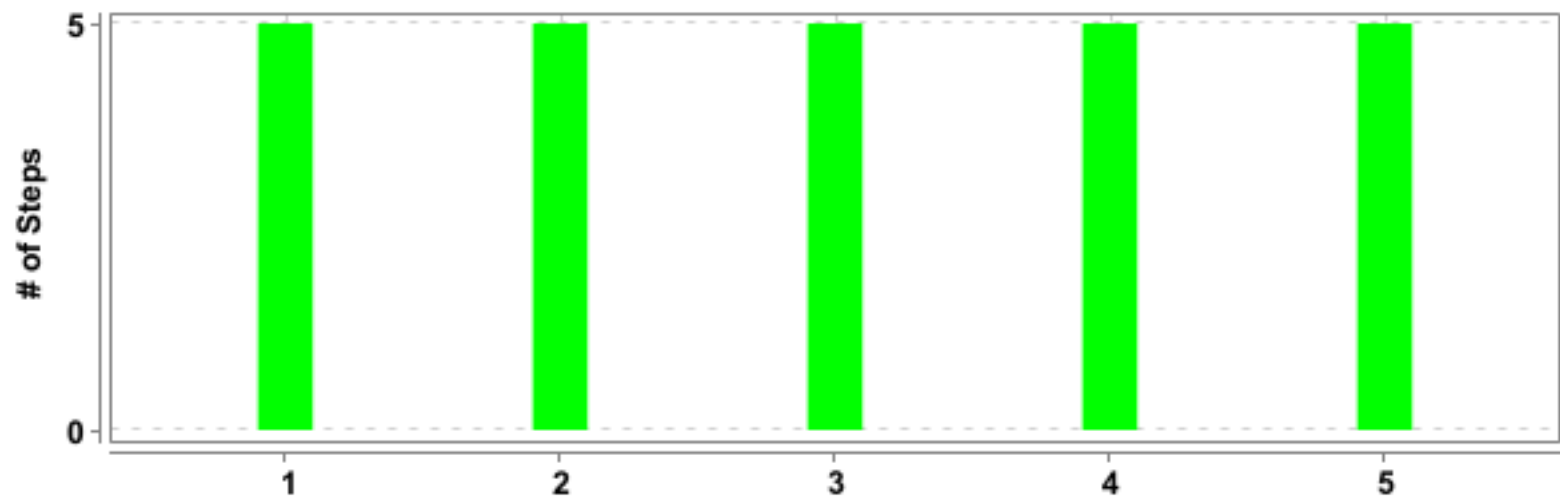


Feature		Scenario				Step			
Name	Duration	T	P	F	S	T	P	F	S
<u>XYZ Bank</u>	5.104 s	5	5	0	0	25	25	0	0

<b>Tag</b>	<b>Scenario</b>				<b>Feature</b>			
<b>Name</b>	<b><i>T</i></b>	<b><i>P</i></b>	<b><i>F</i></b>	<b><i>S</i></b>	<b><i>T</i></b>	<b><i>P</i></b>	<b><i>F</i></b>	<b><i>S</i></b>
@XYZBank	5	5	0	0	1	1	0	0
@AddCustomer	5	5	0	0	1	1	0	0





#	Feature Name	T	P	F	S	Duration
1	<u>XYZ Bank</u>	5	5	0	0	5.104 s

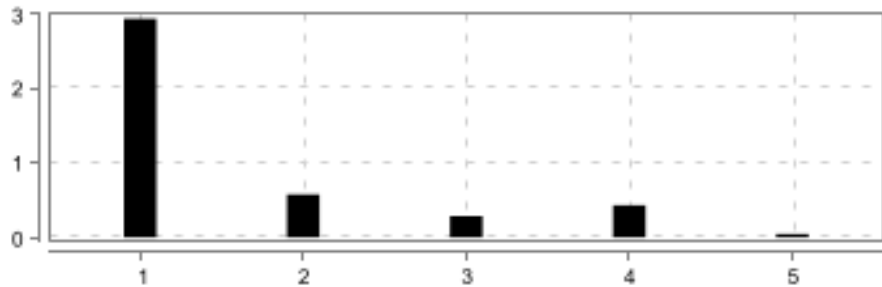



#	Feature Name	Scenario Name	T	P	F	S	Duration
1	<u>XYZ Bank</u>	<u>Add Customer</u>	5	5	0	0	4.291 s
2	<u>XYZ Bank</u>	<u>Add Customer</u>	5	5	0	0	0.201 s
3	<u>XYZ Bank</u>	<u>Add Customer</u>	5	5	0	0	0.194 s
4	<u>XYZ Bank</u>	<u>Add Customer</u>	5	5	0	0	0.189 s
5	<u>XYZ Bank</u>	<u>Add Customer</u>	5	5	0	0	0.199 s

**XYZ Bank**

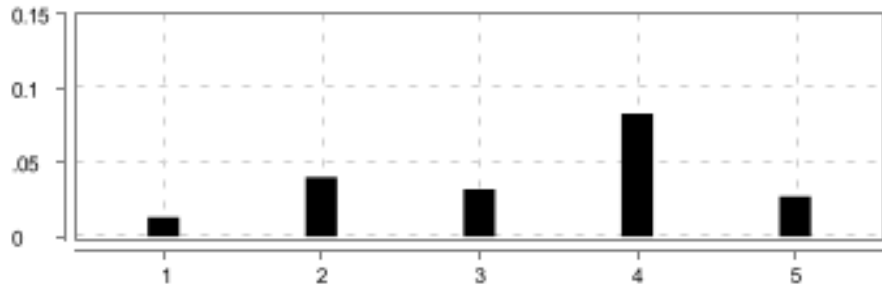

<b>PASSED</b>	<b>DURATION - 5.104 s</b>	Scenarios		Steps	
/ 11:28:37.460 PM // 11:28:42.564 PM /		Total - 5		Total - 25	
		Pass - 5		Pass - 25	
		Fail - 0		Fail - 0	
		Skip - 0		Skip - 0	

**Add Customer**

<div>PASSED</div> <div>DURATION - 4.291 s</div>		 <table border="1"><thead><tr><th>Step</th><th>Duration (s)</th></tr></thead><tbody><tr><td>1</td><td>~2.9</td></tr><tr><td>2</td><td>~0.6</td></tr><tr><td>3</td><td>~0.3</td></tr><tr><td>4</td><td>~0.4</td></tr><tr><td>5</td><td>~0.1</td></tr></tbody></table>	Step	Duration (s)	1	~2.9	2	~0.6	3	~0.3	4	~0.4	5	~0.1	<div>Steps</div> <div>Total - 5</div> <div>Pass - 5</div> <div>Fail - 0</div> <div>Skip - 0</div>	
Step	Duration (s)															
1	~2.9															
2	~0.6															
3	~0.3															
4	~0.4															
5	~0.1															
/ 11:28:37.466 PM // 11:28:41.757 PM /																
XYZ Bank																
@XYZBank @AddCustomer																

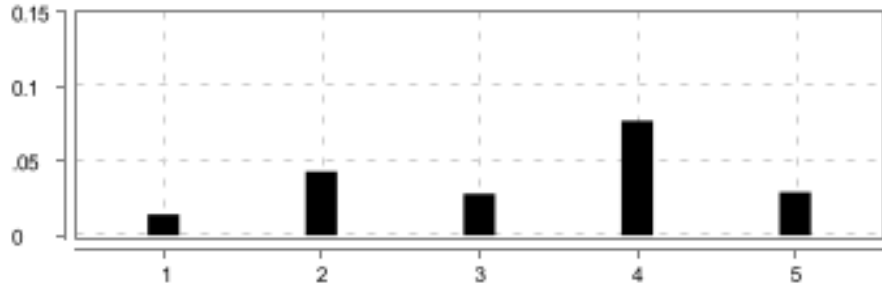

#	Step / Hook Details	Status	Duration
1	Given user goes to url "https://www.globalsqa.com/angularJs-protractor/BankingProject/#/login"	PASSED	2.938 s
2	When click on Bank Manager Login	PASSED	0.575 s
3	And click on Add Customer	PASSED	0.286 s
4	And enter firstname "John", lastname "Doe", postcode "12345"	PASSED	0.433 s
5	And click on Add Customer Submit button	PASSED	0.046 s

**Add Customer**

<div>PASSED</div> <div>DURATION - 0.201 s</div>		 <table border="1"><thead><tr><th>Step</th><th>Duration (s)</th></tr></thead><tbody><tr><td>1</td><td>0.015</td></tr><tr><td>2</td><td>0.042</td></tr><tr><td>3</td><td>0.033</td></tr><tr><td>4</td><td>0.085</td></tr><tr><td>5</td><td>0.028</td></tr></tbody></table>	Step	Duration (s)	1	0.015	2	0.042	3	0.033	4	0.085	5	0.028	<div>Steps</div> <div>Total - 5</div> <div>Pass - 5</div> <div>Fail - 0</div> <div>Skip - 0</div>	
Step	Duration (s)															
1	0.015															
2	0.042															
3	0.033															
4	0.085															
5	0.028															
/ 11:28:41.764 PM // 11:28:41.965 PM /																
XYZ Bank																
@XYZBank @AddCustomer																

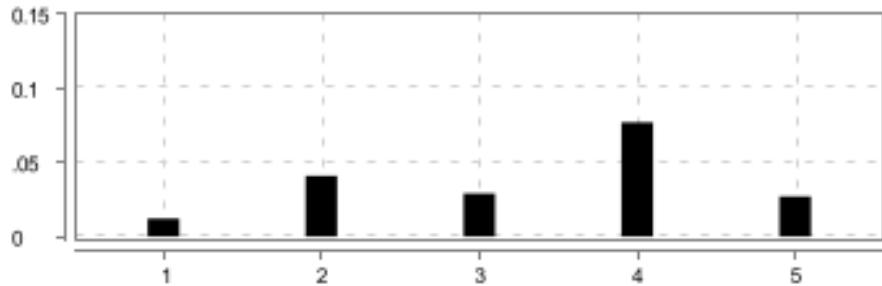

#	Step / Hook Details	Status	Duration
1	Given user goes to url "https://www.globalsqa.com/angularJs-protractor/BankingProject/#!/login"	PASSED	0.013 s
2	When click on Bank Manager Login	PASSED	0.040 s
3	And click on Add Customer	PASSED	0.032 s
4	And enter firstname "Can", lastname "Kaya", postcode "45677"	PASSED	0.083 s
5	And click on Add Customer Submit button	PASSED	0.027 s

### Add Customer

PASSED	DURATION - 0.194 s		Steps Total - 5 Pass - 5 Fail - 0 Skip - 0	
/ 11:28:41.971 PM // 11:28:42.165 PM /				
XYZ Bank				
@XYZBank @AddCustomer				

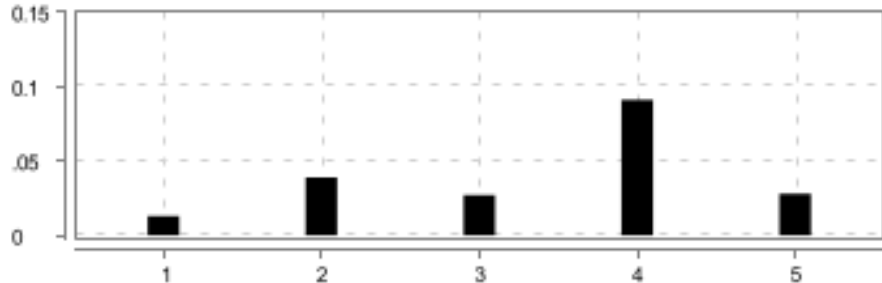

#	Step / Hook Details	Status	Duration
1	Given user goes to url "https://www.globalsqa.com/angularJs-protractor/BankingProject/#!/login"	PASSED	0.014 s
2	When click on Bank Manager Login	PASSED	0.043 s
3	And click on Add Customer	PASSED	0.028 s
4	And enter firstname "Ali", lastname "Can", postcode "34576"	PASSED	0.077 s
5	And click on Add Customer Submit button	PASSED	0.029 s

### Add Customer

PASSED	DURATION - 0.189 s		Steps Total - 5 Pass - 5 Fail - 0 Skip - 0				
/ 11:28:42.170 PM // 11:28:42.359 PM /							
XYZ Bank							
@XYZBank @AddCustomer							

#	Step / Hook Details	Status	Duration
1	Given user goes to url "https://www.globalsqa.com/angularJs-protractor/BankingProject/#!/login"	PASSED	0.012 s
2	When click on Bank Manager Login	PASSED	0.041 s
3	And click on Add Customer	PASSED	0.029 s
4	And enter firstname "Veli", lastname "Yan", postcode "98761"	PASSED	0.077 s
5	And click on Add Customer Submit button	PASSED	0.027 s

### Add Customer

PASSED		DURATION - 0.199 s			<div>Steps</div> <div>Total - 5</div> <div>Pass - 5</div> <div>Fail - 0</div> <div>Skip - 0</div>		
/ 11:28:42.365 PM // 11:28:42.564 PM /							
XYZ Bank							
@XYZBank @AddCustomer							

#	Step / Hook Details	Status	Duration
1	Given user goes to url "https://www.globalsqa.com/angularJs-protractor/BankingProject/#!/login"	PASSED	0.013 s
2	When click on Bank Manager Login	PASSED	0.039 s
3	And click on Add Customer	PASSED	0.027 s
4	And enter firstname "Fatma", lastname "Tan", postcode "56782"	PASSED	0.091 s
5	And click on Add Customer Submit button	PASSED	0.028 s