

Estimated RTs

logRT




Pre-critical

Critical

Spillover

Post-spillover

Region

Condition  A: Plausible  B: Medium Plausible  C: Implausible

5.70

5.65

5.60

5.55

5.50

