

MOBILE SALES DASHBOARD

Mobile Model

All

Payment Method

All

Brand


All

MTD Report

Same Period Last Year


Total Sales

769.20M




Total quantity

19K




Total Transaction

4K

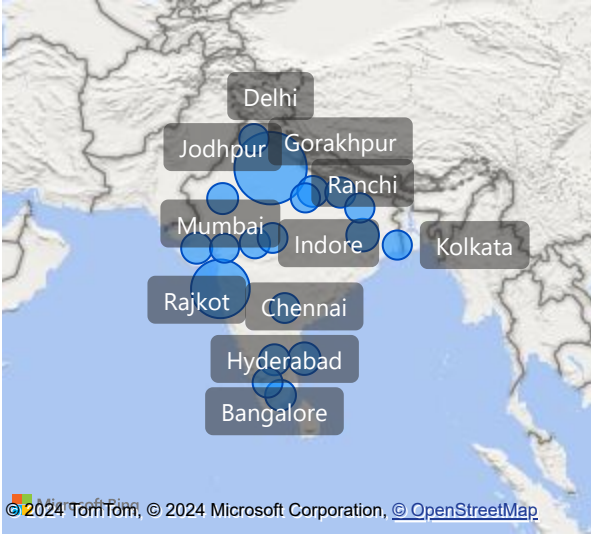


Average Price

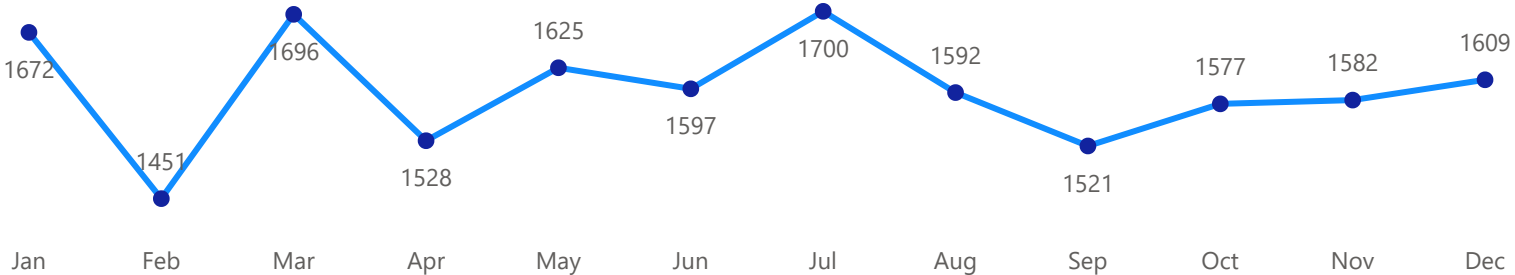
40.11K



Sales by City



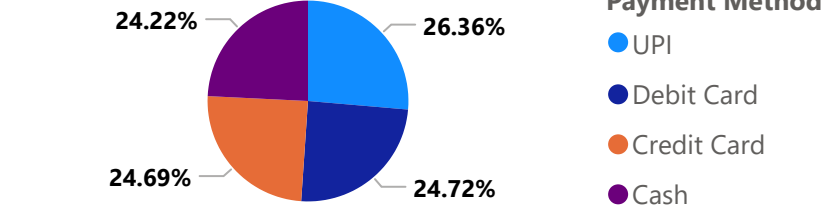
Monthly Sales Quantity



Total Sales by Mobile Model

iPhone SE	60M
OnePlus N...	58M
Galaxy Not...	56M
Vivo Y51	55M
Galaxy S21	53M

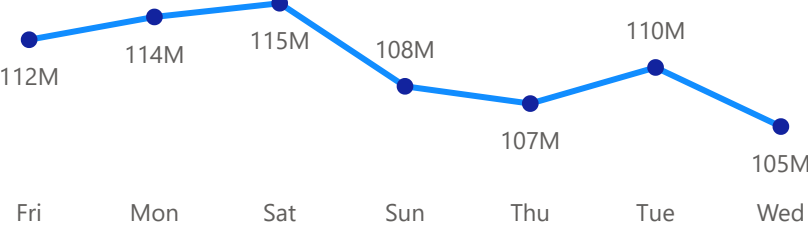
Transaction by Payment Method



Customer Rating

Excellent	10812
Average	1956
Poor	1395

Sales by Day





MOBILE SALES DASHBOARD

Mobile Model

All

Payment Method

All

Year, Quarter, Month, Day

2022

Mobile Sales
Dashboard

Same Period Last Year

Total Sales

19.56M



Total quantity

445



Total Transaction

96

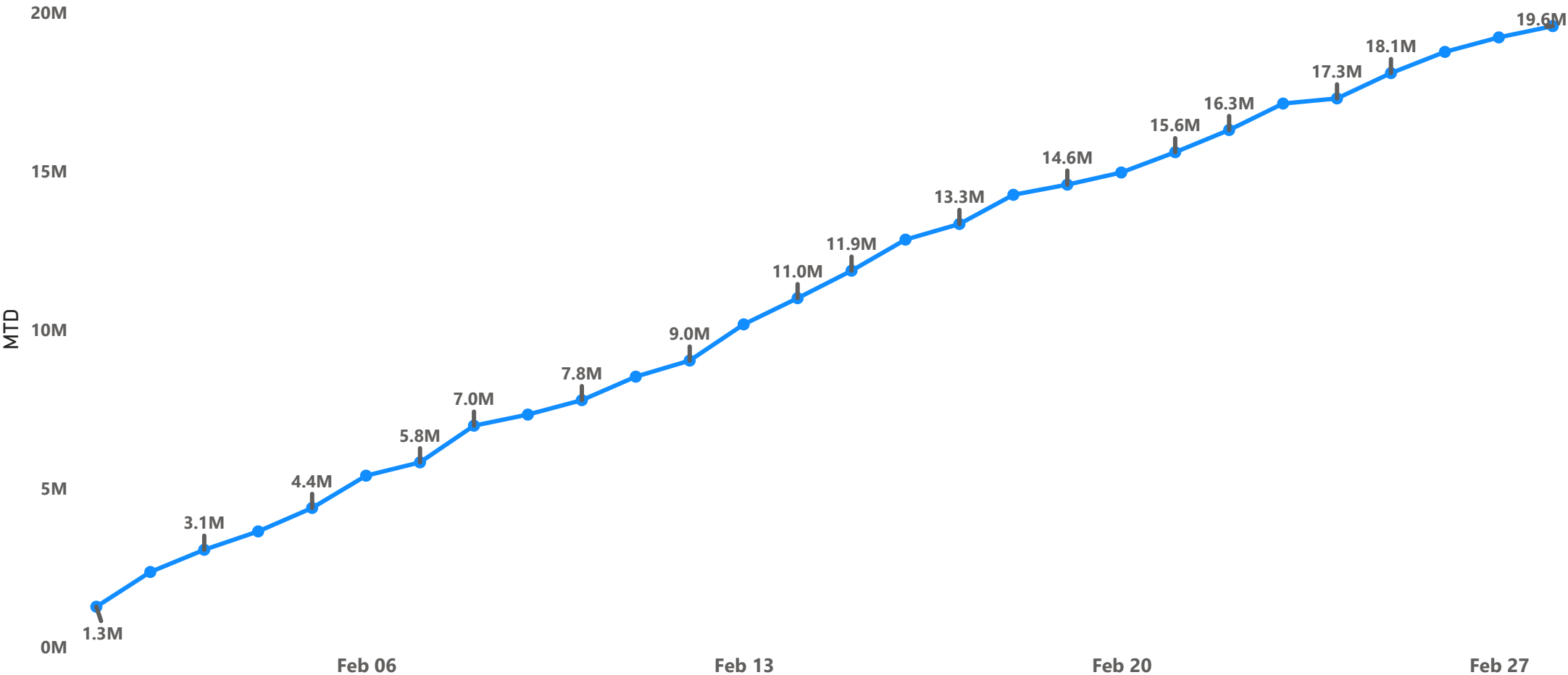


Average Price

44.10K



MTD by Year, Quarter, Month and Day



Mobile Sales Dashboard

MTD Report

Jan

Feb

Mar

Apr

May

Jun

Jul

Aug

Sep

Oct

Nov

Dec

MOBILE SALES DASHBOARD

Mobile Model

All

Payment Method

All

Year, Quarter, Month, Day

All

Total Sales

769.20M

Total quantity

19K

Total Transaction

4K

Average Price

40.11K

Year	Quarter	Total Sales	Same Period Last Year
2021	Qtr 4	58,815,520.38	
2022	Qtr 1	66,946,186.07	
2022	Qtr 2	63,949,060.03	
2022	Qtr 3	66,594,368.64	
2022	Qtr 4	64,500,225.52	58,815,520.38
2023	Qtr 1	62,889,300.56	66,946,186.07
2023	Qtr 2	64,392,562.93	63,949,060.03
2023	Qtr 3	62,857,201.87	66,594,368.64
Total		769,204,987.97	574,119,579.67

Total Sales and Same Period Last Year by Year

Total Sales

Same Period Last Year

2021

2022

2023

2024

59M

262M

253M

195M

59M

262M

253M

Total Sales and Same Period Last Year by Month

Total Sales

Same Period Last Year

September

February

June

April

August

March

January

May

July

October

November

December

57M

38M

59M

38M

62M

40M

62M

41M

62M

42M

69M

45M

68M

46M

68M

47M

70M

49M

65M

64M

64M

Total Sales and Same Period Last Year by Quarter

Total Sales

Same Period Last Year

Qtr 4

Qtr 1

Qtr 3

Qtr 2

193M

18...

196M

13...

188M

13...

192M

12...