

Product Sales Performance Dashboard

Product Name

All

Category

All

23K

Total Revenue

50

Products Sold

75

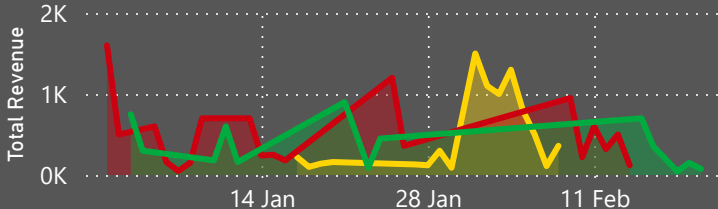
Total Units Sold

303.73

Average Unit Revenue

Total Revenue by SaleDate and Category

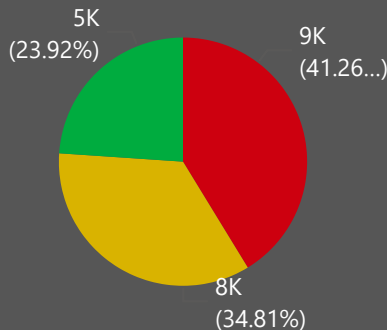
Category ● Appliances ● Electronics ● Furniture



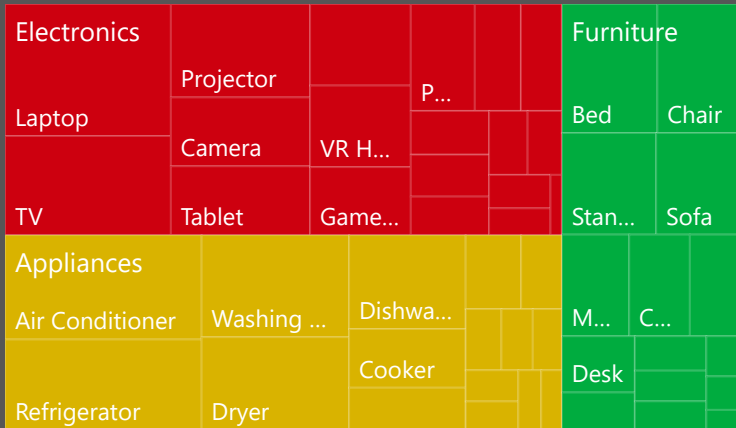
ProductName	Category	Total Units Sold	Total Revenue	Average Unit Revenue	Last Sale
Air Conditioner	Appliances	1	1500	1,500.00	01-02-20
Bed	Furniture	1	900	900.00	21-01-20
Blender	Appliances	1	100	100.00	18-01-20
Bookshelf	Furniture	1	180	180.00	10-01-20
Camera	Electronics	1	700	700.00	13-01-20
Chair	Furniture	5	750	150.00	03-01-20
Coat Rack	Furniture	1	75	75.00	20-02-20
Coffee Maker	Appliances	1	130	130.00	27-01-20
Cooker	Appliances	2	500	250.00	06-02-20
Total		75	22780	303.73	20-02-20

Total Revenue by Category

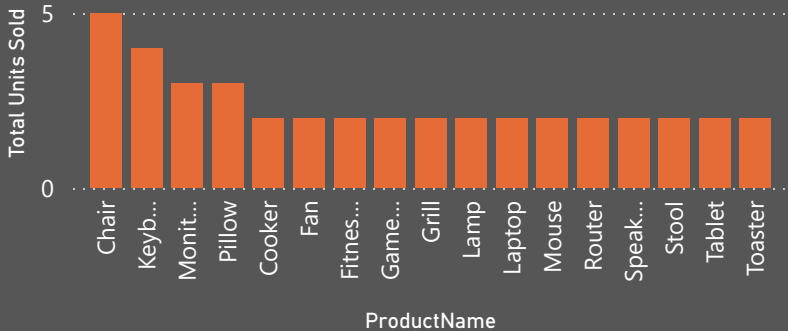
Cat... ● Electronics ● Applian... ▶



Total Revenue by Category and ProductName

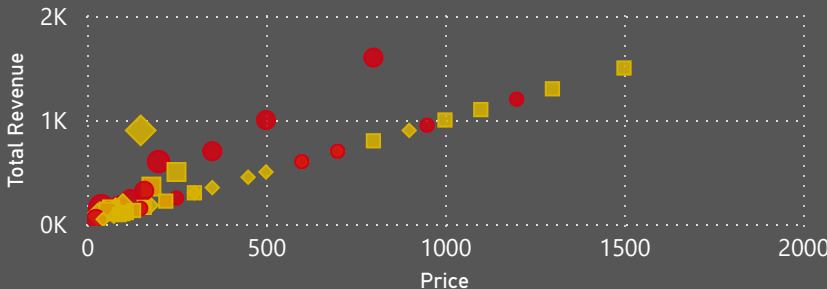


Total Units Sold by ProductName



Total Revenue and Total Units Sold by Category and Price

Category ■ Appliances ● Electronics ◆ Furniture



Total Revenue by SaleDate

