

Cucumber Report

11 Ağu 2023 04:28:28

Start : Ağu 11, 4:24:13.491 ÖÖ

End : Ağu 11, 4:25:23.877 ÖÖ

Duration : 1 m 10.386 s

Features

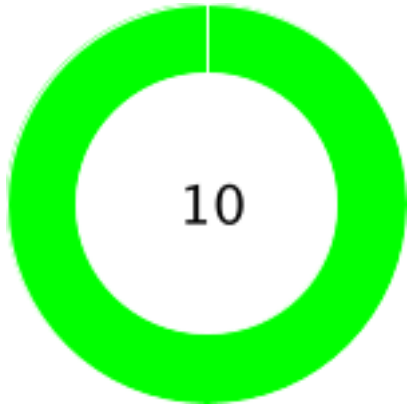
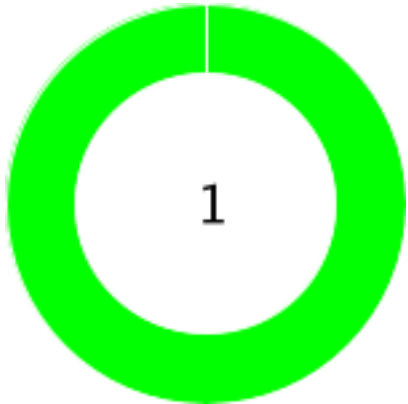
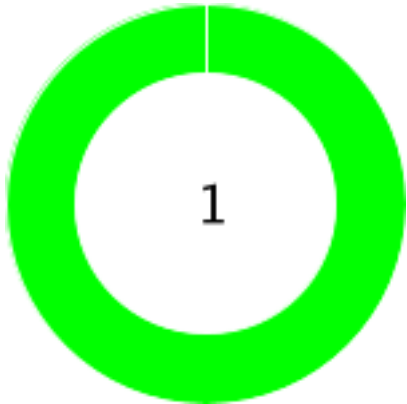
Scenarios

Steps

PASSED - 1
FAILED - 0
SKIPPED - 0

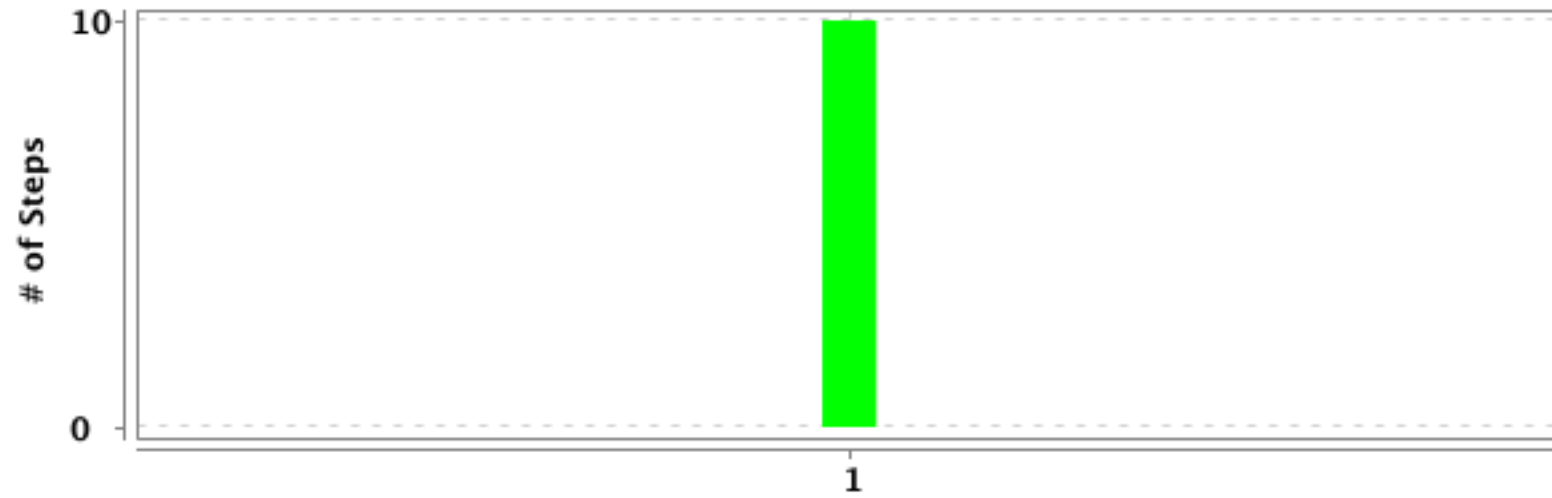
PASSED - 1
FAILED - 0
SKIPPED - 0

PASSED - 10
FAILED - 0
SKIPPED - 0



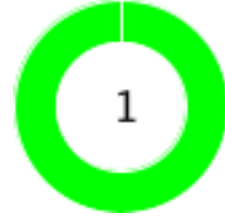



#	Feature Name	T	P	F	S	Duration
1	<u>The Home Page of Patient Register</u>	1	1	0	0	1 m 10.386 s

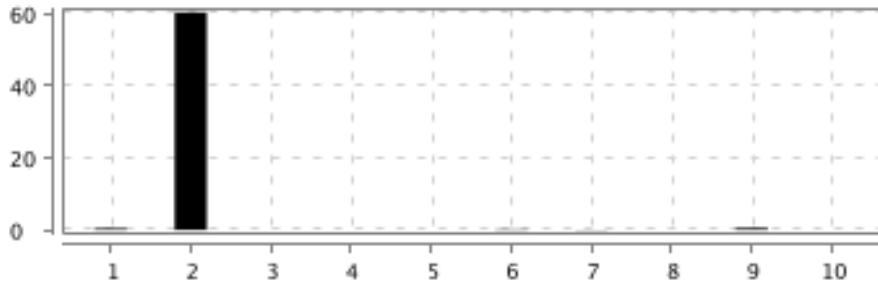
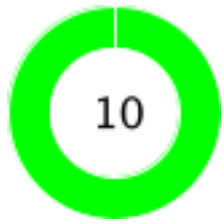


#	Feature Name	Scenario Name	T	P	F	S	Duration
1	<u>The Home Page of Patient Register</u>	<u>The user can go to Report Transactions page (Rapor İşlemleri)</u>	10	10	0	0	1 m 10.386 s

(F)- The Home Page of Patient Register

PASSED	DURATION - 1 m 10.386 s	Scenarios		Steps	
/ 4:24:13.491 ÖÖ // 4:25:23.877 ÖÖ /		Total - 1		Total - 10	
		Pass - 1		Pass - 10	
		Fail - 0		Fail - 0	
		Skip - 0		Skip - 0	

(S)- The user can go to Report Transactions page (Rapor İşlemleri)

<div>PASSED</div> <div>DURATION - 1 m 10.386 s</div>			Steps		
/ 4:24:13.491 ÖÖ // 4:25:23.877 ÖÖ /			Total - 10		
The Home Page of Patient Register			Pass - 10		
@TC0034			Fail - 0		
			Skip - 0		

#	Step / Hook Details	Status	Duration
1	Given The user logs in	PASSED	0.434 s
2	And The user goes Hasta İşlemleri, Ayaktan Hasta İşlemleri and then click Poliklinik Muayene Kayıt	PASSED	1 m 0.350 s
3	When click on Reports button	PASSED	0.055 s
4	And assert the warning message	PASSED	0.002 s
5	And close the warning message	PASSED	0.029 s
6	And click on search button	PASSED	0.155 s
7	And insert the protocol number in the protocol box	PASSED	0.077 s
8	And press enter	PASSED	0.011 s
9	And click on Reports button	PASSED	0.514 s
10	Then assert the Report Transactions pop up	PASSED	0.033 s