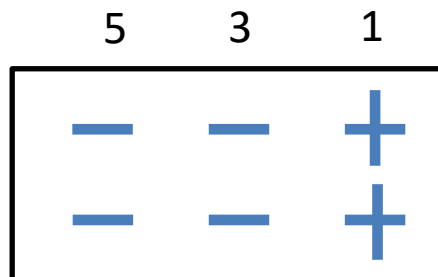
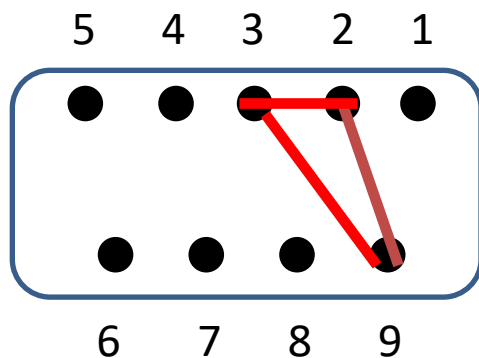


# CABLAGE ROTOR

Ancienne prise




- 1 - blanc
- 2 - gris
- 3 - noir
- 4 - brun
- 5 - vert
- 6 Non câblé



- 1 - blanc
- 2 3 9 - noir
- 5- vert
- 6 - brun
- 8 - gris
- 6 Non câblé

Nouvelle prise



- 1 - vert
- 2 - bleu
- 3 - jaune
- 4 - brun
- 5 - noir
- 6 tresse