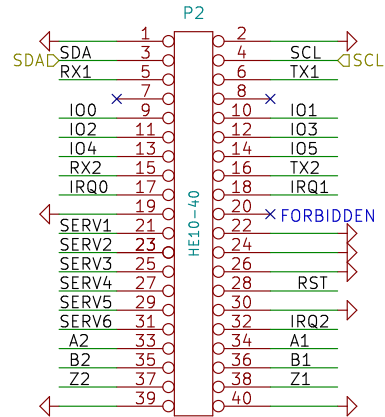
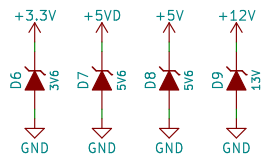
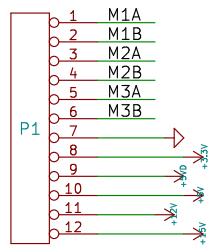


# DEPUIS LA CARTE POWER BOARD DU BLOC ELECTRONIQUE

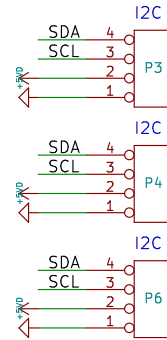
## SIGNAUX DE COMMANDES



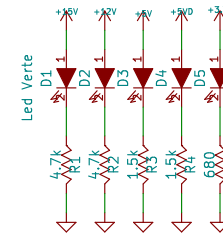
## ALIM/MOTEUR



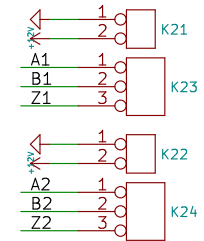
## CONNECTEURS INTERNES



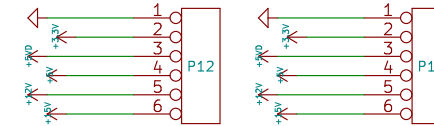
## Voyants Alims



## Codeurs

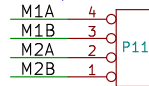


## ALIMS

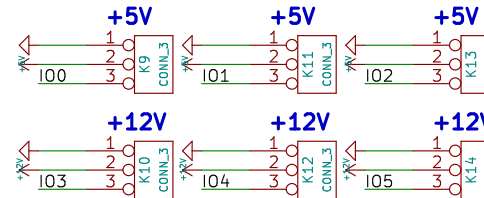


## ENTREES/SORTIES

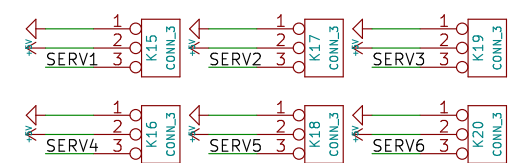
### MOTEURS 1/2



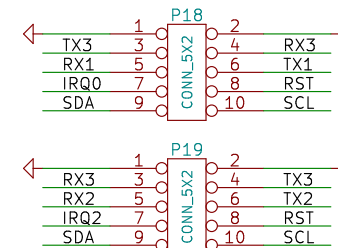
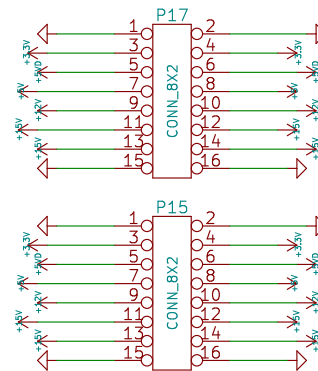
### MOTEURS 3



## SERVOMOTEURS



## VERS LES DEUX CARTES MECHANICAL MAIN BOARD



## F4DEB

Sheet: /  
File: Mechanical\_Power\_Board.sch

## Title: CARTE BLOC MECA

Size: A4 Date: 2018-01-20  
KiCad E.D.A. kicad 4.0.6

Rev: V1-01  
Id: 1/1