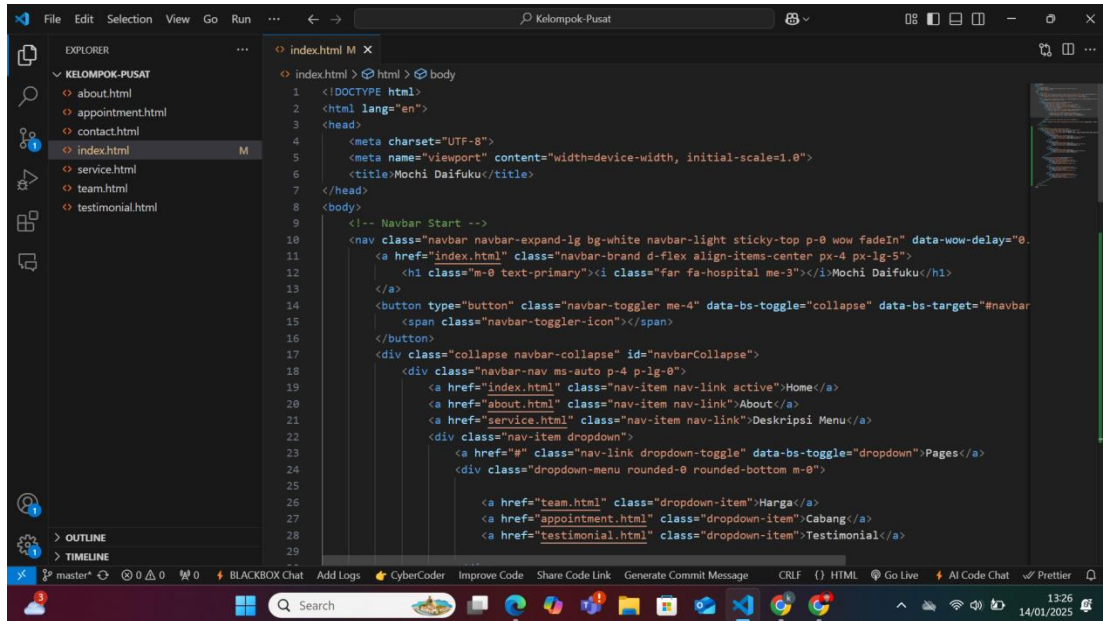


Nama : Ferdian Alfarizi

Npm : 23313007

Kelas : TI 23A

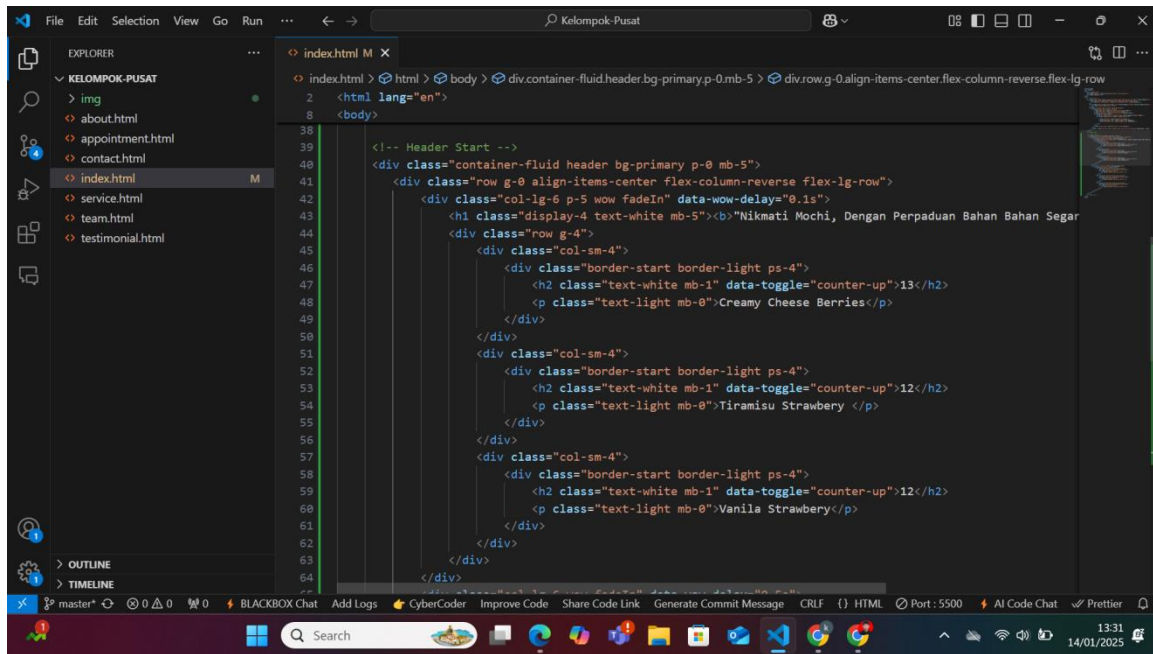
Dokumentasi Web E-Catalog PBO



```
1 <!DOCTYPE html>
2 <html lang="en">
3 <head>
4   <meta charset="UTF-8">
5   <meta name="viewport" content="width=device-width, initial-scale=1.0">
6   <title>Mochi Daifuku</title>
7 </head>
8 <body>
9   <!-- Navbar Start -->
10  <nav class="navbar navbar-expand-lg bg-white navbar-light sticky-top p-0 wow fadeIn" data-wow-delay="0.1">
11    <a href="index.html" class="navbar-brand d-flex align-items-center px-4 px-lg-5">
12      <h1 class="m-0 text-primary"><i class="far fa-hospital me-3"></i>Mochi Daifuku</h1>
13    </a>
14    <button type="button" class="navbar-toggler me-4" data-bs-toggle="collapse" data-bs-target="#navbar"
15      <span class="navbar-toggler-icon"></span>
16    </button>
17    <div class="collapse navbar-collapse" id="navbarCollapse">
18      <div class="navbar-nav ms-auto p-4 p-lg-0">
19        <a href="index.html" class="nav-item nav-link active">Home</a>
20        <a href="about.html" class="nav-item nav-link">About</a>
21        <a href="service.html" class="nav-item nav-link">Deskripsi Menu</a>
22        <div class="nav-item dropdown">
23          <a href="#" class="nav-link dropdown-toggle" data-bs-toggle="dropdown">Pages</a>
24          <div class="dropdown-menu rounded-0 rounded-bottom m-0">
25            <a href="team.html" class="dropdown-item">Harga</a>
26            <a href="appointment.html" class="dropdown-item">Cabang</a>
27            <a href="testimonial.html" class="dropdown-item">Testimonial</a>
28          </div>
29        </div>
30      </div>
31    </div>
32  </nav>
```

Commit Pertama

Membuat Navbar di dalam file Index.HTML Pada Program ini saya menampilkan navigasi home, About, Deskripsi Menu, Pages, dan Harga, Cabang, Testimonial.



```
2 <html lang="en">
8 <body>

38
39
40 <!-- Header Start -->
41 <div class="container-fluid header bg-primary p-0 mb-5">
42 <div class="row g-0 align-items-center flex-column-reverse flex-lg-row">
43 <div class="col-lg-6 p-5 wow fadeIn" data-wow-delay="0.1s">
44 <h1 class="display-4 text-white mb-5"><b>"Nikmati Mochi, Dengan Perpaduan Bahan Bahan Segar
45 <div class="row g-4">
46 <div class="col-sm-4">
47 <div class="border-start border-light ps-4">
48 <h2 class="text-white mb-1" data-toggle="counter-up">13</h2>
49 <p class="text-light mb-0">Creamy Cheese Berries</p>
50 </div>
51 <div class="col-sm-4">
52 <div class="border-start border-light ps-4">
53 <h2 class="text-white mb-1" data-toggle="counter-up">12</h2>
54 <p class="text-light mb-0">Tiramisu Strawberry </p>
55 </div>
56 <div class="col-sm-4">
57 <div class="border-start border-light ps-4">
58 <h2 class="text-white mb-1" data-toggle="counter-up">12</h2>
59 <p class="text-light mb-0">Vanila Strawberry</p>
60 </div>
61 </div>
62 </div>
63 </div>
64
```

Commit 2

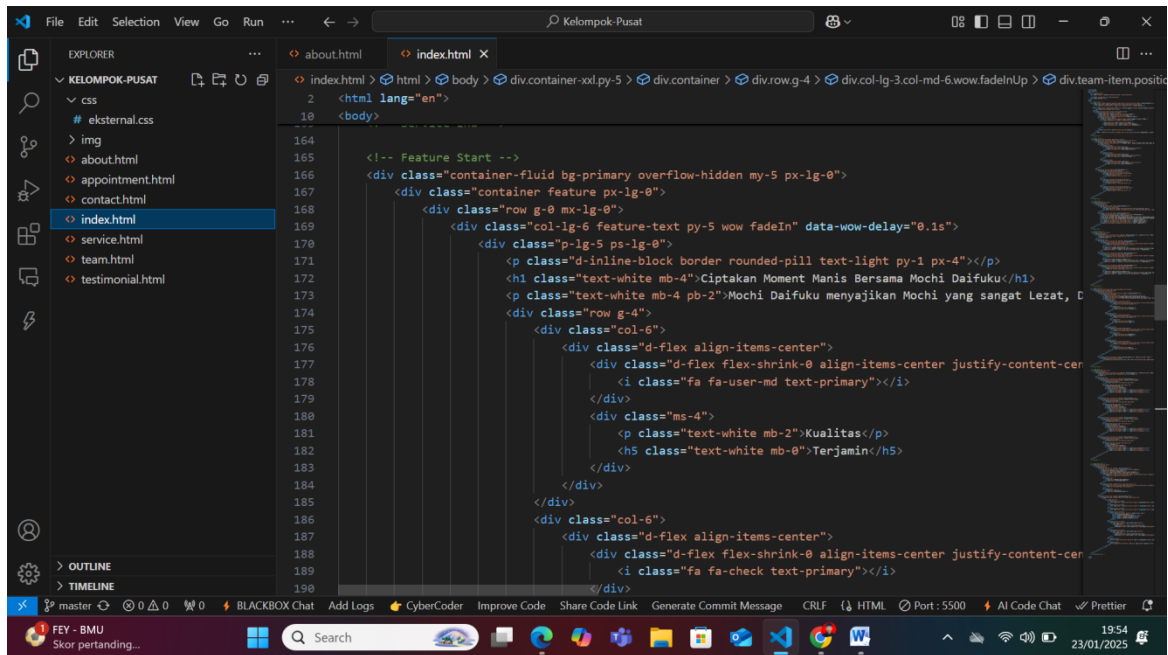
Menambahkan Header Start untuk menambahkan file html lain untuk di panggil tetapi file masih kosong, tampilan beberapa product, dan juga menambahkan folder img serta memanggil foto di dalam file index

```
1 <html lang="en">
2 <body>
3
4
5
6
7
8
9
10
11
12
13
14
15
16
17
18
19
20
21
22
23
24
25
26
27
28
29
30
31
32
33
34
35
36
37
38
39
40
41
42
43
44
45
46
47
48
49
50
51
52
53
54
55 <!-- About Start -->
56 <div class="container-xxl py-5">
57   <div class="container">
58     <div class="row g-5">
59       <div class="col-lg-6 wow fadeIn" data-wow-delay="0.1s">
60         <div class="d-flex flex-column">
61           
62           
63         </div>
64       </div>
65       <div class="col-lg-6 wow fadeIn" data-wow-delay="0.5s">
66         <p class="d-inline-block border rounded-pill py-1 px-4">Tentang Kami</p>
67         <p>The i element represents a span of text in an alternate voice or mood, or otherwise offset from the normal prose in a
68           manner indicating a different quality of text, such as a taxonomic designation, a technical term, an idiomatic phrase
69           from another language, transliteration, a thought, or a ship name in Western texts.
70           MDN Reference
71         <p><i class="fa fa-check-circle text-primary me-3"></i>Rasa Di Jamin Enak</p>
72         <a class="btn btn-primary rounded-pill py-3 px-5 mt-3" href="">Read More</a>
73       </div>
74     </div>
75   </div>
76 </div>
77 </div>
78 <!-- About End -->
79
```

```
1 <html lang="en">
2 <body>
3
4
5
6
7
8
9
10
11
12
13
14
15
16
17
18
19
20
21
22
23
24
25
26
27
28
29
30
31
32
33
34
35
36
37
38
39
40
41
42
43
44
45
46
47
48
49
50
51
52
53
54
55
56
57
58
59
60
61
62
63
64
65
66
67
68
69
70
71
72
73
74
75
76
77
78
79
80
81
82
83
84
85
86
87
88
89
90
91
92
93
94
95
96
97
98
99
100
101
102
103
104
105
106
107
108
109
110
111
112
113
114
115 <!-- About End -->
116
117
118 <!-- Service Start -->
119 <div class="container-xxl py-5">
120   <div class="container">
121     <div class="text-center mx-auto mb-5 wow fadeInUp" data-wow-delay="0.1s" style="max-width: 600px">
122       <p class="d-inline-block border rounded-pill py-1 px-4"></p>
123       <h1>Deskripsi Menu</h1>
124     </div>
125     <div class="row g-4">
126       <div class="col-lg-4 col-md-6 wow fadeInUp" data-wow-delay="0.1s">
127         <div class="service-item bg-light rounded h-100 p-5">
128           <div class="d-inline-flex align-items-center justify-content-center bg-white rounded"&>
129             <i class="fa fa-heartbeat text-primary fs-4"></i>
130           </div>
131           <h4 class="mb-3">Creamy Cheese Berries</h4>
132           <p class="mb-4">Nikmati perpaduan unik antara kenyalnya mochi dengan kelembutan crea
133           <a class="btn" href=""><i class="fa fa-plus text-primary me-3"></i>Read More</a>
134         </div>
135       </div>
136       <div class="col-lg-4 col-md-6 wow fadeInUp" data-wow-delay="0.3s">
137         <div class="service-item bg-light rounded h-100 p-5">
138           <div class="d-inline-flex align-items-center justify-content-center bg-white rounded"&>
139             <i class="fa fa-x-ray text-primary fs-4"></i>
140           </div>
141           <h4 class="mb-3">Mochi Tiramisu Strawberry</h4>
142           <p class="mb-4">Cicipi kelembutan tiramisu dalam bentuk mochi! Kombinasi krim mascar
143           <a class="btn" href=""><i class="fa fa-plus text-primary me-3"></i>Read More</a>
144         </div>
145       </div>
146     </div>
147   </div>
148 </div>
149 <!-- Service End -->
150
```

Commit 3

Menambahkan service start pada index untuk deskripsi menu, di file About dan di dalamnya menambahkan about start dimana memasukkan tentang UMKM tersebut serta memanggil foto di folder img, dan saya meremove code yang salah sebelumnya

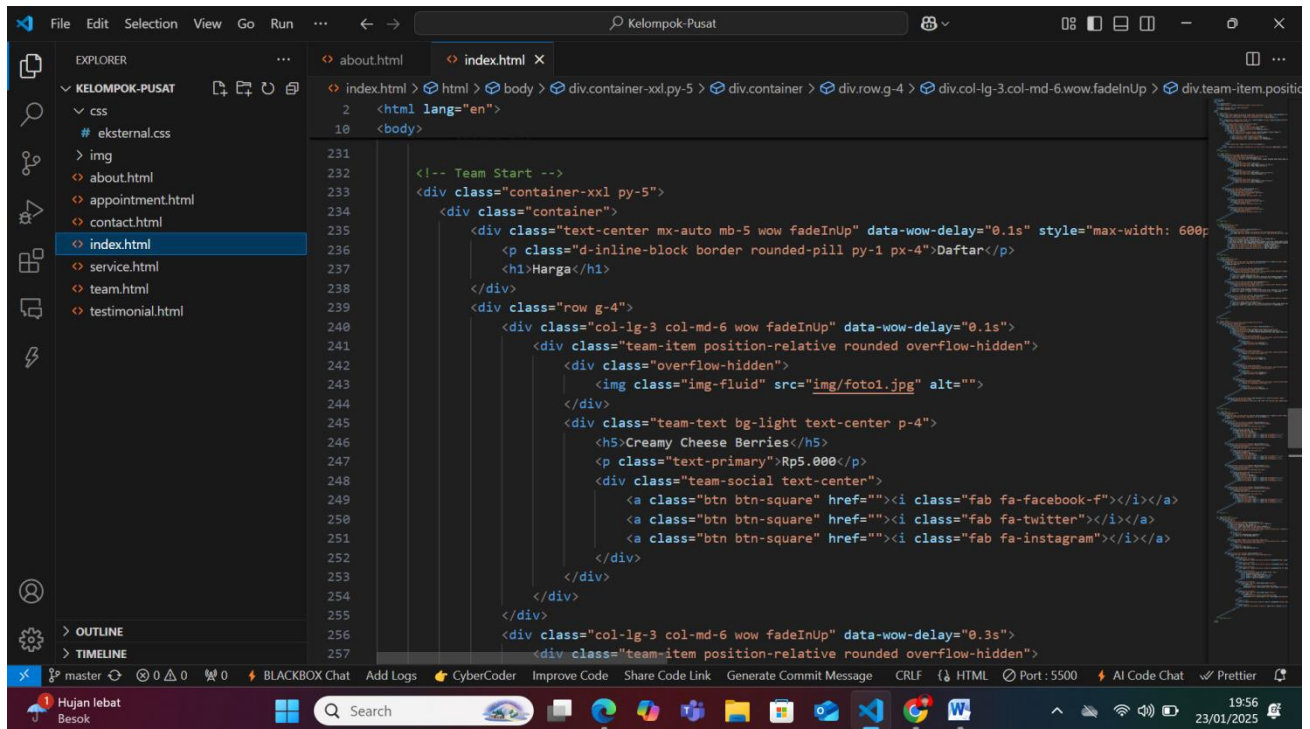


The screenshot shows the VS Code editor with the file explorer on the left displaying a project named 'KELOMPOK-PUSAT'. The 'index.html' file is open in the editor, showing HTML code for a 'Feature Start' section. The code includes a container with a fluid background, a row of columns, and a feature text block with a delay. The code is as follows:

```
164
165
166 <!-- Feature Start -->
167 <div class="container-fluid bg-primary overflow-hidden my-5 px-lg-0">
168   <div class="container feature px-lg-0">
169     <div class="row g-0 mx-lg-0">
170       <div class="col-lg-6 feature-text py-5 wow fadeIn" data-wow-delay="0.1s">
171         <div class="p-lg-5 ps-lg-0">
172           <p class="d-inline-block border rounded-pill text-light py-1 px-4"></p>
173           <h1 class="text-white mb-4">Ciptakan Moment Manis Bersama Mochi Daifuku</h1>
174           <p class="text-white mb-4 pb-2">Mochi Daifuku menyajikan Mochi yang sangat Lezat, C
175         <div class="row g-4">
176           <div class="col-6">
177             <div class="d-flex align-items-center">
178               <div class="d-flex flex-shrink-0 align-items-center justify-content-center">
179                 <i class="fa fa-user-md text-primary"></i>
180               </div>
181               <div class="ms-4">
182                 <p class="text-white mb-2">Kualitas</p>
183                 <h5 class="text-white mb-0">Terjamin</h5>
184               </div>
185             </div>
186           </div>
187           <div class="col-6">
188             <div class="d-flex align-items-center">
189               <div class="d-flex flex-shrink-0 align-items-center justify-content-center">
190                 <i class="fa fa-check text-primary"></i>
191               </div>
192             </div>
193           </div>
194         </div>
195       </div>
196     </div>
197   </div>
198 </div>
```

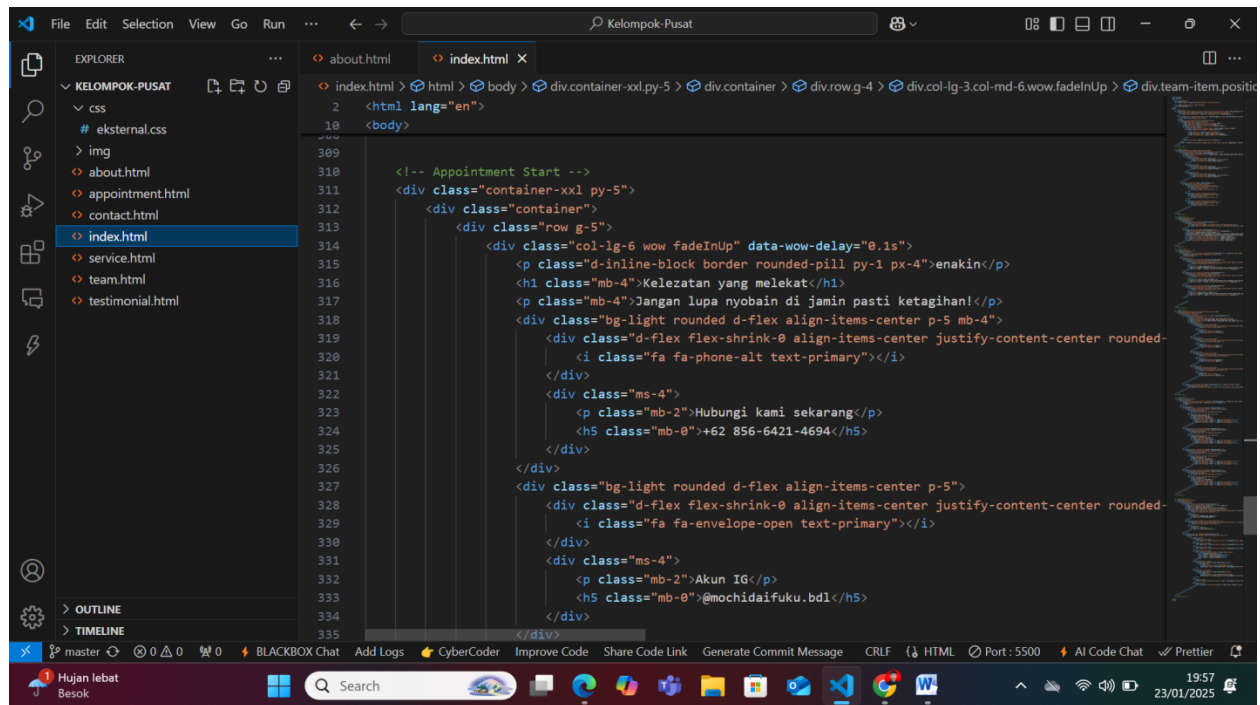
Commit 4

Menambahkan feature start, untuk menambahkan kalimat promosi product agar web terlihat indah



The screenshot shows the VS Code editor with the file explorer on the left displaying a project named 'KELOMPOK-PUSAT'. The 'index.html' file is open in the editor, showing HTML code for a 'Team Start' section. The code includes a container with a fluid background, a row of columns, and a team text block with a delay. The code is as follows:

```
231
232
233 <!-- Team Start -->
234 <div class="container-xxl py-5">
235   <div class="container">
236     <div class="text-center mx-auto mb-5 wow fadeInUp" data-wow-delay="0.1s" style="max-width: 600px;">
237       <p class="d-inline-block border rounded-pill py-1 px-4">Daftar</p>
238       <h1>Harga</h1>
239     </div>
240     <div class="row g-4">
241       <div class="col-lg-3 col-md-6 wow fadeInUp" data-wow-delay="0.1s">
242         <div class="team-item position-relative rounded overflow-hidden">
243           <div class="overflow-hidden">
244             
245           </div>
246           <div class="team-text bg-light text-center p-4">
247             <h5>Creamy Cheese Berries</h5>
248             <p class="text-primary">Rp5.000</p>
249             <div class="team-social text-center">
250               <a class="btn btn-square" href=""><i class="fab fa-facebook-f"></i></a>
251               <a class="btn btn-square" href=""><i class="fab fa-twitter"></i></a>
252               <a class="btn btn-square" href=""><i class="fab fa-instagram"></i></a>
253             </div>
254           </div>
255         </div>
256       </div>
257       <div class="col-lg-3 col-md-6 wow fadeInUp" data-wow-delay="0.3s">
258         <div class="team-item position-relative rounded overflow-hidden">
```

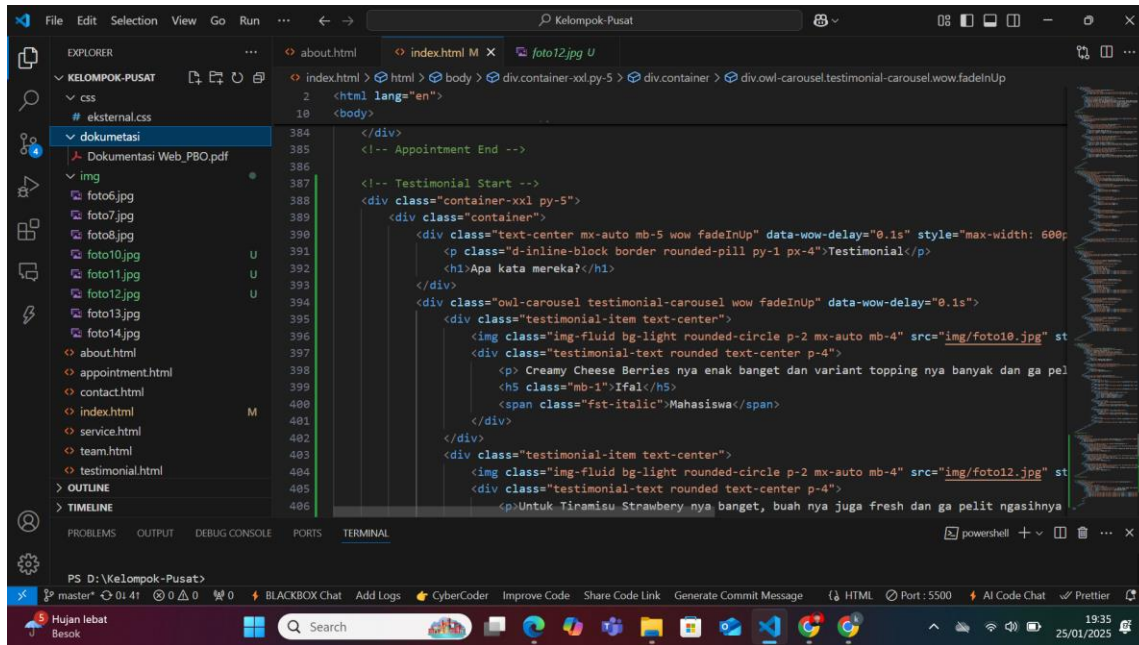


```
2 <html lang="en">
10 <body>
309
310 <!-- Appointment Start -->
311 <div class="container-xxl py-5">
312 <div class="container">
313 <div class="row g-5">
314 <div class="col-lg-6 wow fadeInUp" data-wow-delay="0.1s">
315 <p class="d-inline-block border rounded-pill py-1 px-4">enakin</p>
316 <h1 class="mb-4">Kelezatan yang melekat</h1>
317 <p class="mb-4">Jangan lupa nyobain di jamin pasti ketagihan!</p>
318 <div class="d-flex flex-shrink-0 align-items-center justify-content-center rounded-
319 <i class="fa fa-phone-alt text-primary"></i>
320 </div>
321 <div class="ms-4">
322 <p class="mb-2">Hubungi kami sekarang</p>
323 <h5 class="mb-0">+62 856-6421-4694</h5>
324 </div>
325 </div>
326 <div class="bg-light rounded d-flex align-items-center p-5">
327 <div class="d-flex flex-shrink-0 align-items-center justify-content-center rounded-
328 <i class="fa fa-envelope-open text-primary"></i>
329 </div>
330 <div class="ms-4">
331 <p class="mb-2">Akun IG</p>
332 <h5 class="mb-0">@mochidaifuku.bd1</h5>
333 </div>
334 </div>
335 </div>
```

Commit 5

Menambahkan Team Start yaitu daftar harga dan menu pada product mochi,

Dan juga menambahkan appoint ment, disini menambahkan kolom inputan nama, alamat, no hp, email, pilih menu,catatan tambahan dan porsi, untuk customer memesan product dan menghubungi pihak umkm



Commit 6

Pada commit 6 menambahkan testimonial customer pada mochi, dimana menambahkan 3 testimonial, dan menambahkan foto