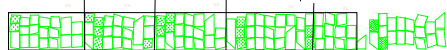
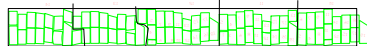
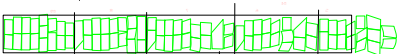
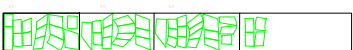
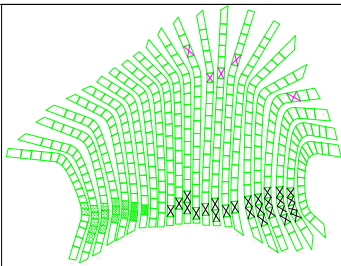


legs



skin - wood grain <----->  
make sure wood grain is perpendicular bending direction



skin numbering layout (x's signify window locations)  
windows cut out of 1mm acrylic

**SKIN**  
1mm wood veneer (27cm x 2440cm)

**FAB LAB HOUSE**

SCALE: 1:9