

Customer Name	Sales
Aaron Day	710.16
Aaron Dillon	18.34
Aaron Riggs	3,598.26
Aaron Shaffer	894.64
Adam G Sawyer	1,638.50
Adam Saunders Gray	48.30
Albert Frost	485.01
Albert Maxwell	396.19
Albert Tyson	1,338.60
Alex Harrell	267.89
Alex Nicholson	191.68
Alex Watkins	205.76
Alexander O'Brien	5,584.70
Alexandra Wise	116.80
Alfred Barber	33.65
Alfred Harmon	10.72
Total	1,924,337.88

Product	Quantity	Sales
Product A	7	70000
Product B	13	130000
Product C	4	40000
Total	24	240000

Customer Name	Price_row_context	Total Quantity
Aaron Day	41.77	17
Aaron Dillon	9.17	4
Aaron Riggs	314.08	25
Aaron Shaffer	99.40	9
Adam G Sawyer	149.24	30
Adam Saunders Gray	5.37	9
Albert Frost	161.67	3
Albert Maxwell	99.05	4
Albert Tyson	79.43	30
Alex Harrell	11.23	52
Alex Nicholson	22.90	15
Alex Watkins	188.76	10
Alexander O'Brien	116.05	175
Alexandra Wise	6.15	19
Alfred Barber	6.73	5
Alfred Harmon	10.72	1
Total	207,110.66	25268

- Product Name
- ☐

"While you Were Out" Message Book, One Form per Page
- ☐

#10- 4 1/8" x 9 1/2" Recycled Envelopes
- ☐

#10- 4 1/8" x 9 1/2" Security-Tint Envelopes
- ☐

#10 White Business Envelopes,4 1/8 x 9 1/2
- ☐

#10-4 1/8" x 9 1/2" Premium Diagonal Seam Envelopes
- ☐

Staples Highlighting Markers
- ☐

Staples Packaging Labels
- ☐

Staples vLetter Openers, 2/Pack
- ☐

1.7 Cubic Foot Compact "Cube" Office Refrigerators
- ☐

1/4 Fold Party Design Invitations & White Envelopes, 24 8-1...
- ☐

12 Colored Short Pencils
- ☐

12-1/2 Diameter Round Wall Clock

1,924,337....
YTD

355,368.80
MTD

1,051,772...
QTD

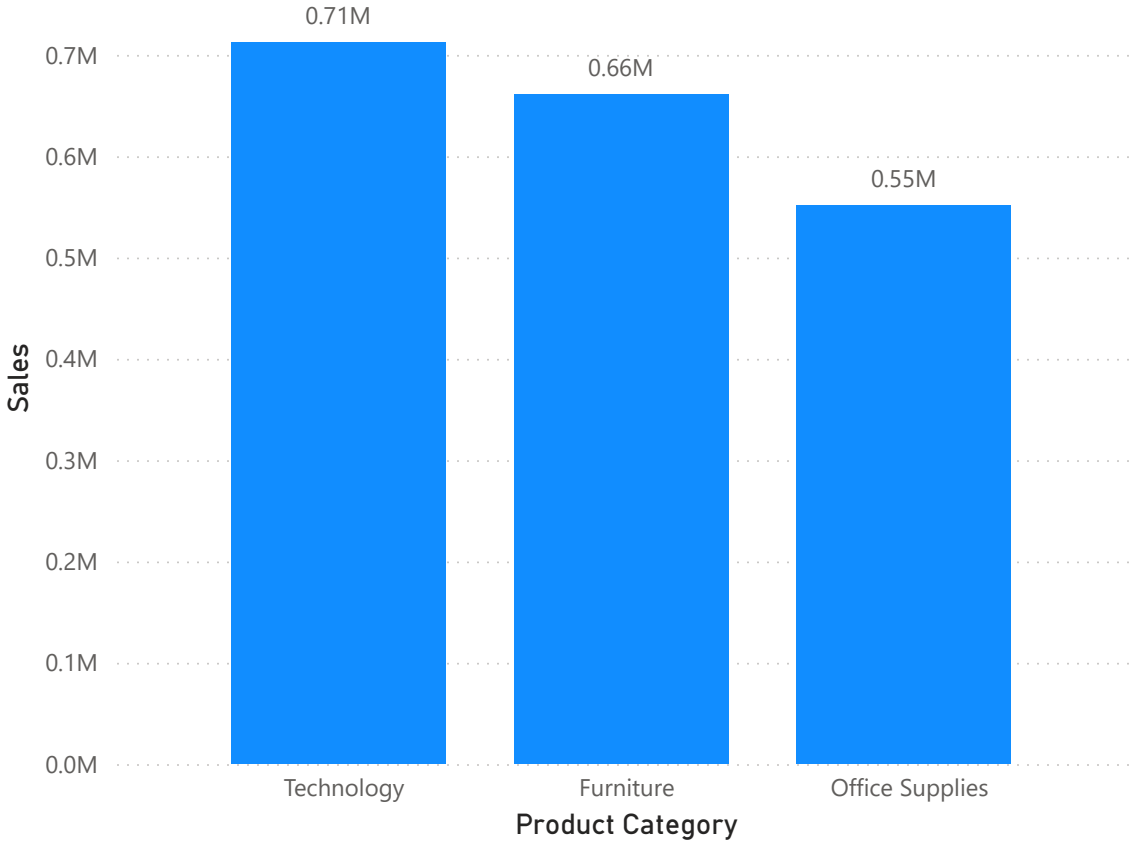
306,572.07
Previous Month

1,924,337....
Variable DAX

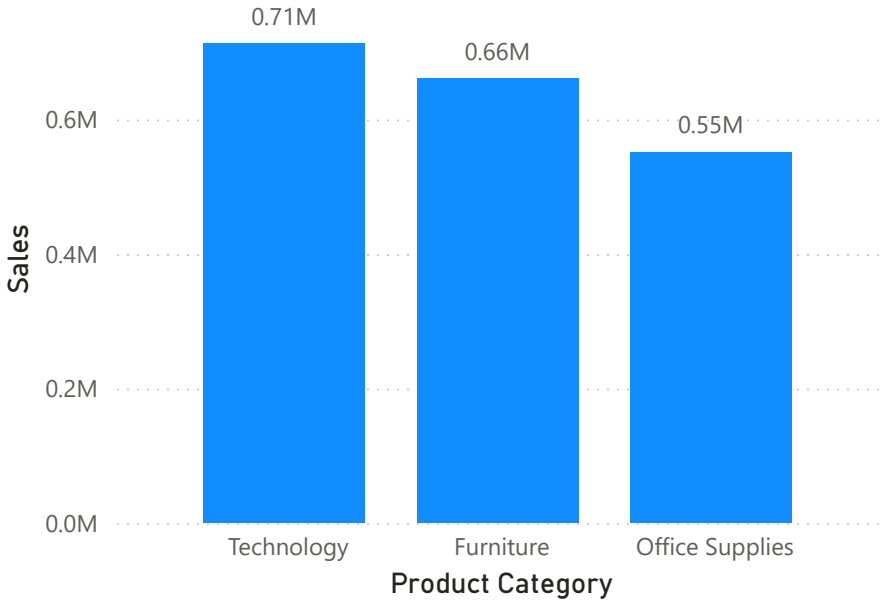
35640000
Sales

Product Category	Product Sub-Category	Sales	Ranking
Office Supplies	Rubber Bands	1,789.43	17
Office Supplies	Labels	4,914.82	16
Office Supplies	Scissors, Rulers and Trimmers	6,752.18	15
Office Supplies	Envelopes	10,479.77	14
Office Supplies	Pens & Art Supplies	26,071.61	13
Office Supplies	Paper	55,813.92	12
Office Supplies	Appliances	82,201.15	11
Technology	Computer Peripherals	96,261.30	10
Furniture	Office Furnishings	98,070.91	9
Technology	Copiers and Fax	99,069.48	8
Furniture	Bookcases	107,796.09	7
Total		1,924,337.88	1

Product Category by Sales



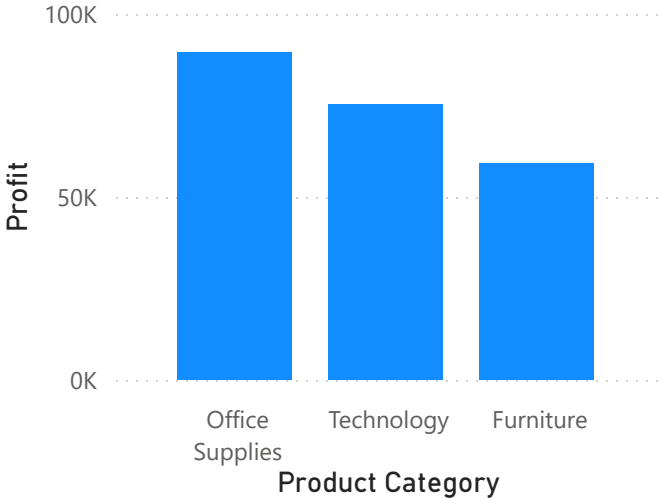
Sales by Product Category



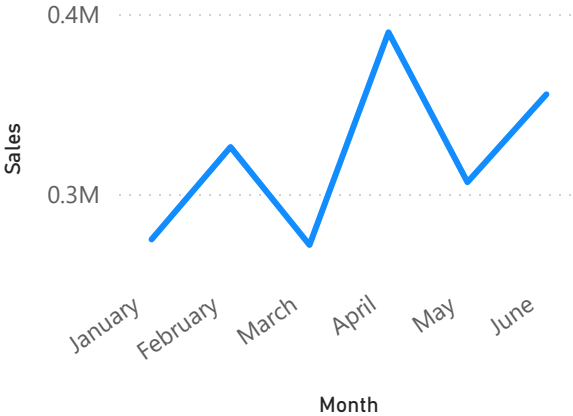
Customer Name	Product Category	Product Sub-Category	Sales
Adam G Sawyer	Office Supplies	Appliances	292.18
Amanda Conner	Office Supplies	Appliances	15.49
Amy Hamrick Melvin	Office Supplies	Appliances	1,051.52
Andrew Gonzalez	Office Supplies	Appliances	7,656.94
Anita Kang	Office Supplies	Appliances	2,382.72
Annie Livingston	Office Supplies	Appliances	2,426.36
Annie Odom	Office Supplies	Appliances	652.84
Anthony Stanley	Office Supplies	Appliances	68.45
Betsy Gibson	Office Supplies	Appliances	182.61
Beverly Roberts	Office Supplies	Appliances	904.31
Billie Stern	Office Supplies	Appliances	765.04
Bobby Clements	Office Supplies	Appliances	40.30
Brandon Beach	Office Supplies	Appliances	35.35
Carolyn Hoffman	Office Supplies	Appliances	641.11
Total			1,924,337.88

Customer Name	Furniture	Office Supplies	Technology	Total
Aaron Day		710.16		710.16
Aaron Dillon		18.34		18.34
Aaron Riggs	3,112.13	5.76	480.37	3,598.26
Aaron Shaffer		894.64		894.64
Adam G Sawyer		292.18	1,346.32	1,638.50
Adam Saunders Gray		48.30		48.30
Albert Frost		485.01		485.01
Albert Maxwell	396.19			396.19
Albert Tyson		38.06	1,300.54	1,338.60
Alex Harrell		267.89		267.89
Alex Nicholson		191.68		191.68
Alex Watkins	186.64	19.12		205.76
Total	660,704.31	551,368.62	712,264.95	1,924,337.88

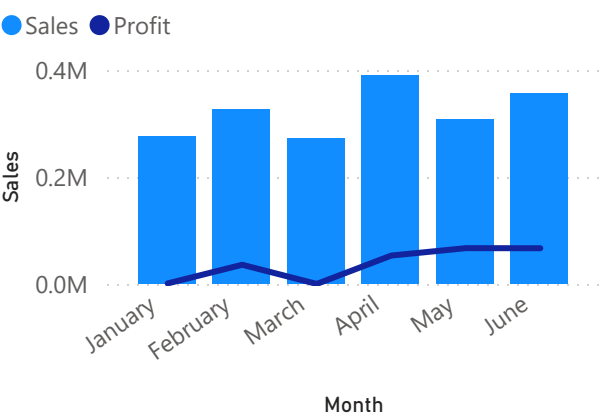
Profit by Product Category



Sales by Month



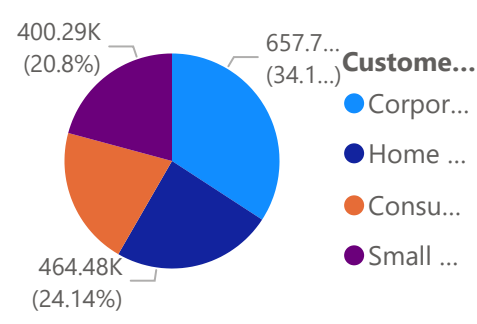
Sales and Profit by Month



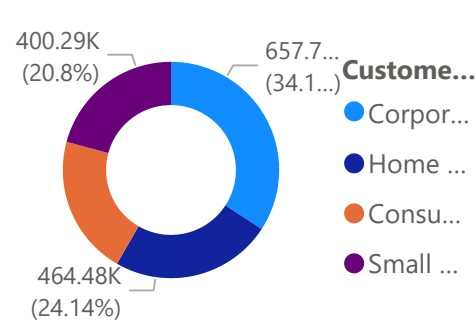
1.92M

Sales


Sales by Customer Segment



Sales by Customer Segment



Sales by Customer Segment



Sales by Customer Segment



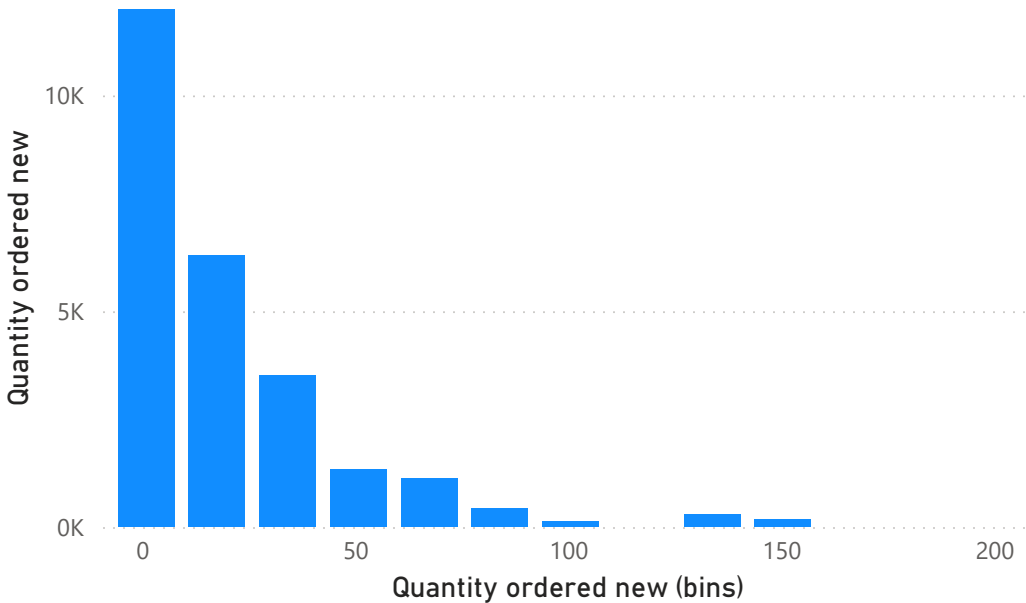
City

- ☐ Aberdeen
- ☐ Abilene
- ☐ Addison
- ☐ Adrian
- ☐ Agawam
- ☐ Alamoqordo

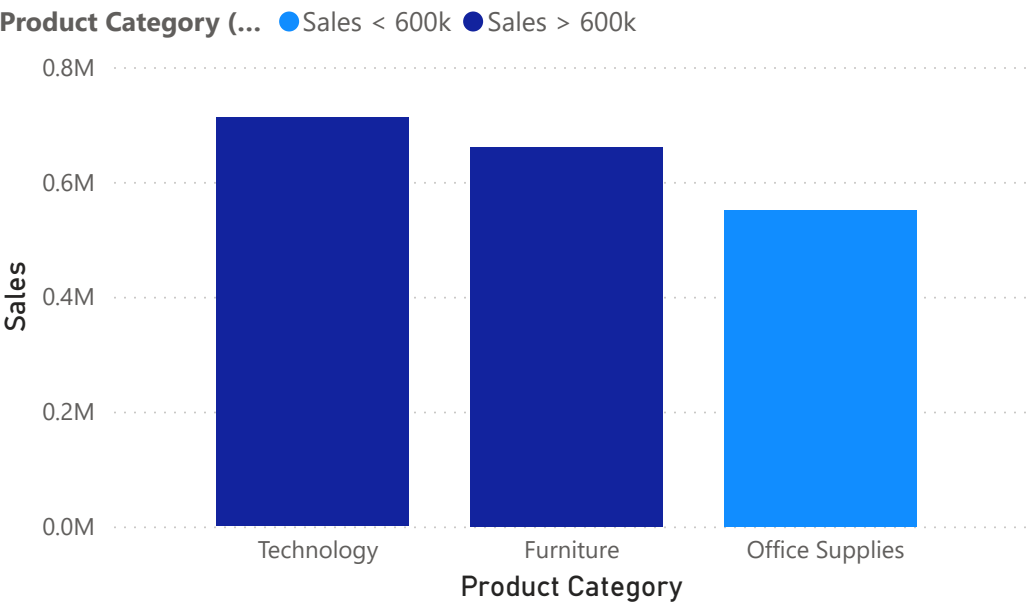
▼



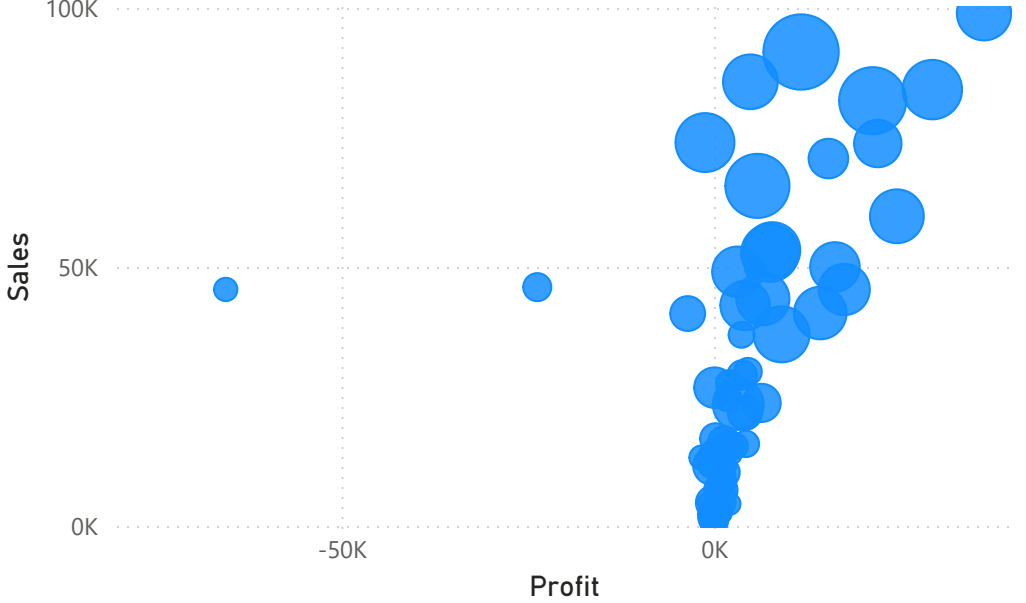
Quantity ordered new by Quantity ordered new (bins)



Sales by Product Category and Product Category (groups)



Profit, Sales and Quantity ordered new by Quantity ordered new

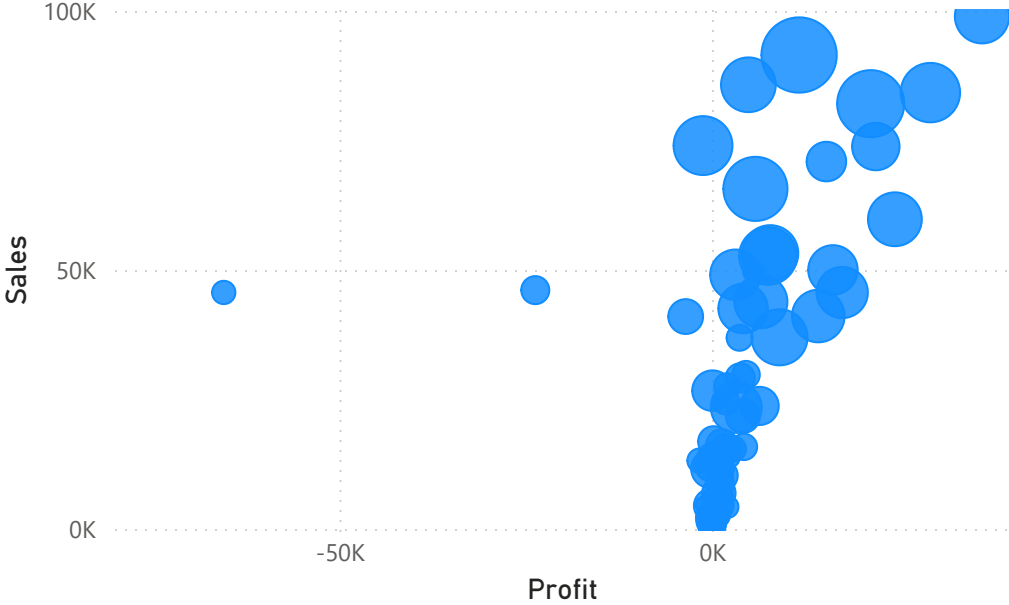


Quantity ordered new and Sales by Product Sub-Category and Product Sub-Category (clusters)



Month

Profit, Sales and Quantity ordered new by Quantity ordered new



Sales by Customer Segment

