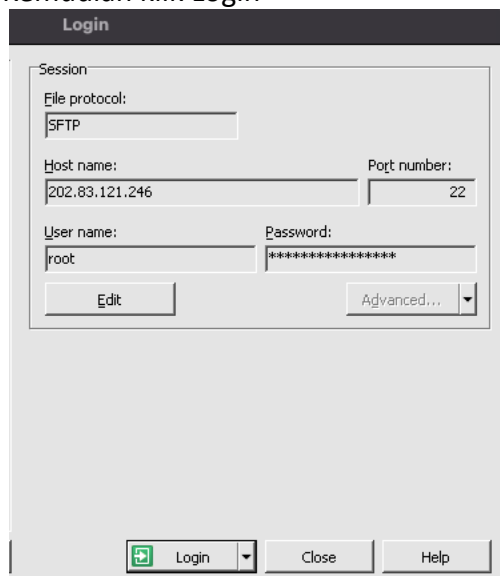
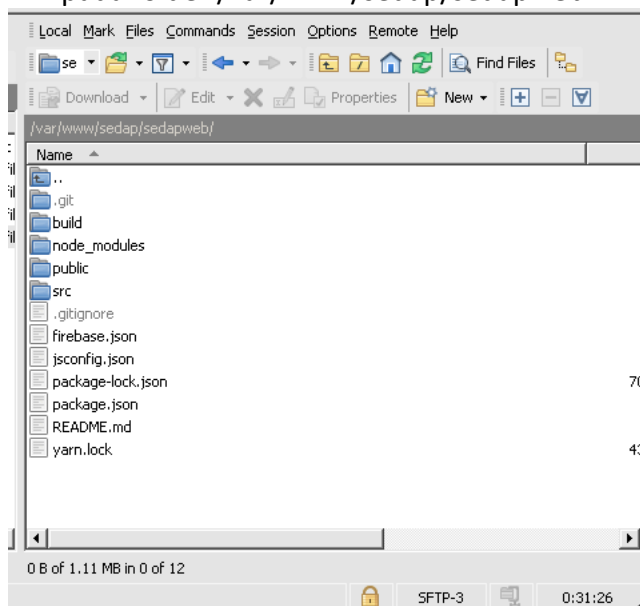


Cara Update sedap di ubuntu

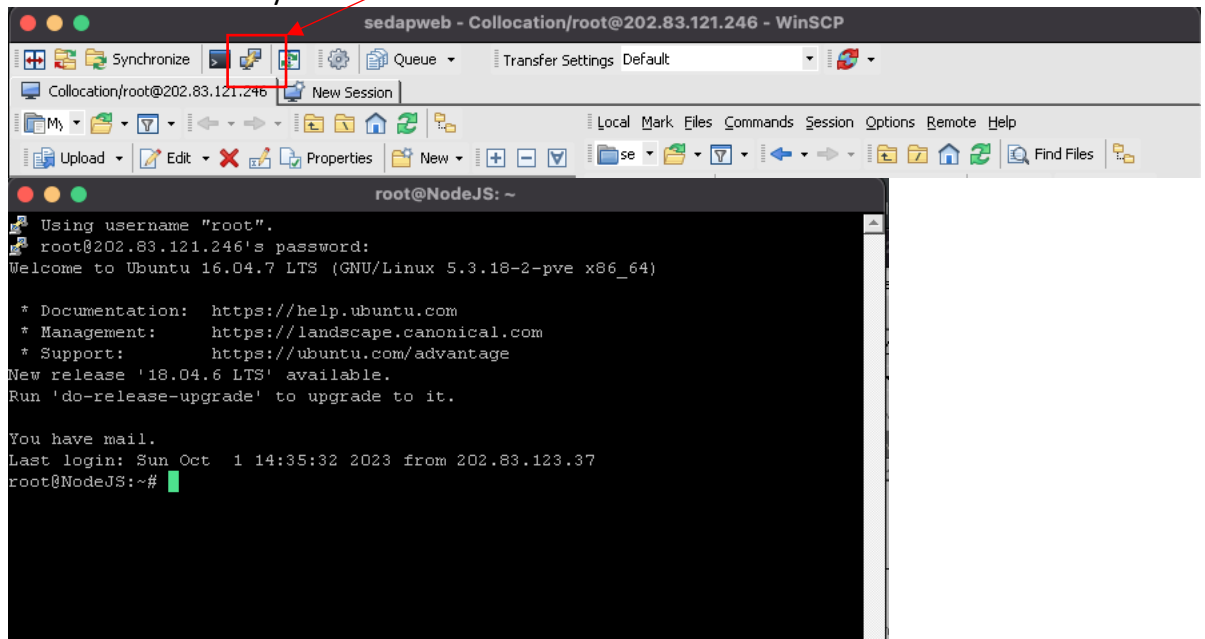
1. Masuk/Connect VPN Collocation
2. Download WINSCP
<https://winscp.net/eng/index.php>
3. Download Putty
<https://www.putty.org/>
4. Open WINSCP Masukkan IP Address
 - IP Address : 202.83.121.246
 - UserName : root
 - Pass : admin321#
5. Kemudian klik Login



6. Klik pada folder /var/www/sedap/sedapweb



7. Kemudian Buke Putty



Masukkan Password : admin321#

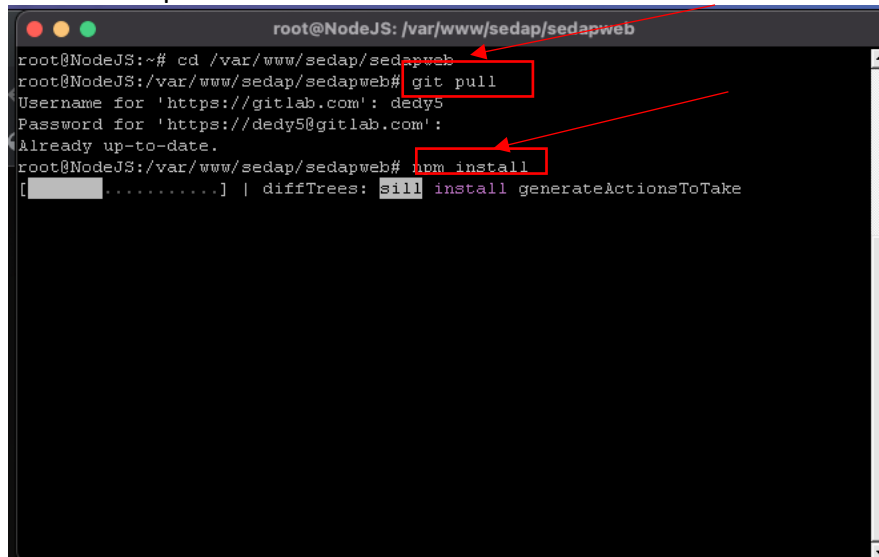
8. Kemudian pada putty klik directory cd /var/www/sedap/sedapweb

9. Kemudian git pull

10. Masukan username dan Password gitlab

11. Kemudian npm install

12. Kemudian npm run build



```
root@NodeJS: /var/www/sedap/sedapweb
Already up-to-date.
root@NodeJS:/var/www/sedap/sedapweb# npm install
npm WARN @react-native-async-storage/async-storage@1.19.1 requires a peer of react-native@^0.0.0-0 || 0.60 - 0.72 || 1000.0.0 but none is installed. You must install peer dependencies yourself.
npm WARN optional SKIPPING OPTIONAL DEPENDENCY: fsevents@2.3.3 (node_modules/fsevents):
npm WARN notsup SKIPPING OPTIONAL DEPENDENCY: Unsupported platform for fsevents@2.3.3: wanted {"os":"darwin","arch":"any"} (current: {"os":"linux","arch":"x64"})

audited 1951 packages in 46.321s

261 packages are looking for funding
  run `npm fund` for details

found 2 vulnerabilities (1 moderate, 1 high)
  run `npm audit fix` to fix them, or `npm audit` for details
root@NodeJS:/var/www/sedap/sedapweb# npm run build
> octavia-combine@2.2.0 build /var/www/sedap/sedapweb
> react-scripts build
```

13. Selesai