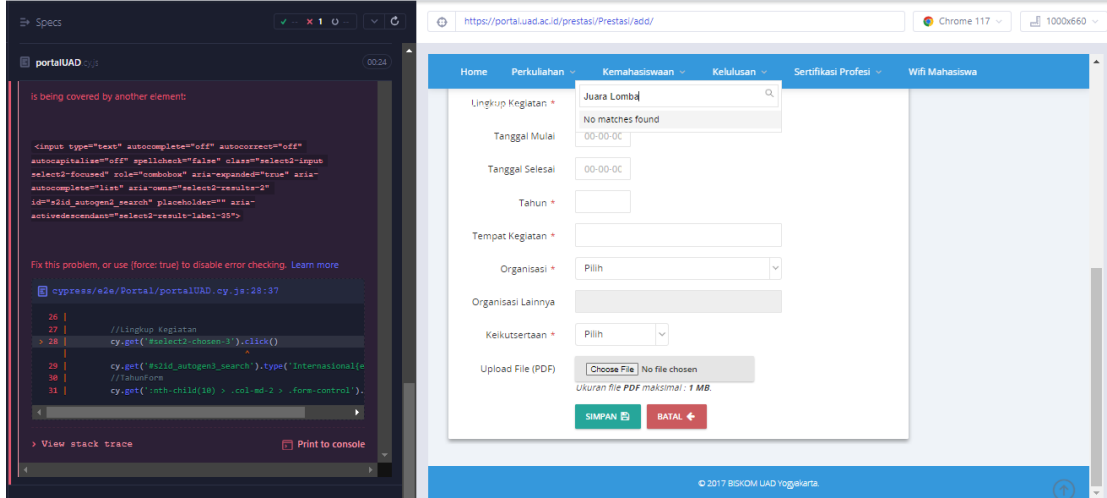
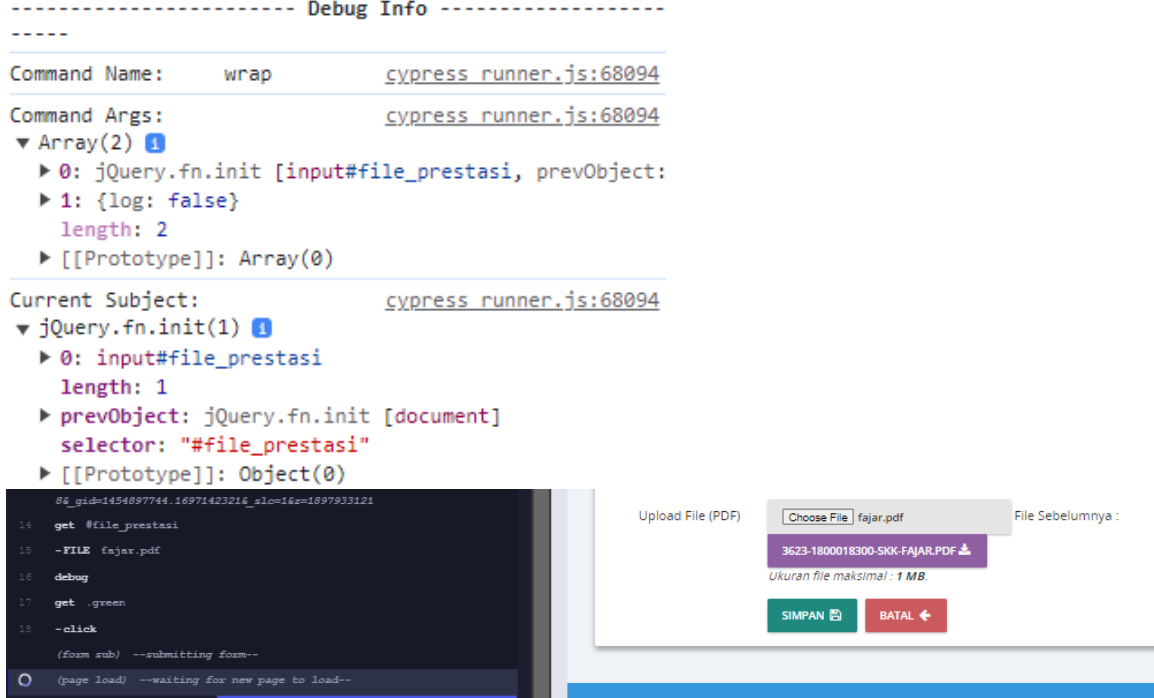
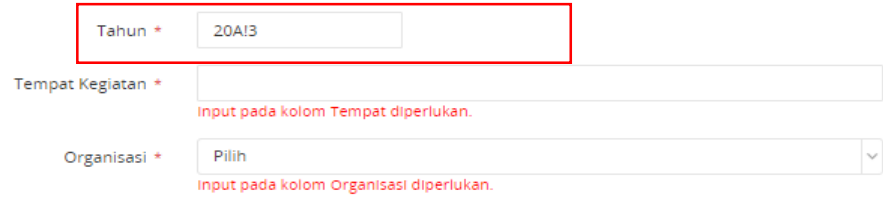
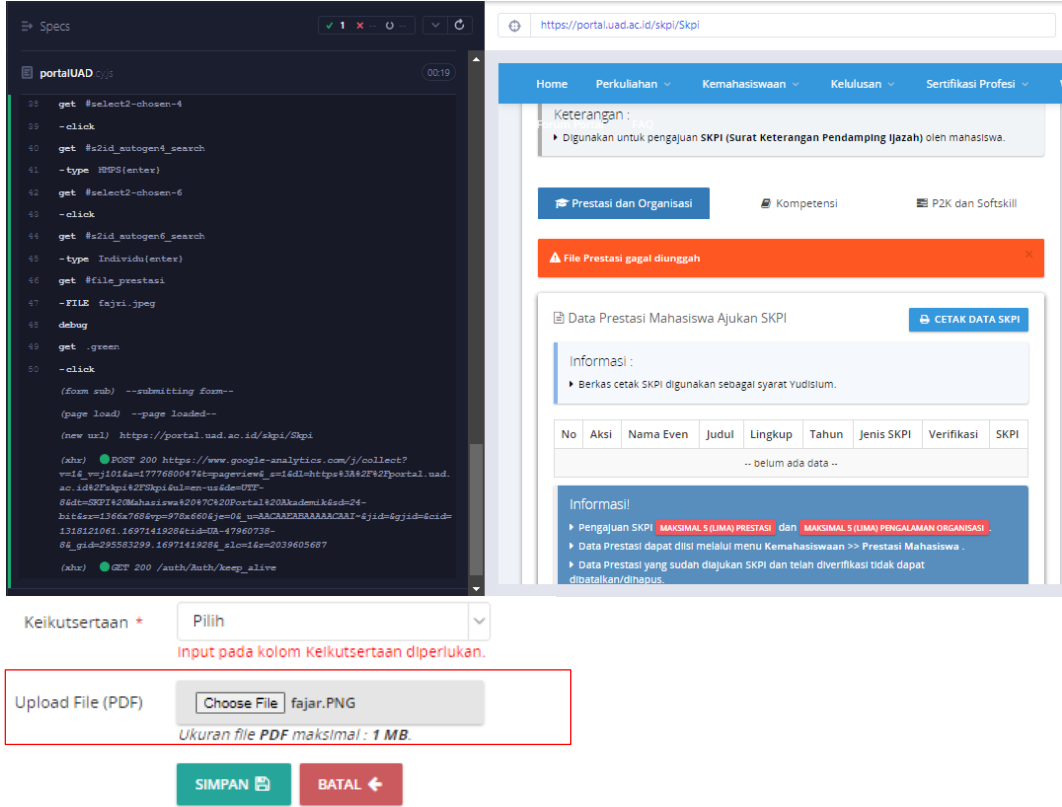


BUG REPORTS

1	Name	User Can't Find/Choose Valid Option In "Peran Kegiatan" Page
	Description	I want to choose/type valid option in "Peran Kegiatan" page by writing "Juara Lomba". But, the page shows full empty option. It has effect on prestasi Mahasiswa that totally can't be saved.
	Device	Using Chrome Version 117.0.5938.134 in Windows 64-bit, Asus VivoBook S14
	Priority/Severity	High/Critical
	Step to Reproduce	1. Open https://portal.uad.ac.id/ and Login 2. Click "Kemahasiswaan" then click "Prestasi Mahasiswa" 3. Click "Tambah" button and go to "Peran Kegiatan"
	Evidence	<p>----- Debug Info ----- -----</p> <p>Command Name: type cypress_runner.js:68094</p> <p>Command Args: cypress_runner.js:68094</p> <p>▼ Array(1) 1</p> <p> 0: "Juara Lomba{enter}" length: 1</p> <p> ▶ [[Prototype]]: Array(0)</p> <p>Current Subject: cypress_runner.js:68094</p> <p>▼ jQuery.fn.init(1) 1</p> <p> ▶ 0: input#s2id_autogen2_search.select2-input length: 1</p> <p> ▶ prevObject: jQuery.fn.init [document] selector: "#s2id_autogen2_search"</p> <p> ▶ [[Prototype]]: Object(0)</p> 

2	Name	No Alert Message For Invalid SKU
	Description	When I input character <4 characters, there's no error message to inform that SKU is too short. SKU literally consists of minimumly 4 characters.
	Device	Using Chrome Version 117.0.5938.134 in Windows 64-bit, Asus VivoBook S14
	Priority/Severity	Low/Minor
	Step to Reproduce	1. Open https://portal.uad.ac.id/ and Login 2. Click "Kemahasiswaan" then click "Prestasi Mahasiswa" 3. Click "Tambah" button and go to "Upload File"
	Evidence	
3	Name	No Alert/Error Message to Fill Letter/Character in Tahun Form
	Description	When I press "Pilih" in the Harga Beli column, no options appear. This is because the "Pilih" information in the Purchase Price column does not match the function of the Purchase Price feature, which is an integer type input.
	Device	Using Chrome Version 117.0.5938.134 in Windows 64-bit, Asus VivoBook S14
	Priority/Severity	Medium/Minor
	Step to Reproduce	1. Open https://portal.uad.ac.id/ and Login 2. Click "Kemahasiswaan" then click "Prestasi Mahasiswa" 3. Click "Tambah" button and fill in "Tahun" Page
	Evidence	

4	Name	No Error Message for Invalid file format uploaded
	Description	The file uploaded in Data Prestasi should be with .PDF extension as the validation below. But, file titled fajar.PNG was able to be uploaded and no error message. This will affect to unsuccessful saving data Prestasi.
	Device	Using Chrome Version 117.0.5938.134 in Windows 64-bit, Asus VivoBook S14
	Priority/Severity	Medium/Major
	Step to Reproduce	<ol style="list-style-type: none"> 1. Open https://portal.uad.ac.id/ and Login 2. Click “Kemahasiswaan” then click “Prestasi Mahasiswa” 3. Click “Tambah” button and go to “Upload File”
	Evidence	 <p>The evidence consists of two screenshots. The left screenshot shows a terminal window with a series of commands and responses, including a successful GET request to the login page. The right screenshot shows the 'Data Prestasi Mahasiswa Ajukan SKPI' page in a web browser. The page has a blue header with navigation links: Home, Perkuliahan, Kemahasiswaan, Kelulusan, and Sertifikasi Profesi. Below the header, there's a section for 'Data Prestasi Mahasiswa Ajukan SKPI' with a 'CETAK DATA SKPI' button. The main content area shows a form for uploading a file, with a 'Choose File' button and the text 'fajar.PNG'. Below the file upload section, there are two buttons: 'SIMPAN' (Save) and 'BATAL' (Cancel). The page also displays a message: 'File Prestasi gagal diunggah' (Prestasi file failed to upload).</p>