

Order info:

ALYKO Enterprises LLC  
e: [tasneem@alyko.com](mailto:tasneem@alyko.com)  
tel: 248-813-9000

## Lab Coats - Medline, Cherokee, Landau, Wink

See below for size charts



### MEDLINE LADIES' STAFF LENGTH LAB COAT MDT11

Easy care, wrinkle resistant performance poplin blend  
80% polyester/20% cotton  
Button front with pencil divided left chest pocket and two lower pockets  
Side vent openings  
One-piece, loose back belt  
Princess seamed back

Length: 36"

Even sizes: 2 – 36 (Dress size)

Add official embroidered Wayne Health logo on the right chest

Optional - add up to 3 lines of Personalization on the right chest  
Maximum 25 characters per line.

Optional - add Co-Brand logo on the left chest



### WINK WOMEN'S LONG LAB COAT WW4172

Locker loop  
Left chest pocket with pen slot  
Top-loading front pockets  
Interior tablet pocket  
Side seam opening for easy access to pants pockets  
Back yoke  
4-button placket opening  
Center back vent  
Wink® heat transfer logo at left pocket  
Modern fit  
Fabric: 65/35 poly/cotton poplin



Length: 38"

Sizes: XXS - 5XL

Add official embroidered Wayne Health logo on the right chest

Optional - add up to 3 lines of Personalization on the right chest  
Maximum 25 characters per line.

Optional - add Co-Brand logo on the left chest

	<p><b>MEDLINE</b>  <b>MEN'S/UNISEX STAFF LENGTH LAB COAT</b>  <b>MDT12</b></p> <p>Easy care, wrinkle resistant performance poplin blend  80% polyester/20% cotton  Five-button front, left chest pocket and two lower pockets  Side vent openings</p> <p>Length: 39"</p> <p>Even sizes: 32 - 60</p>	<p>Add official embroidered <u>Wayne Health logo</u> on the right chest</p> <p>Optional - add up to 3 lines of <u>Personalization</u> on the right chest  Maximum 25 characters per line.</p> <p>Optional - add <u>Co-Brand logo</u> on the left chest</p>
	<p><b>WINK</b>  <b>MEN'S LONG LAB COAT</b>  <b>WW5172</b></p> <p>Locker loop  Left chest pocket with pen slot  Top-loading front pockets  Interior tablet pocket  Side seam opening for easy access to pants pockets  Back yoke with pleats  4-button placket opening  Center back vent  Wink® heat transfer logo at left pocket  Fabric: 65/35 poly/cotton poplin</p> <p>Length: 42"</p> <p>Sizes: XS - 5XL</p>	<p>Add official embroidered <u>Wayne Health logo</u> on the right chest</p> <p>Optional - add up to 3 lines of <u>Personalization</u> on the right chest  Maximum 25 characters per line.</p> <p>Optional - add <u>Co-Brand logo</u> on the left chest</p>



**MEDLINE  
MEN'S/UNISEX FULL LENGTH LAB  
COAT  
MDT14**

Easy care, wrinkle resistant performance  
poplin blend  
80% polyester/20% cotton  
Five-button front, left chest pocket with  
pencil slot and two lower pockets  
Side vent openings  
No back belt

**Regular:** 43" length  
Even sizes: 34 - 56

**Tall:** 47" length  
2" added to sleeve  
Even sizes: 38T - 52T

Add official embroidered Wayne Health logo on the right chest

Optional - add up to 3 lines of Personalization on the right chest  
Maximum 25 characters per line.

Optional - add Co-Brand logo on the left chest



**CHEROKEE  
UNISEX LAB COAT  
CK460**

Unisex modern fit  
Notched lapels  
Four button front closure  
Back yoke seams & back side panels  
Chest pocket w/ bungee ID badge loop  
Two front tablet pockets  
Side vents

Fabric: 65 Poly/ 35 Cotton Twill with built-in stretch twill


Center back length: 38"

Sizes: XXS - 5XL

Add official embroidered Wayne Health logo on the right chest

Optional - add up to 3 lines of Personalization on the right chest  
Maximum 25 characters per line.

Optional - add Co-Brand logo on the left chest

	<p><b>LANDAU UNISEX LAB COAT 3187</b></p> <p>Traditional collar and 4-button front closure 1 breast pocket and 2 lower double pockets Two side entry pockets on seam Fabric: 65/35 Poly/Cotton</p> <p>Length: 39"</p> <p>Sizes: XXS - 5XL</p>	<p>Add official embroidered <u>Wayne Health logo</u> on the right chest</p> <p>Optional - add up to 3 lines of <u>Personalization</u> on the right chest Maximum 25 characters per line.</p> <p>Optional - add <u>Co-Brand logo</u> on the left chest</p>
---	---	---

- Disclaimer:**
- Turn garments inside out and wash according to the manufacturer's laundering instructions. We are not responsible for incorrectly laundered garments.
  - Please make sure the size is correct, and all personalization information and spellings are checked prior to placing the order.
  - Garments are not returnable.

### **Wink Lab Coat Size Chart** **Women's**

Lab coat size	XXS	XS	S	M	L	XL	2XL	3XL	4XL	5XL
<b>Size</b>	0	2-4	6-8	10-12	14-16	18-20	22-24	26-28	30-32	34-36
<b>Bust</b>	30-31	32-33	34-35	36-38	39-42	43-46	47-50	51-54	55-58	59-62

### **Wink Lab Coat Size Chart** **Men's**

Lab coat size	XS	S	M	L	XL	2XL	3XL	4XL	5XL
<b>Chest</b>	34-35	36-38	39-41	42-45	46-49	50-53	54-57	58-60	61-64

### **Cherokee Lab Coat Size Chart** **Unisex**

Sizes	XXS	XS	S	M	L	XL	2XL	3XL	4XL	5XL
<b>Chest</b>	30-32	33-35	36-38	39-41	42-45	46-49	50-53	54-57	58-61	62-65
<b>Waist</b>	23-25	26-28	29-31	32-34	35-38	39-41	42-45	46-49	50-53	54-57
<b>Hip</b>	30-32	33-35	36-38	39-41	42-45	46-49	50-53	54-57	58-61	62-65

## **Landau Lab Coat Size Chart**

### **Unisex**

Sizes	XXS	XS	S	M	L	XL	2XL	3XL	4XL	5XL
<b>Chest</b>	27-29	30-32	34-36	38-40	42-44	46-48	50-52	54-56	58-60	62-64
<b>Waist</b>	22-24	25-27	28-30	31-34	35-38	39-42	43-46	47-51	52-55	56-60
<b>Hip</b>	31-33	34-35	36-38	39-41	42-45	46-49	50-53	54-57	58-61	62-65

## **Medline Lab Coat Size Charts**

MEN'S	MDT12WHT
32	<31.5-33.5
34	33.5-35.5
36	35.5-37.5
38	37.5-39.5
40	39.5-41.5
42	41.5-43.5
44	43.5-45.5
46	45.5-47.5
48	47.5-49.5
50	49.5-51.5
52	51.5-53.5
54	53.5-55.5
56	55.5-57.5
58	57.5-59.5
60	59.5-61.5

MEN'S	MDT14WHT
34	<33.5-35.5
36	35.5-37.5
38	37.5-39.5
40	39.5-41.5
42	41.5-43.5
44	43.5-45.5
46	45.5-47.5
48	47.5-49.5
50	49.5-51.5
52	51.5-53.5
54	53.5-55.5
56	55.5-57.5

WOMEN'S	MDT11WHT
2	<30.3-32.3
4	32.3-33.3
6	33.3-34.3
8	34.3-35.3
10	35.3-36.3
12	36.3-37.8
14	37.8-39.8
16	39.8-42.5
18	42.5-44.5
20	44.5-46.5
22	46.5-48.5
24	48.5-50.5
26	50.5-52.5
28	52.5-54.5
30	54.5-56.5
32	56.5-58.5
34	58.5-60.5
36	60.5-62.5