

← → × ↗

http://http://edge-prod.lanl.gov/piret/form

Q


[Get Started](#) | [Analysis](#) | [Login](#)

### Set Project MetaData

Project Name

Description

Set Directory Path

Input Experimental Design File  

[Additional options](#)

Additional options include:  
1) # of CPUs to use  
2) Config File Upload

← → × ↗

http://http://edge-prod.lanl.gov/piret/form

Q


[Get Started](#) | [Analysis](#) | [Login](#)

### Set Analysis Parameters


Kingdom

☒ Prokarya   ☐ Eukarya   ☐ Both

Import Prokayotic Reference Fasta File



Import Prokayotic Reference GFF



[Additional options](#)

Additional options include:  
1) Strandedness (Not stranded, forward, reverse)  
2) Method ComboBox Drowdown (edgeR, DESeq2, ballgown, DEedge, balledgeR, DEGown)  
3) Upload index file  
4) Q value range slider



http://http://edge-prod.lanl.gov/piret/form

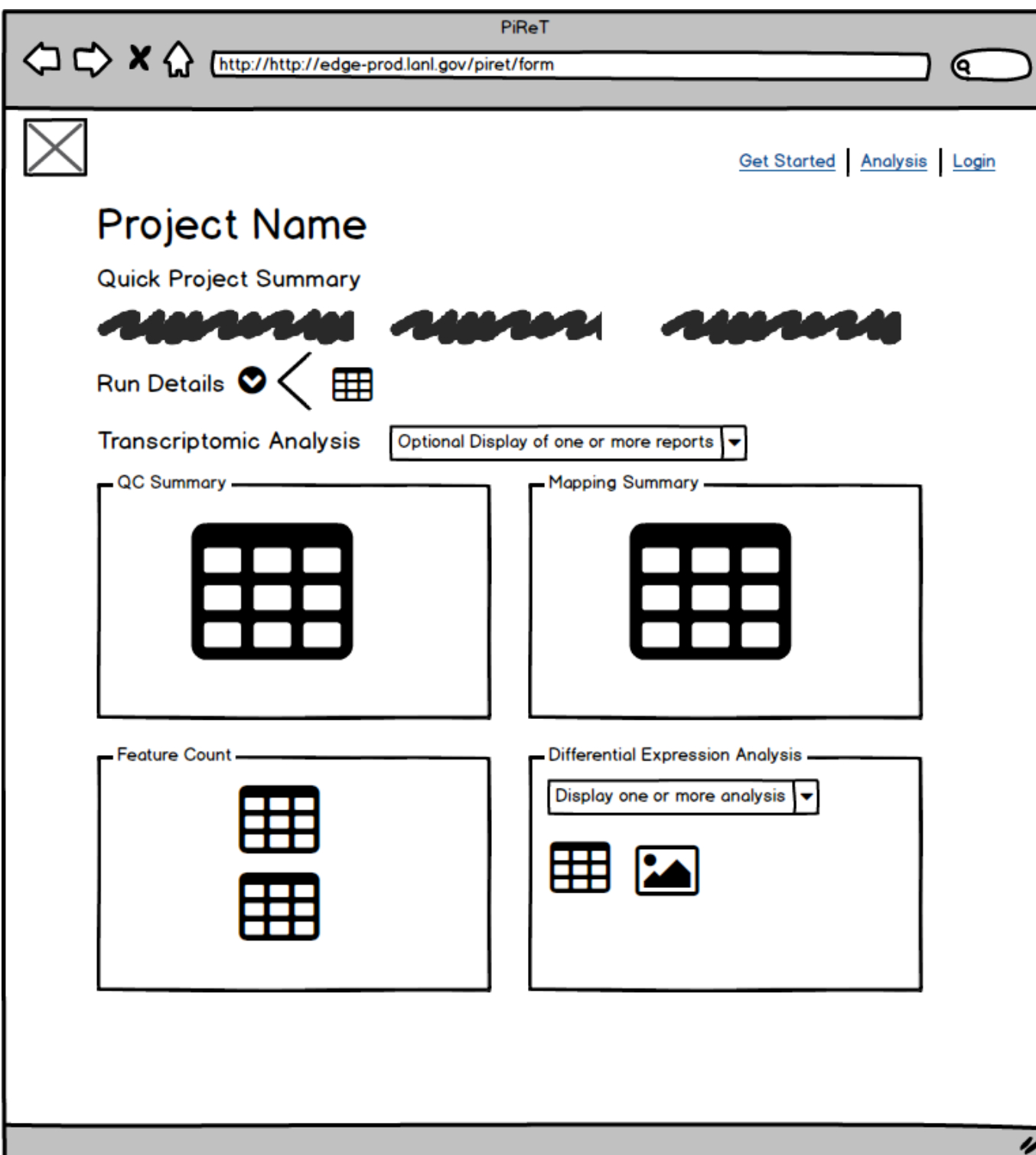


[Get Started](#) | [Analysis](#) | [Login](#)



Set up a new project

Abort Analysis



I like the idea of having a modal popup option for run details  
Could also have a slide out menu if we expect a user to frequently navigate between the general output and the transcriptomic output