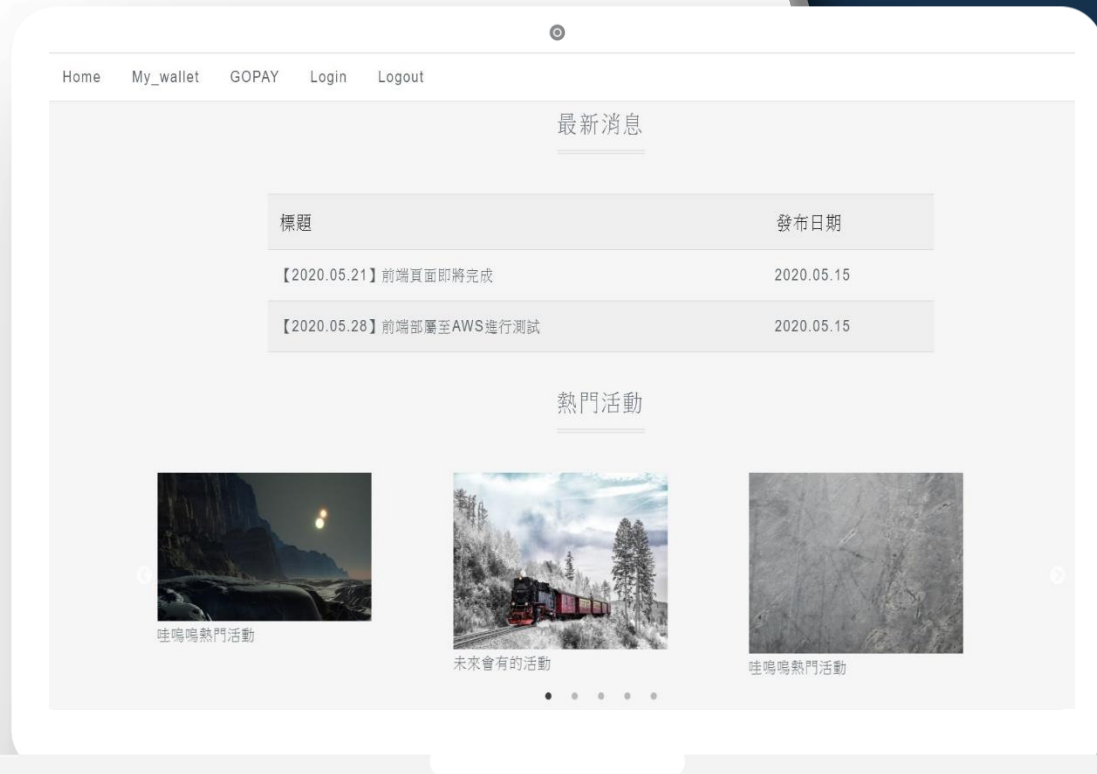


2020 PROPOSAL PLAN

# 一般商業銀行

巨資三A 楊子穎、范植荃



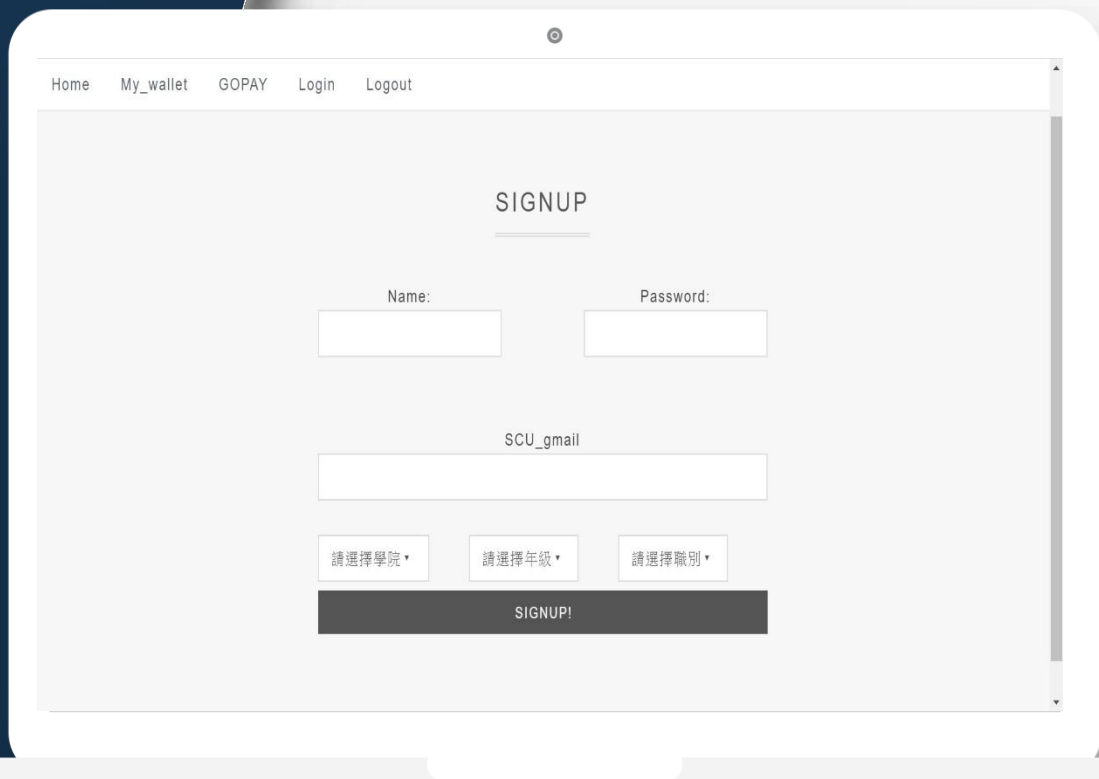
## Home(index.html)

- ✓ 選單
- ✓ 最新消息
  - 以條列式方式呈現
- ✓ 優惠、熱門活動
  - 以圖片方式呈現

## 註冊(signup.html)

- ✓ 姓名、password
- ✓ SCU\_gmail、選單

當註冊時將姓名、password  
往東吳幣伺服器送。  
同時也將姓名、password、  
SCU\_gmail、選單的內容往  
一般商業銀行的資料庫送。

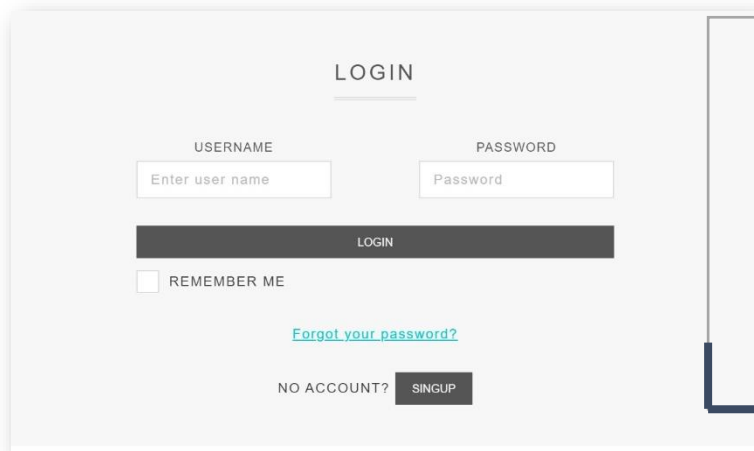


The image shows a web browser window displaying a SIGNUP form. The browser's address bar shows the URL 'signup.html'. The page has a navigation bar with links: Home, My\_wallet, GOPAY, Login, and Logout. The main content area is titled 'SIGNUP' and contains the following form elements:

- Name:** A text input field.
- Password:** A text input field.
- SCU\_gmail:** A text input field.
- Selections:** Three dropdown menus labeled '請選擇學院', '請選擇年級', and '請選擇職別'.
- Submit Button:** A dark button labeled 'SIGNUP!'.

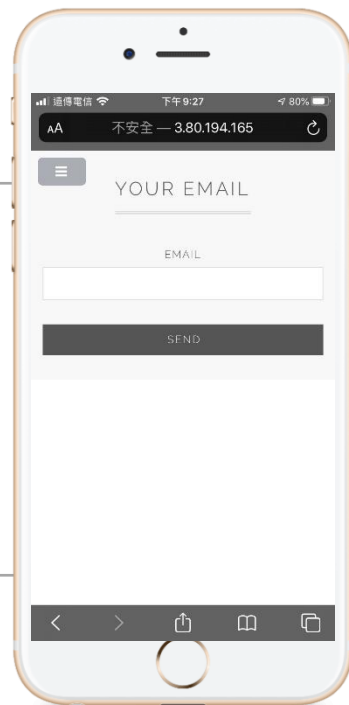
# 登入(login.html)

## ABOUT LOGIN



A web login form titled "LOGIN" with a horizontal line underneath. It contains two input fields: "USERNAME" with the placeholder "Enter user name" and "PASSWORD" with the placeholder "Password". Below these is a dark grey "LOGIN" button. Under the button is a checkbox labeled "REMEMBER ME". At the bottom left is a blue link "Forgot your password?". At the bottom right is the text "NO ACCOUNT?" followed by a dark grey "SIGNUP" button.

- ✓選單
- ✓帳號、密碼
- ✓是否要記住帳號
- ✓忘記密碼
- ✓尚未註冊



# 錢包(wallet.html)

## ABOUT WALLET

- ✓ 餘額
  - ✓ 轉帳
  - ✓ 條碼
- ✓ 交易紀錄  
- 從一般商業銀行的資料庫取出



# 轉帳(pay.html)

- 1 轉帳對象、金額、紀錄
- 2 按下GOPAY時，需再輸入密碼，防止意外
- 3 按下GO，送往東吳伺服器，同時也往一般業銀行資料庫送。



# 流程圖

