

Get Kali | Kali Linux


kali.org/get-kali/#kali-platforms

KALI

GET KALIBLOGDOCUMENTATIONCOMMUNITYCOURSESDEVELOPERSABOUT

Choose **your** Kali |

LIGHTDARK




### Installer Images

- ✓ Direct access to hardware
- ✓ Customized Kali kernel
- ✓ No overhead

Single or multiple boot Kali, giving you complete control over the hardware access (perfect for in-built Wi-Fi and GPU), enabling the best performance.

Recommended



### Virtual Machines

- ✓ Snapshots functionary
- ✓ Isolated environment
- ✓ Customized Kali kernel
- ✗ Limited direct access to hardware
- ✗ Higher system requirements

VMware & VirtualBox pre-built images. Allowing for a Kali install without altering the host OS with additional features such as snapshots. Vagrant images for quick spin-up also available.

Recommended

https://www.kali.org/get-kali/#kali-installer-images

Search

File Explorer

Google Chrome

YouTube

Visual Studio Code

LinkedIn

ENG11:22 PM26-11-2024







Oracle VirtualBox

VirtualBox is a general-purpose full virtualization software for x86\_64 hardware (with version 7.1 additionally for macOS/Arm), targeted at laptop, desktop, ...

Results from virtualbox.org 🔍

Downloads

The VirtualBox Extension Pack is available for personal and ...

Download VirtualBox for Linux

Oracle Linux 📄. Users of Oracle Linux 7, 8 and 9 can use the ...

Download\_Old\_Builds\_7\_0

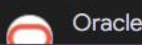
Download VirtualBox (Old Builds): VirtualBox 7.0 📄. The ...

6.1.26

Download VirtualBox (Old Builds): VirtualBox 6.1 📄 · Oracle ...

Documentation

User Guide. Read the community user guide for the current ...



VirtualBox

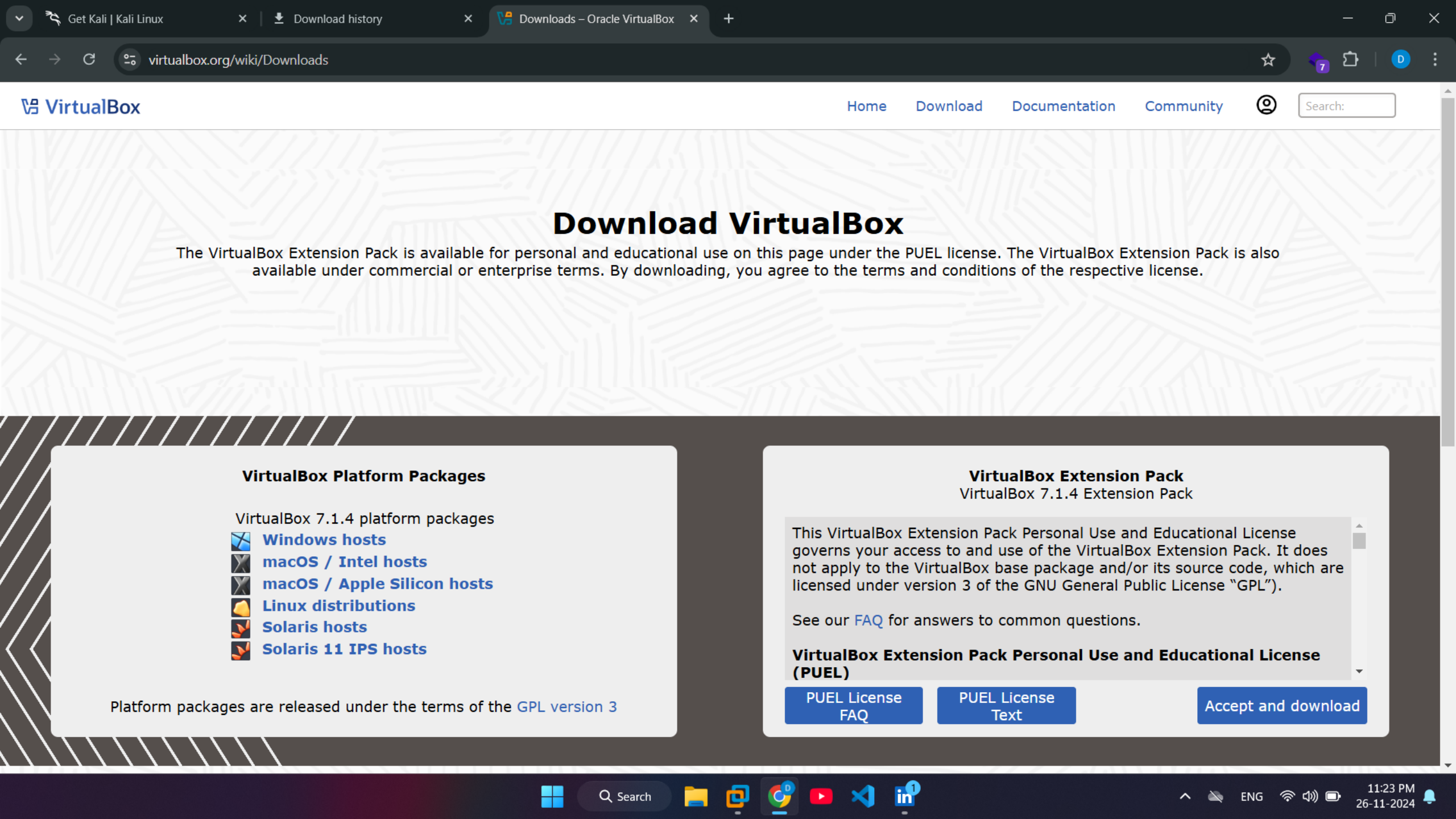
Downloadable software ⋮



Oracle VirtualBox is a hosted hypervisor for x86 virtualization developed by Oracle Corporation. VirtualBox was originally created by InnoTek Systemberatung GmbH, which was acquired by Sun Microsystems in 2008, which was in turn acquired by Oracle in 2010. [Wikipedia](#) >

Developer(s): Oracle Corporation

Initial release: 17 January 2007; 17 years ago



# Download VirtualBox

The VirtualBox Extension Pack is available for personal and educational use on this page under the PUEL license. The VirtualBox Extension Pack is also available under commercial or enterprise terms. By downloading, you agree to the terms and conditions of the respective license.

## VirtualBox Platform Packages

VirtualBox 7.1.4 platform packages

-  [Windows hosts](#)
-  [macOS / Intel hosts](#)
-  [macOS / Apple Silicon hosts](#)
-  [Linux distributions](#)
-  [Solaris hosts](#)
-  [Solaris 11 IPS hosts](#)

Platform packages are released under the terms of the [GPL version 3](#)

## VirtualBox Extension Pack

VirtualBox 7.1.4 Extension Pack

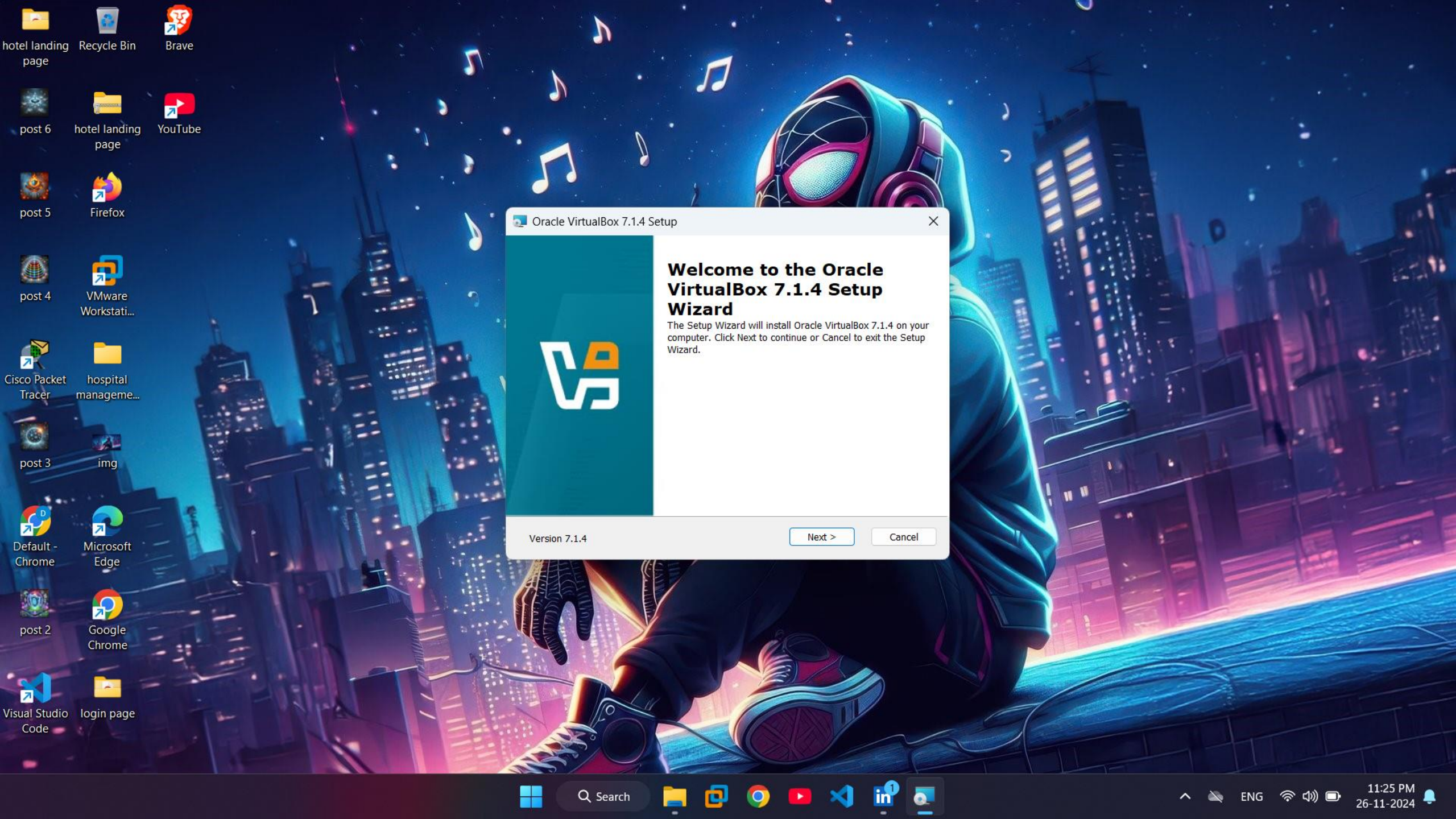
This VirtualBox Extension Pack Personal Use and Educational License governs your access to and use of the VirtualBox Extension Pack. It does not apply to the VirtualBox base package and/or its source code, which are licensed under version 3 of the GNU General Public License "GPL").

See our [FAQ](#) for answers to common questions.

### VirtualBox Extension Pack Personal Use and Educational License (PUEL)


- [PUEL License FAQ](#)
- [PUEL License Text](#)
- [Accept and download](#)





- hotel landing page
- Recycle Bin
- Brave
- post 6
- hotel landing page
- YouTube
- post 5
- Firefox
- post 4
- VMware Workstati...
- Cisco Packet Tracer
- hospital manageme...
- post 3
- img
- Default - Chrome
- Microsoft Edge
- post 2
- Google Chrome
- Visual Studio Code
- login page

Oracle VirtualBox 7.1.4 Setup



### Welcome to the Oracle VirtualBox 7.1.4 Setup Wizard

The Setup Wizard will install Oracle VirtualBox 7.1.4 on your computer. Click Next to continue or Cancel to exit the Setup Wizard.

Version 7.1.4

Next >

Cancel



Tools



Preferences



Import



Export



New




Add

## Welcome to VirtualBox!

The left part of application window contains global tools and lists all virtual machines and virtual machine groups on your computer. You can import, add and create new VMs using corresponding toolbar buttons. You can popup a tools of currently selected element using corresponding element button.

You can press the **F1** key to get instant help, or visit [www.virtualbox.org](http://www.virtualbox.org) for more information and latest news.




Search



ENG

11:26 PM  
26-11-2024



## Welcome to VirtualBox!

The left part of application window contains global tools and lists all virtual machines and virtual machine groups on your computer. You can import, add and create new VMs using corresponding icons.

You can press

Create Virtual Machine



### Virtual machine Name and Operating System

Please choose a descriptive name and destination folder for the new virtual machine. The name you choose will be used throughout VirtualBox to identify this machine. Additionally, you can select an ISO image which may be used to install the guest operating system.

Name: kali ✓

Folder: E:\virtualbox

ISO Image: E:\virtualbox\kali-linux-2024.3-installer-amd64.iso ✓

Edition:

Type: Linux x64

Subtype: Ubuntu

Version: Ubuntu (64-bit)

☐ Skip Unattended Installation


ⓘ Detected OS type: Ubuntu (64-bit). This OS type cannot be installed unattendedly. The install needs to be started manually.

Help

Back

Next

Cancel



Search

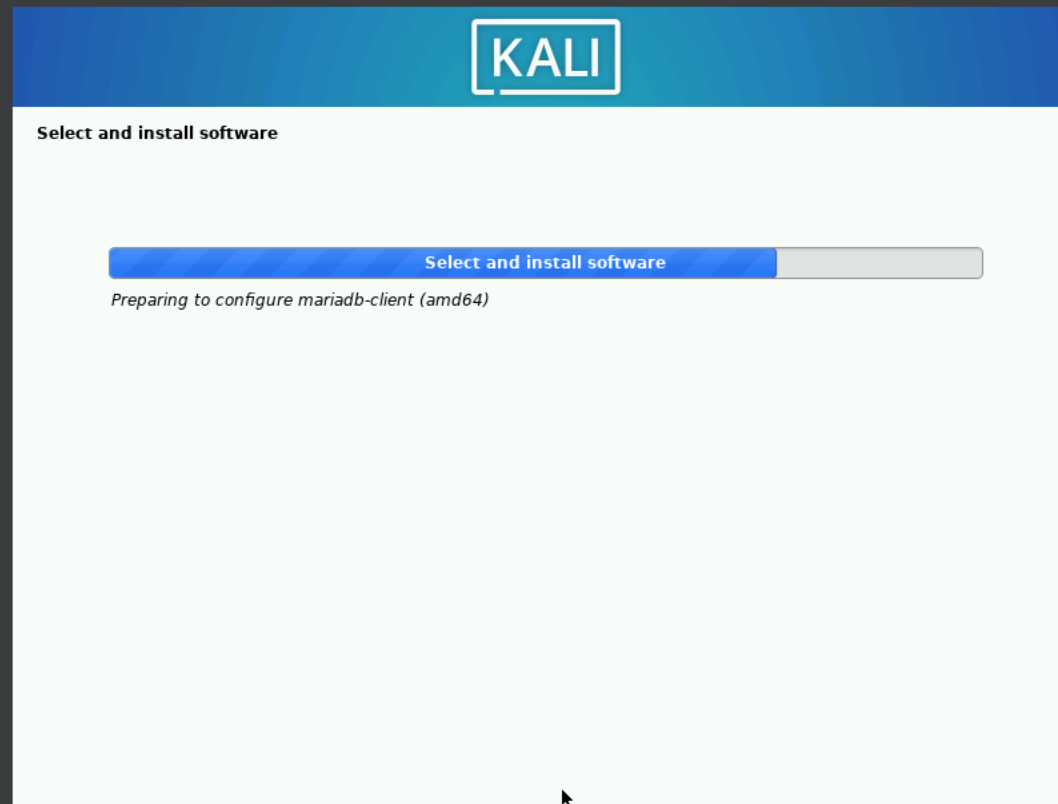


ENG



11:30 PM  
26-11-2024





Mouse integration ...



Auto capture keyboard ...










Search



ENG




  
Mouse integration ...    
Auto capture keyboard ...  

### Set up users and passwords

A user account will be created for you to use instead of the root account for non-administrative activities.

Please enter the real name of this user. This information will be used for instance as default origin for emails sent by this user as well as any program which displays or uses the user's real name. Your full name is a reasonable choice.

Full name for the new user:





**Set up users and passwords**

**Make sure to select a strong password that cannot be guessed.**  
Choose a password for the new user:

•••••

☐ Show Password in Clear

**Please enter the same user password again to verify you have typed it correctly.**  
Re-enter password to verify:

•••••

☐ Show Password in Clear

Screenshot

Go Back

Continue

Mouse integration ...

Auto capture keyboard ...

Search

11:34 PM  
26-11-2024