

Test Cases (Scenarios)

Name & IDs :

Aly Ahmed Aly Aboelnasr – 6511

Maged Magdy Zearban – 6537

Fares Mohamed ElSayed - 6395

Enter Wrong Email or Password:

Login

E-Mail Address

Maged@gmail.com

These credentials do not match our records.

Password

.....

☐ Remember Me

Login

Forgot Your Password?

Enter Correct Email and Password (Navigation Bar):

Choose Date (Valid):

Start Date

05/11/2022

Office

Alexandria , Egypt ▾

Pick

Choose from offered Programming Language (Available on that Date):





Easy Java 1.1

Teacher : Aly Aboelnasr

Start Date : 2022-05-27
Information : Java Easy 4 Week Course
Price : 400 EGP


Pick

Pick Course and Register Successfully:

Course Registered Successfully

My Courses that I have Registered:


My Courses



Python is Easy

Teacher : Aly Aboelnasr
Start date : 2022-05-02
City : Alexandria

Cancel Reservation



Easy Java 1.1

Teacher : Aly Aboelnasr
Start date : 2022-05-11
City : Alexandria

Pay

Cancel Reservation

Choosing Invalid Date (No offered courses after 06/10/2022):

Start Date



Office

Please select an item in the list.

Pick

Showing No Available Courses by That Date:

CHOOSE Programming Language

 [Advanced Search](#)

No Available Courses

Add Your Course (Teacher):

Add Your Course [BACK](#)

Programming Language

Course Name

Office

Start Date

Course Image No file chosen

Course Cost


Details

Add Course


Courses Added Successfully:

Course Added Successfully

Search for The Course I just Added by Entering its Starting Date (06/09/2022):

Start Date 06/09/2022 


Office

Alexandria , Egypt 

Pick

Result of Offered Courses at that selected date:



Offered Courses



CSHARP is Easy

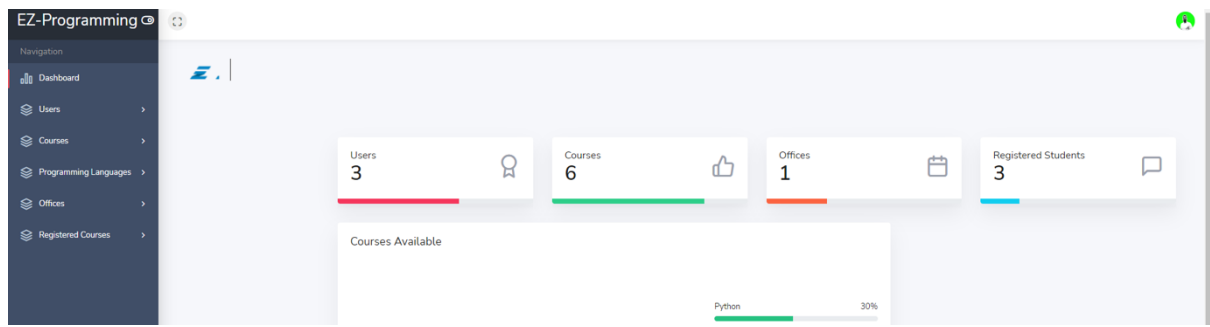
Information : CSHARP Quick Course.
Price : 185 EGP
Number Of Registered Students : 0

Admin Have Access to Dashboard:

 Aboelnasr 


Dashboard

Report collection of users with their Data (Admin View):



















Show Users and Can be Added(Edit or Delete):

Users

List of all Users 

User Edited Successfully

Id	Image	Name	Email	PhoneNumber	 Advanced Search
1		Aly Aboelnasr	alyaboelnasr@gmail.com	011119058000	   
2		Fares Ramadan	fofas@gmail.com	0111111111	   
3		Maged	Maged@gmail.com	6395	   

Admin Can Add New Office:

Office

Edit Office

Add Office

Country

Online

City


Online

Submit





Cancel

List of All Offices :

Offices

List of all Offices  

Office Added Successfully

Id	Country	Country	Office	
1		Egypt	Alexandria	
2		Online	Online	

Admin Delete Registration Course:

The screenshot shows a web application interface. In the background, there is a table titled 'Registered Courses' with the subtitle 'List of all Registered Courses'. The table has columns: Id, Teacher ID, Student ID, Start Date, End Date, Paid, and an action column with information and delete icons. The data rows are:

Id	Teacher ID	Student ID	Start Date	End Date	Paid	Action
2	1	2				[i] [trash]
3	1	3	2022-05-02	2025-05-18	Yes	[i] [trash]
4	1	3	2022-05-11	2025-05-18	No	[i] [trash]

Overlaid on the table is a 'Rental Delete' dialog box. It contains the text 'Are you sure you want to delete ?' in red. There is a 'Close' button in the top right corner of the dialog and another 'Close' button with a trash icon at the bottom right.

Deleted Successfully:

Registered Courses

List of all Registered Courses

RegisteredCourse Deleted Successfully

Id	Teacher ID	Student ID	Start Date	End Date	Paid	
2	1	2	2022-05-02	2025-05-18	Yes	Advanced Search [i] [trash]
3	1	3	2022-05-02	2025-05-18	Yes	[i] [trash]

Admin Report After Deleting One of the registration courses:

The screenshot shows an 'Admin Report' dashboard. It features four summary cards with icons and progress bars:

- Users:** 3 (with a person icon)
- Courses:** 6 (with a thumbs up icon)
- Offices:** 2 (with a calendar icon)
- Registered Students:** 2 (with a speech bubble icon)