

TOP SELLER REPORT

Start Date : 11-01-23

End Date : 11-20-23

Category : category1

SubCategory : subcategory1

Channel Type : channel1

Attribute 1: attribute1

Attribute 2 : attribute2

Season : summer-spring

Brand : Not Selected

Gender : male

Style Tagging : Not Selected













Sort By : ros_dec

Number of Records : 26














Minimum Healthy Days Live : 0

Min STR% : 20.20 %

Max STR% : 50.5 %

ADFEWRQ120874210  No image available ROS/ STORE/ WEEK 2.2 DOH 50.0 MRP 1799.0 STR 100.0 % Qty. Sold 100 Revenue 202 Healthy Days Live 20 Days Live 20 Closing Stock 10 Avg. Discount 20.5 % No of Stores 20	0  No image available ROS/ STORE/ WEEK 2.2 DOH 50.0 MRP 1799.0 STR 100.0 % Qty. Sold 100 Revenue 202 Healthy Days Live 20 Days Live 20 Closing Stock 10 Avg. Discount 20.5 % No of Stores 20	1  No image available ROS/ STORE/ WEEK 2.2 DOH 51.0 MRP 1799.0 STR 100.0 % Qty. Sold 100 Revenue 202 Healthy Days Live 20 Days Live 20 Closing Stock 10 Avg. Discount 20.5 % No of Stores 20
2  No image available ROS/ STORE/ WEEK 2.2 DOH 52.0 MRP 1799.0 STR 100.0 % Qty. Sold 100 Revenue 202 Healthy Days Live 20 Days Live 20 Closing Stock 10 Avg. Discount 20.5 % No of Stores 20	3  No image available ROS/ STORE/ WEEK 2.2 DOH 53.0 MRP 1799.0 STR 100.0 % Qty. Sold 100 Revenue 202 Healthy Days Live 20 Days Live 20 Closing Stock 10 Avg. Discount 20.5 % No of Stores 20	4  No image available ROS/ STORE/ WEEK 2.2 DOH 54.0 MRP 1799.0 STR 100.0 % Qty. Sold 100 Revenue 202 Healthy Days Live 20 Days Live 20 Closing Stock 10 Avg. Discount 20.5 % No of Stores 20
5  No image available ROS/ STORE/ WEEK 2.2 DOH 55.0 MRP 1799.0 STR 100.0 % Qty. Sold 100 Revenue 202 Healthy Days Live 20 Days Live 20 Closing Stock 10 Avg. Discount 20.5 % No of Stores 20	6  No image available ROS/ STORE/ WEEK 2.2 DOH 56.0 MRP 1799.0 STR 100.0 % Qty. Sold 100 Revenue 202 Healthy Days Live 20 Days Live 20 Closing Stock 10 Avg. Discount 20.5 % No of Stores 20	7  No image available ROS/ STORE/ WEEK 2.2 DOH 57.0 MRP 1799.0 STR 100.0 % Qty. Sold 100 Revenue 202 Healthy Days Live 20 Days Live 20 Closing Stock 10 Avg. Discount 20.5 % No of Stores 20
8  No image available ROS/ STORE/ WEEK 2.2 DOH 58.0 MRP 1799.0 STR 100.0 % Qty. Sold 100 Revenue 202 Healthy Days Live 20 Days Live 20 Closing Stock 10 Avg. Discount 20.5 % No of Stores 20	9  No image available ROS/ STORE/ WEEK 2.2 DOH 59.0 MRP 1799.0 STR 100.0 % Qty. Sold 100 Revenue 202 Healthy Days Live 20 Days Live 20 Closing Stock 10 Avg. Discount 20.5 % No of Stores 20	10  No image available ROS/ STORE/ WEEK 2.2 DOH 60.0 MRP 1799.0 STR 100.0 % Qty. Sold 100 Revenue 202 Healthy Days Live 20 Days Live 20 Closing Stock 10 Avg. Discount 20.5 % No of Stores 20

TOP SELLER REPORT

11  No image available ROS/ STORE/ WEEK 2.2 DOH 61.0 MRP 1799.0 STR 100.0 % Qty. Sold 100 Revenue 202 Healthy Days Live 20 Days Live 20 Closing Stock 10 Avg. Discount 20.5 % No of Stores 20	12  No image available ROS/ STORE/ WEEK 2.2 DOH 62.0 MRP 1799.0 STR 100.0 % Qty. Sold 100 Revenue 202 Healthy Days Live 20 Days Live 20 Closing Stock 10 Avg. Discount 20.5 % No of Stores 20	13  No image available ROS/ STORE/ WEEK 2.2 DOH 63.0 MRP 1799.0 STR 100.0 % Qty. Sold 100 Revenue 202 Healthy Days Live 20 Days Live 20 Closing Stock 10 Avg. Discount 20.5 % No of Stores 20
14  No image available ROS/ STORE/ WEEK 2.2 DOH 64.0 MRP 1799.0 STR 100.0 % Qty. Sold 100 Revenue 202 Healthy Days Live 20 Days Live 20 Closing Stock 10 Avg. Discount 20.5 % No of Stores 20	15  No image available ROS/ STORE/ WEEK 2.2 DOH 65.0 MRP 1799.0 STR 100.0 % Qty. Sold 100 Revenue 202 Healthy Days Live 20 Days Live 20 Closing Stock 10 Avg. Discount 20.5 % No of Stores 20	16  No image available ROS/ STORE/ WEEK 2.2 DOH 66.0 MRP 1799.0 STR 100.0 % Qty. Sold 100 Revenue 202 Healthy Days Live 20 Days Live 20 Closing Stock 10 Avg. Discount 20.5 % No of Stores 20
17  No image available ROS/ STORE/ WEEK 2.2 DOH 67.0 MRP 1799.0 STR 100.0 % Qty. Sold 100 Revenue 202 Healthy Days Live 20 Days Live 20 Closing Stock 10 Avg. Discount 20.5 % No of Stores 20	18  No image available ROS/ STORE/ WEEK 2.2 DOH 68.0 MRP 1799.0 STR 100.0 % Qty. Sold 100 Revenue 202 Healthy Days Live 20 Days Live 20 Closing Stock 10 Avg. Discount 20.5 % No of Stores 20	19  No image available ROS/ STORE/ WEEK 2.2 DOH 69.0 MRP 1799.0 STR 100.0 % Qty. Sold 100 Revenue 202 Healthy Days Live 20 Days Live 20 Closing Stock 10 Avg. Discount 20.5 % No of Stores 20
20  No image available ROS/ STORE/ WEEK 2.2 DOH 70.0 MRP 1799.0 STR 100.0 % Qty. Sold 100 Revenue 202 Healthy Days Live 20 Days Live 20 Closing Stock 10 Avg. Discount 20.5 % No of Stores 20	21  No image available ROS/ STORE/ WEEK 2.2 DOH 71.0 MRP 1799.0 STR 100.0 % Qty. Sold 100 Revenue 202 Healthy Days Live 20 Days Live 20 Closing Stock 10 Avg. Discount 20.5 % No of Stores 20	22  No image available ROS/ STORE/ WEEK 2.2 DOH 72.0 MRP 1799.0 STR 100.0 % Qty. Sold 100 Revenue 202 Healthy Days Live 20 Days Live 20 Closing Stock 10 Avg. Discount 20.5 % No of Stores 20
23  No image available ROS/ STORE/ WEEK 2.2 DOH 73.0 MRP 1799.0 STR 100.0 % Qty. Sold 100 Revenue 202 Healthy Days Live 20 Days Live 20 Closing Stock 10 Avg. Discount 20.5 % No of Stores 20	24  No image available ROS/ STORE/ WEEK 2.2 DOH 74.0 MRP 1799.0 STR 100.0 % Qty. Sold 100 Revenue 202 Healthy Days Live 20 Days Live 20 Closing Stock 10 Avg. Discount 20.5 % No of Stores 20	