

Credit Card Transaction Report

57M

46M

8.0M

667K

Sum of revenue

Sum of total_trans...

Sum of interest_...

Sum of total_trans...

Q4

Q3

Q2

Q1

week_start_date

All

use_chip

Chip

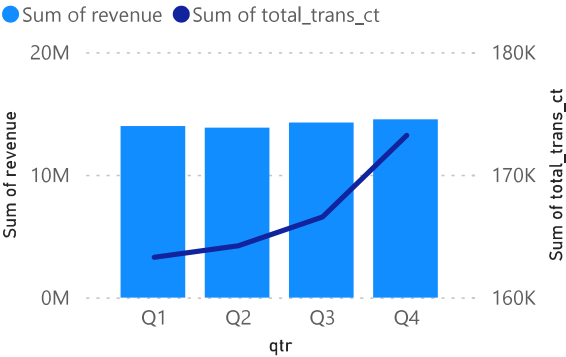
Swipe

Online

M

F

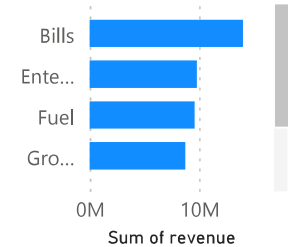
Sum of revenue and Sum of total_trans_ct by qtr



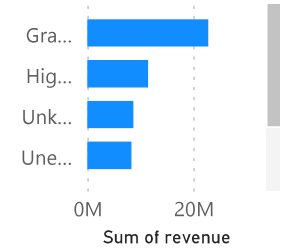
customer_job	Sum of revenue	Sum of interest_earned	Sum of income
Blue-collar	70,40,606	9,67,751	7,35,16,911
Businessman	1,76,97,472	25,84,604	19,03,50,431
Govt	83,35,534	11,82,231	9,08,34,727
Retirees	46,17,448	6,41,692	4,96,19,308
Selfemployed	85,42,826	11,41,510	7,76,59,931
White-collar	1,02,83,124	14,64,691	10,56,18,475
Total	5,65,17,011	79,82,480	58,75,99,783

IncomeGroup	
High income	Medium-high income
Low income	Medium-low income

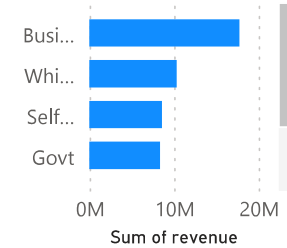
Sum of revenue by exp_type



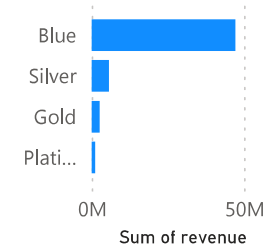
Sum of revenue by education_level



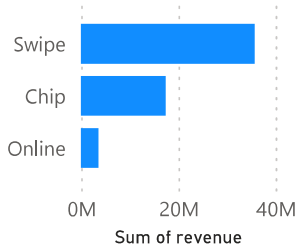
Sum of revenue by customer_job



Sum of revenue by card_category



Sum of revenue by use_chip



10.29K

Count of client_num