

HR ANALYTICS DASHBOARD

Education
All

Employee Count

1,470

Active Employees

1,233

Attrition Count

237

Avg Age

\$37

Attrition Rate

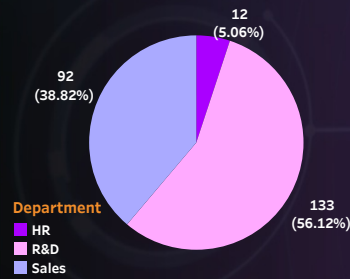
16.12%

Attrition By Gender

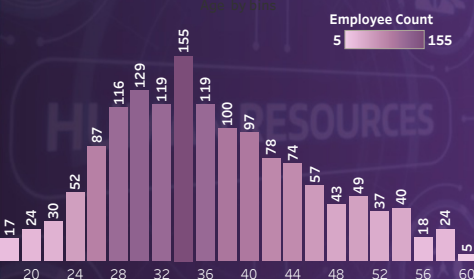
Female 87

Male 150

Department Wise Attrition




No Of Employees By Age Group



Job Satisfaction

Job Role	Job Satisfaction				Grand Total
	1	2	3	4	
Healthcare Represe..	26	19	43	43	131
Human Resources	10	16	13	13	52
Laboratory Technici..	56	48	75	80	259
Manager	21	21	27	33	102
Manufacturing Direc..	26	32	49	38	145
Research Director	15	16	27	22	80
Research Scientist	54	53	90	95	292
Sales Executive	69	54	91	112	326
Sales Representative	12	21	27	23	83
Grand Total	289	280	442	459	1,470

Education Field Wise Attrition



Attrition Rate By Gender For Different Age Groups

