

ECOMMERCE SALES DASHBOARD

Segment

Consumer

Corporate

Home Office

YTD Sales

\$5.98M

▼ -0.55%



YTD Profit

\$712.64K

▲ 8.04%



YTD Quantity

#55.4k

▼ -6.57%



YTD Profit Margin

11.92%

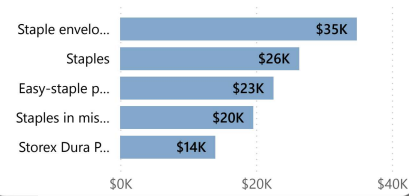
▲ 11.92%



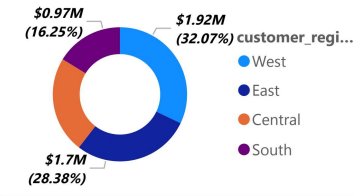
Sales by category

category	YTD_sales	PYTD_sales	YOY_SALES	Trend
Furniture	\$1.30M	1.28M	1.42%	▲
Office Supplies	\$3.62M	3.64M	-0.67%	▼
Technology	\$1.06M	1.09M	-2.46%	▼

Top 5 Products by YTD sales

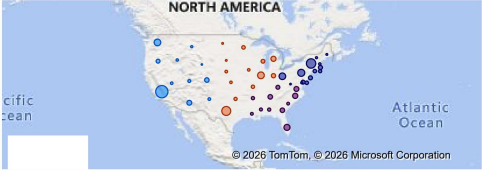


YTD_sales by Region_region

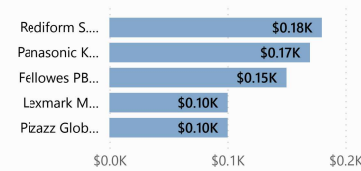


Sales by state

customer_regi... Central East South West



Bottom 5 Products by YTD sales



YTD_sales by Region_region

