

# Sales Performance Dashboard

5.02M

total sales

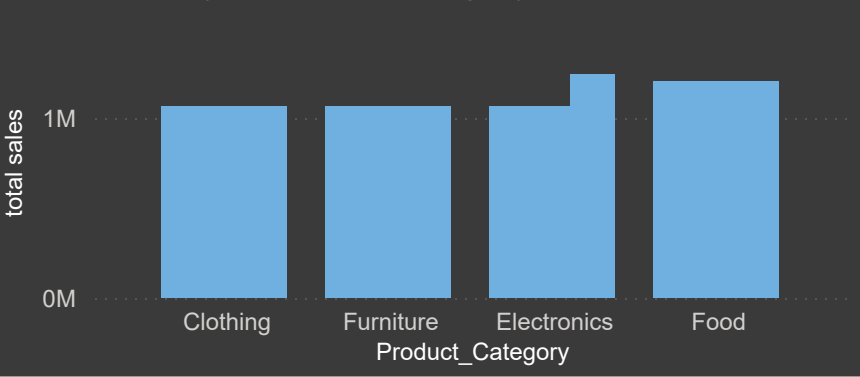
-58.82M

TOTAL PROFIT

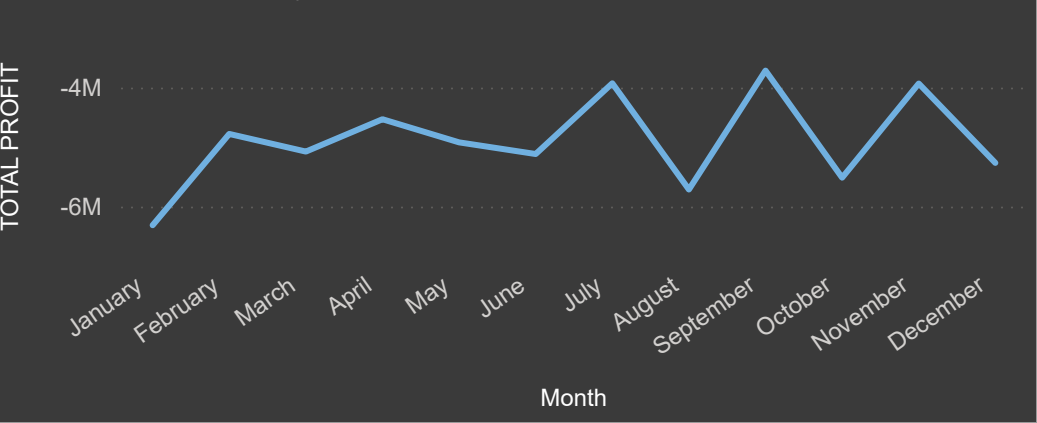
Clothing

TOP CATEGORY

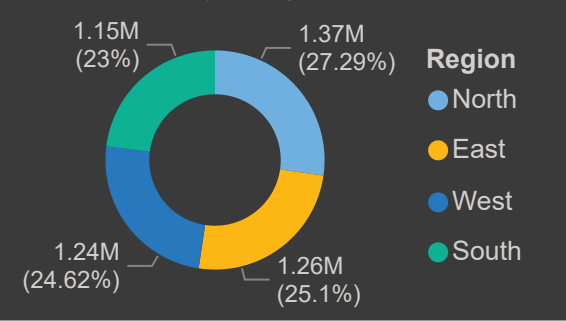
total sales by Product\_Category



TOTAL PROFIT by Month



total sales by Region



Sale\_Date

01-01-2023 01-01-2024

Region

- ☐ East
- ☐ North
- ☐ South
- ☐ West

Custom...

- ☐ New
- ☐ Returning

Sales\_C...

- ☐ Online
- ☐ Retail