

AT COMPANY SALES DASHBOARD

High level insights into sales performance(2021-2022)

Delivery Country ▾

Coupon Code ▾

SKU ▾

Buyer ▾

Select date range ▾

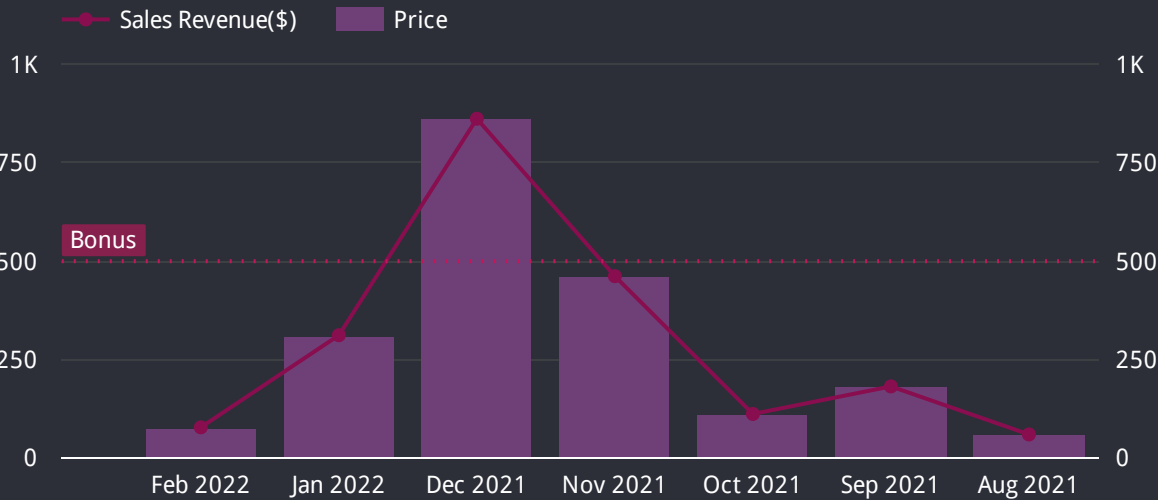
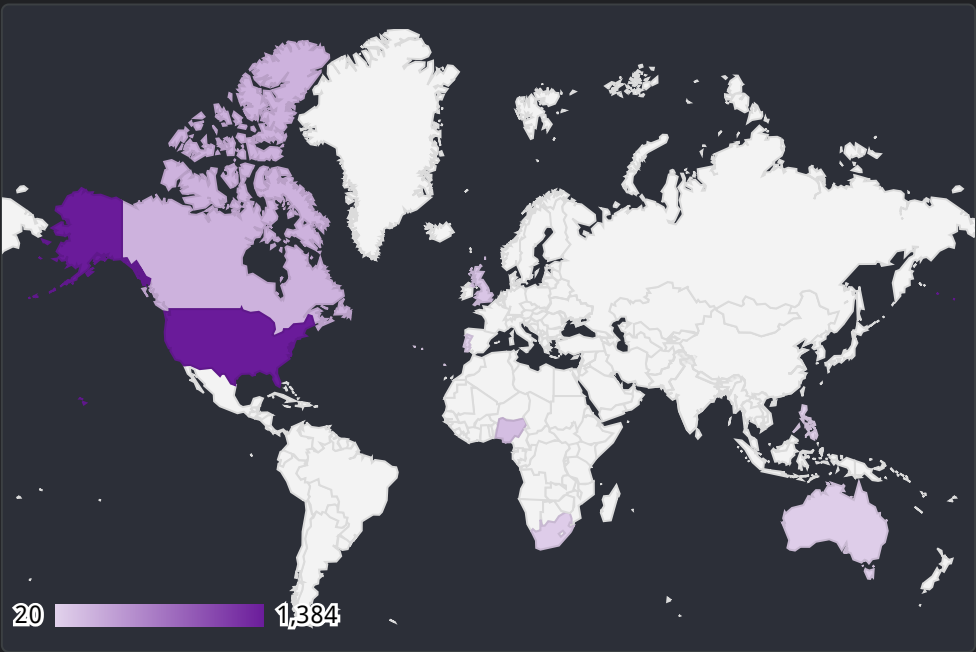
Sales Revenue (\$)
2,068

Average Item Price(\$)
29.97

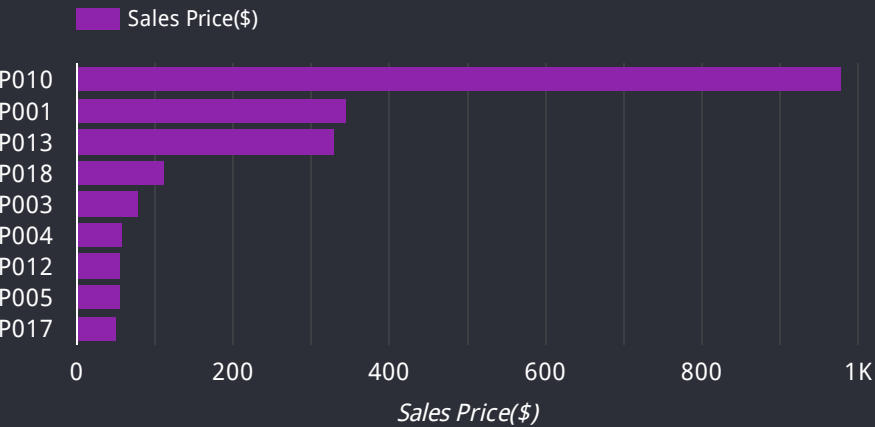
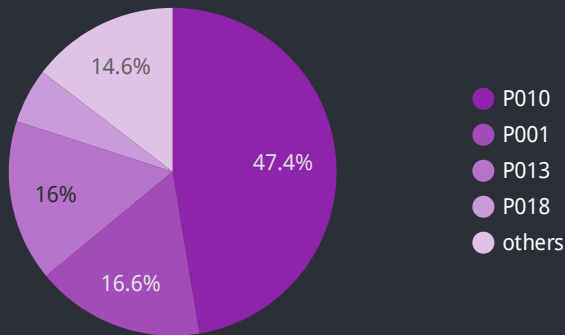
Total Item Sold
69

Buyer
29

SALES MAP




PRODUCT INSIGHTS



CAMPAIGN INSIGHTS

Promo Code(Cleaned)		Sales Revenue(\$)	Discount Amount(\$) ▾	Total Buyers
1.	CYBER2021	224	56	8
2.	SALE111121	70	17.5	2
3.	FLASH20	60	12	2
4.	SALE01	20	4	1
5.	OPENINGSALE08082021	20	4	1
6.	null	1.7K	0	28
Grand total		2.1K	93.5	29



AT COMPANY SALES DASHBOARD

High level insights into sales performance(2021-2022)

<input checked="" type="checkbox"/> Sale Date	Price
Type to search	
✓ Dec 9, 2021	168
✓ Dec 16, 2021	119
✓ Nov 24, 2021	112
✓ Jan 10, 2022	110
✓ Dec 10, 2021	110
✓ Dec 2, 2021	106
✓ Jan 16, 2022	91

Delivery State

Price

Equals

Enter ...

Transaction ID

2,216,831,4392,222,222,269

