



GDP2020

81T

POPULATION 2020

8bn

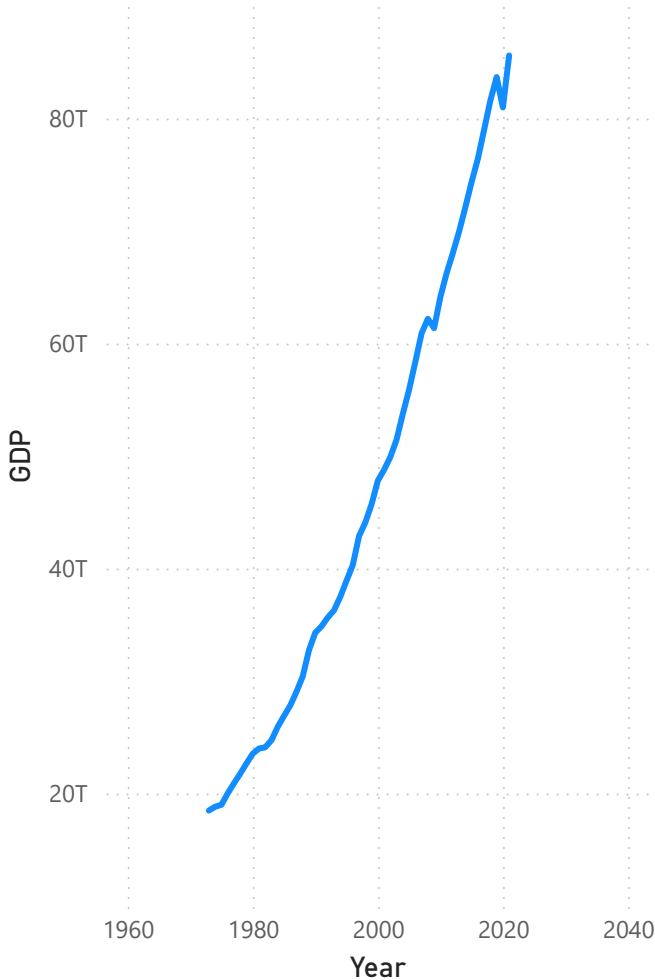
GDP PER CAP 2020

10.39K

LAND

257.11M

GDP by Year



country	capital	LAND	GDP2020	GDP PER CAP 2020	GDP GROWTH	GDP GI
Gibraltar		10.00				
Hong Kong SAR, China		2,100.00	310076000000	41,448.47		
Israel		43,280.00	351803000000	38,176.80		
Macao SAR, China		65.80	23373547289	34,561.78		
West Bank and Gaza		12,040.00	14037400000	2,922.47		
United Arab Emirates	Abu Dhabi	142,040.00	383343000000	41,276.09		
Nigeria	Abuja	1,821,540.00	500232000000	2,401.18		
Ghana	Accra	455,066.00	62786746874	1,951.09		
Ethiopia	Addis Ababa	2,257,142.53	95071785238	811.26		
Guam	Agana	1,080.00	5286113012	31,236.08		
Algeria	Algiers	4,763,482.00	168310000000	3,873.50		
Jordan	Amman	177,588.00	41238673867	3,773.42		
Netherlands	Amsterdam	67,340.00	807598000000	46,303.24		
Andorra	Andorra la Vella	940.00	2672435366	34,394.28		
Turkiye	Ankara	1,539,260.00	1015720000000	12,072.44		
Madagascar	Antananarivo	1,163,600.00	12245161251	433.84		
Samoa	Apia	5,560.00	907782068	4,223.64		
Turkmenistan	Ashgabat	469,930.00				
Eritrea	Asmara	121,040.83				
Kazakhstan	Astana	5,399,400.00	205829000000	10,974.23		
Paraguay	Asuncion	794,600.00	40343536419	6,095.39		
Greece	Athens	257,800.00	185552000000	17,343.58		
Iraq	Baghdad	868,256.00	178917000000	4,204.17		
Azerbaijan	Baku	165,282.00	51287185084	5,082.28		
Total		257,114,422.21	80982821205129	10,385.88		

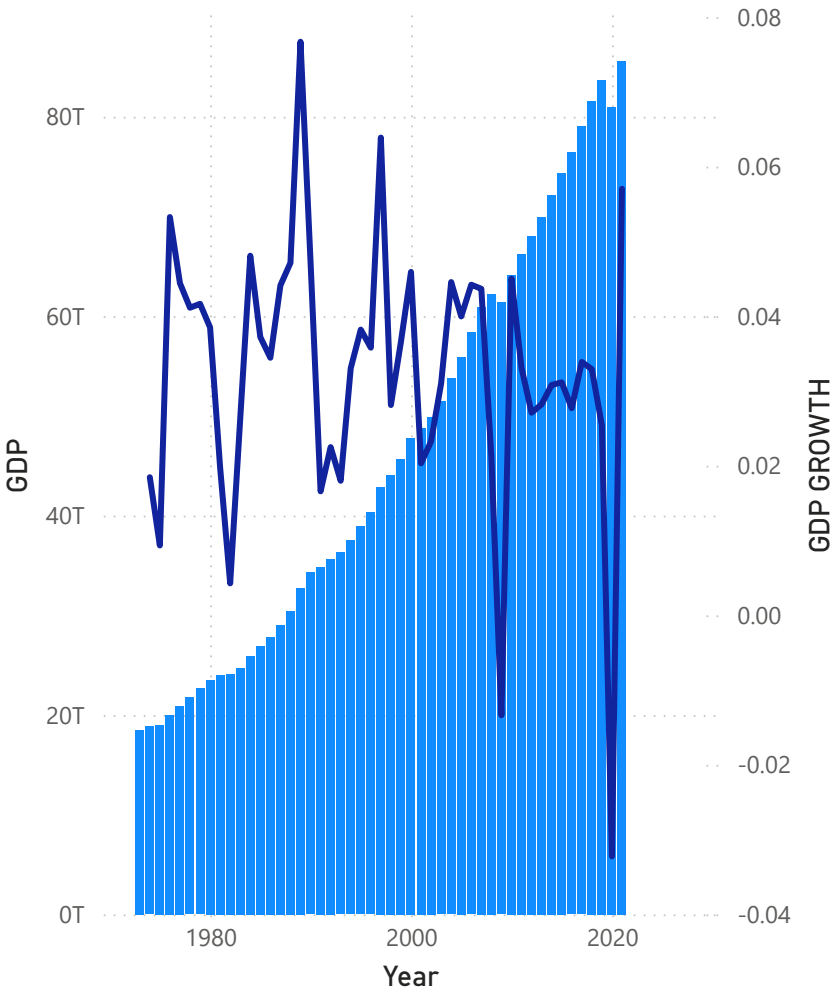


Afghanistan

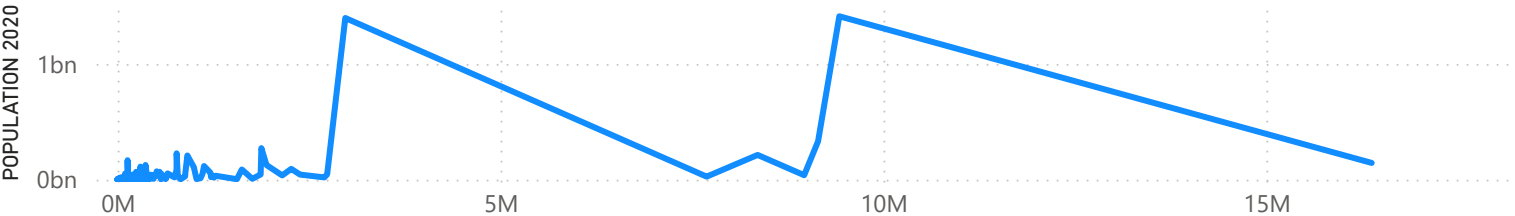
Albania

GDP and GDP GROWTH by Year

GDP GDP GROWTH



POPULATION 2020 by Land Area



country	income level	lending type
Zimbabwe	lower middle	Blend
Zambia	lower middle	IDA
Yemen, Rep.	low	IDA
West Bank and Gaza	lower middle	N/C
Virgin Islands (U.S.)	High	N/C
Viet Nam	lower middle	IBRD
Venezuela, RB	Not classified	IBRD
Vanuatu	lower middle	IDA
Uzbekistan	lower middle	Blend
Uruguay	High	IBRD
United States	High	N/C
United Kingdom	High	N/C
United Arab Emirates	High	N/C
Ukraine	upper middle	IBRD
Uganda	low	IDA
Tuvalu	upper middle	IDA
Turks and Caicos Islands	High	N/C
Turkmenistan	upper middle	IBRD
Turkiye	upper middle	IBRD
Tunisia	lower middle	IBRD
Trinidad and Tobago	High	IBRD

Total

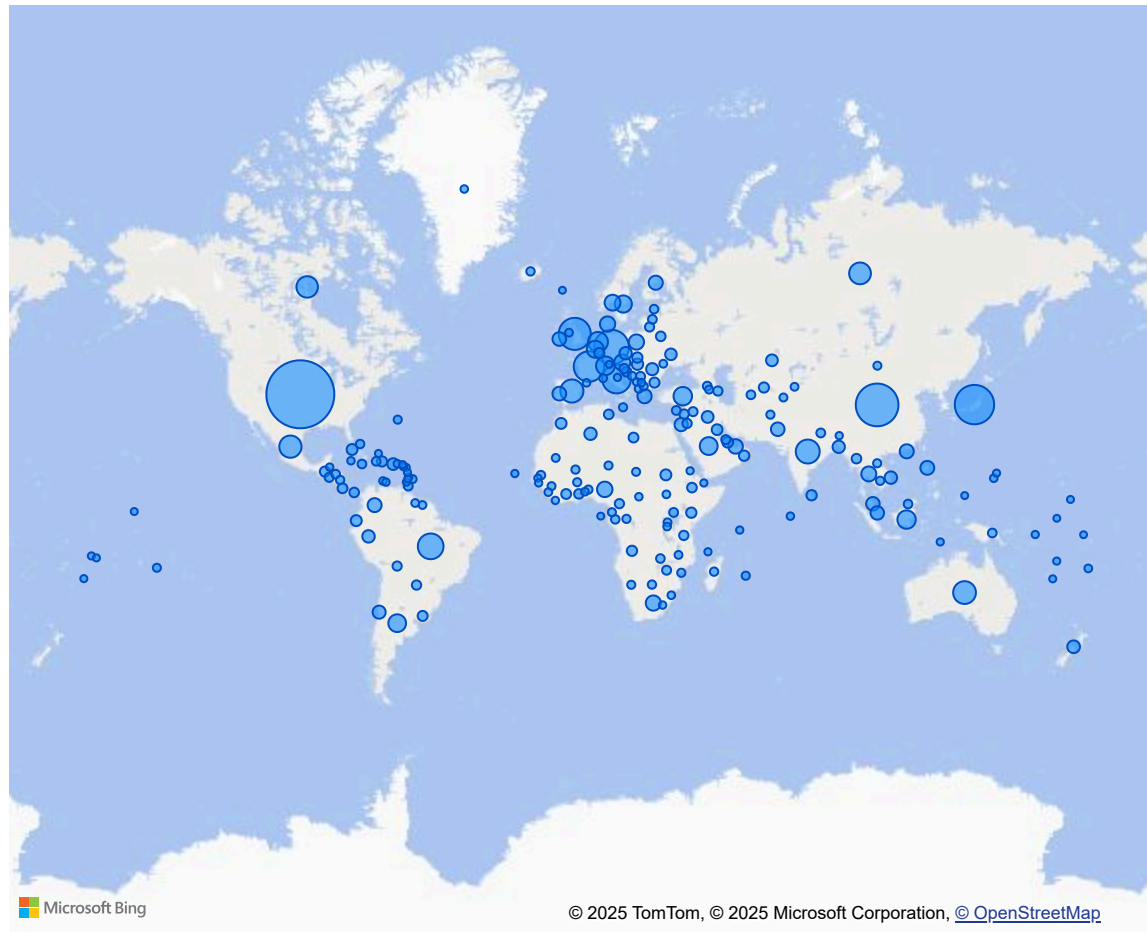
81T

GDP2020

10.39K

GDP PER CAP 2020

GDP by country



GDP PER CAP 2020 by country

