

Cucumber Report

Mar 8, 2022, 10:24:08 AM

Start : Mar 08, 10:18:41.783 AM

End : Mar 08, 10:24:07.735 AM

Duration : 5 m 25.952 s

Features

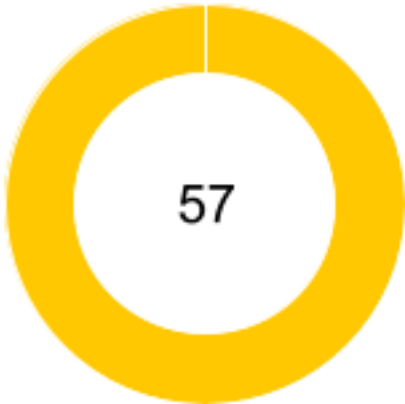
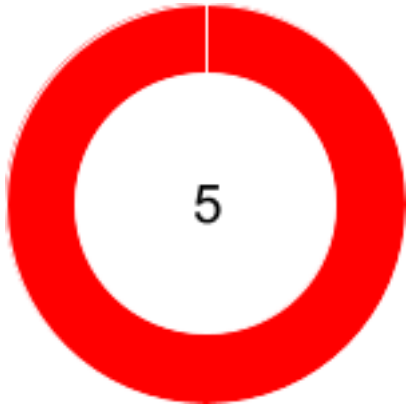
Scenarios

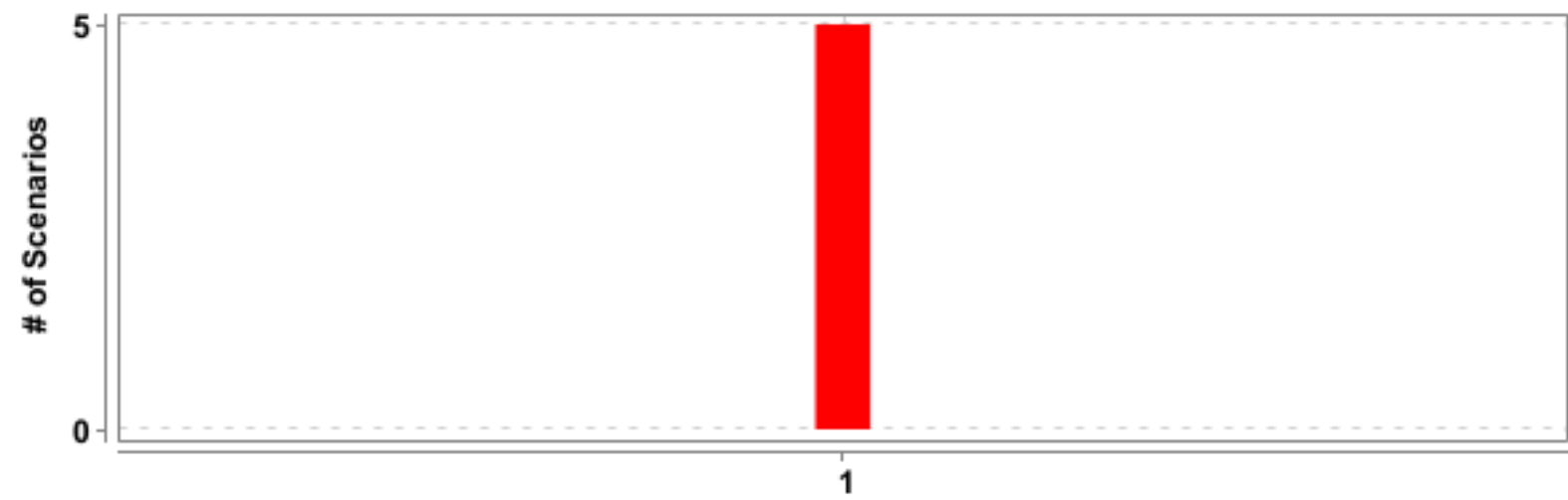
Steps

PASSED - 0
FAILED - 1
SKIPPED - 0

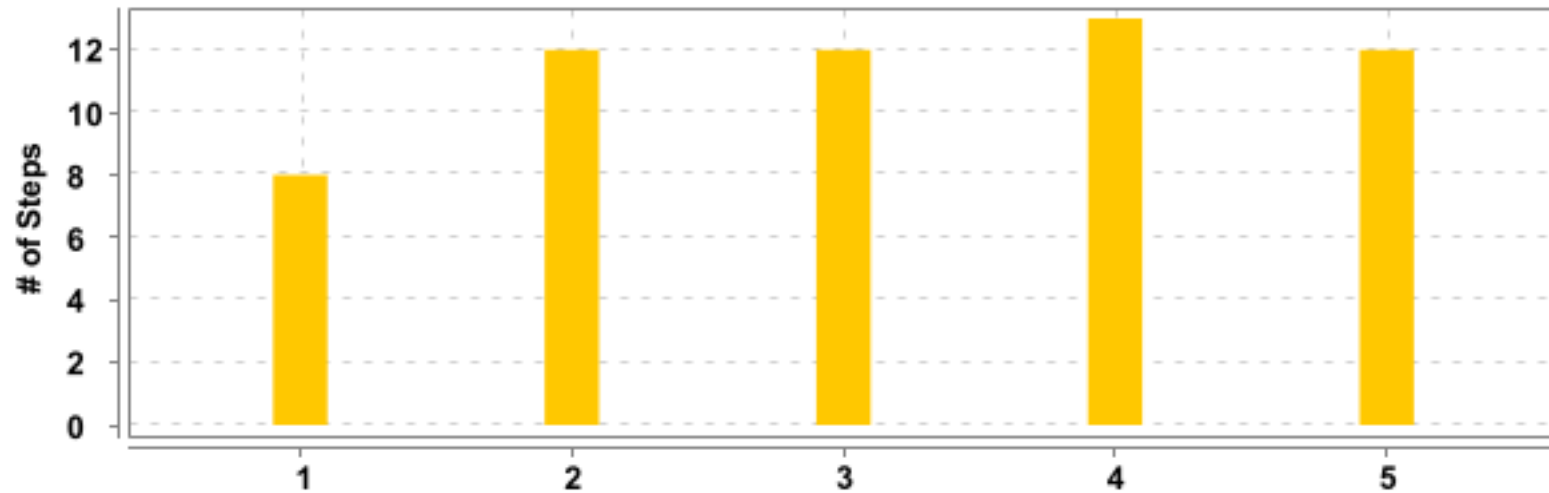
PASSED - 0
FAILED - 5
SKIPPED - 0

PASSED - 0
FAILED - 0
SKIPPED - 57







#	Feature Name	T	P	F	S	Duration
1	<u>Recruitment page test case</u>	5	0	5	0	5 m 25.952 s

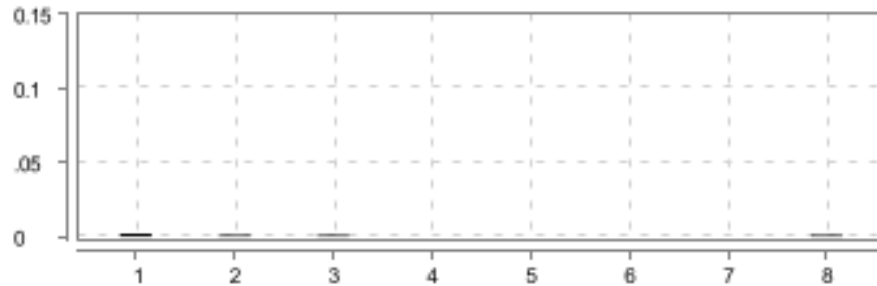



#	Feature Name	Scenario Name	T	P	F	S	Duration
1	<u>Recruitment page test case</u>	<u>Open Recruitment Page</u>	8	0	0	8	5 m 19.160 s
2	<u>Recruitment page test case</u>	<u>Add new Candidate Record</u>	12	0	0	12	1.655 s
3	<u>Recruitment page test case</u>	<u>Select and Change Candidate Application Request Status</u>	12	0	0	12	1.636 s
4	<u>Recruitment page test case</u>	<u>Edit Candidate Application</u>	13	0	0	13	1.727 s
5	<u>Recruitment page test case</u>	<u>Delete Candidate Record</u>	12	0	0	12	1.655 s

(F)- Recruitment page test case

FAILED	DURATION - 5 m 25.952 s	Scenarios		Steps	
/ 10:18:41.783 AM // 10:24:07.735 AM /		Total - 5		Total - 57	
		Pass - 0		Pass - 0	
		Fail - 5		Fail - 0	
		Skip - 0		Skip - 57	

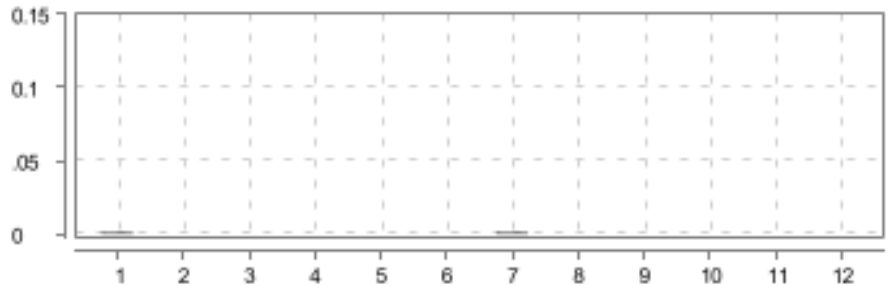

(S)- Open Recruitment Page

<div>FAILED</div> <div>DURATION - 5 m 19.160 s</div>			Steps	
/ 10:18:41.793 AM // 10:24:00.953 AM /			Total - 8	
Recruitment page test case			Pass - 0	
@Recruitment			Fail - 0	
			Skip - 8	

#	Step / Hook Details	Status	Duration
	BEFORE - steps.Hooks.launchBrowser() org.openqa.selenium.WebDriverException: unknown error: net::ERR_INTERNET_DISCONNECTED (Session info: chrome=98.0.4758.102) Build info: version: '4.1.2', revision: '9a5a329c5a' System info: host: 'PKKHICS06L1290', ip: '127.0.0.1', os.name: 'Windows 10', os.arch: 'amd64', os.version: '10.0', java.version: '16.0.1' Driver info: org.openqa.selenium.chrome.ChromeDriver Command: [2f48ed9010037b845bcd5b7647f0e07, get {url=https://opensource-demo.orangehrmlive.com/}] Capabilities {acceptInsecureCerts: false, browserName: chrome, browserVersion: 98.0.4758.102, chrome: {chromedriverVersion: 98.0.4758.102 (273bf7ac8c90..., userDataDir: C:\Users\FARHAN~1.HAS\AppData..., goog:chromeOptions: {debuggerAddress: localhost:50078}, javascriptEnabled: true, networkConnectionEnabled: false, pageLoadStrategy: normal, platform: WINDOWS, platformName: WINDOWS, proxy: Proxy(), se:cdp: ws://localhost:50078/devtoo..., se.cdpVersion: 98.0.4758.102, setWindowRect: true, strictFileInteractability: false, timeouts: {implicit: 0, pageLoad: 300000, script: 30000}, unhandledPromptBehavior: dismiss and notify, webauthn:extension:credBlob: true, webauthn:extension:largeBlob: true, webauthn:virtualAuthenticators: true} Session ID: 2f48ed9010037b845bcd5b7647f0e07 at java.base/jdk.internal.reflect.NativeConstructorAccessorImpl.newInstance0(Native Method) at java.base/jdk.internal.reflect.NativeConstructorAccessorImpl.newInstance(NativeConstructorAccessorImpl.java:78) at java.base/jdk.internal.reflect.DelegatingConstructorAccessorImpl.newInstance(DelegatingConstructorAccessorImpl.java:45) at java.base/java.lang.reflect.Constructor.newInstanceWithCaller(Constructor.java:499) at java.base/java.lang.reflect.Constructor.newInstance(Constructor.java:480) at org.openqa.selenium.remote.codec.w3c.W3CHttpResponseCodec.createException(W3CHttpResponseCodec.java:200) at org.openqa.selenium.remote.codec.w3c.W3CHttpResponseCodec.decode(W3CHttpResponseCodec.java:133) at org.openqa.selenium.remote.codec.w3c.W3CHttpResponseCodec.decode(W3CHttpResponseCodec.java:53)	FAILED	5 m 18.957 s

#	Step / Hook Details	Status	Duration
	<pre> at org.openqa.selenium.remote.HttpCommandExecutor.execute(HttpCommandExecutor.java:184) at org.openqa.selenium.remote.service.DriverCommandExecutor.invokeExecute(DriverCommandExecutor.java:167) at org.openqa.selenium.remote.service.DriverCommandExecutor.execute(DriverCommandExecutor.java:142) at org.openqa.selenium.remote.RemoteWebDriver.execute(RemoteWebDriver.java:558) at org.openqa.selenium.remote.RemoteWebDriver.get(RemoteWebDriver.java:327) at steps.Hooks.launchBrowser(Hooks.java:19) </pre>		
1	Then enter username "Admin"	SKIPPED	0.002 s
2	Then enter password "admin123"	SKIPPED	0.001 s
3	And click on sign in button	SKIPPED	0.001 s
4	Then verify user is successfully login	SKIPPED	0.000 s
5	Then click on Recruitment Button	SKIPPED	0.000 s
6	Then verify user is on Recruitment Page	SKIPPED	0.000 s
7	Then Click on Add button	SKIPPED	0.000 s
8	Then logout Application	SKIPPED	0.001 s

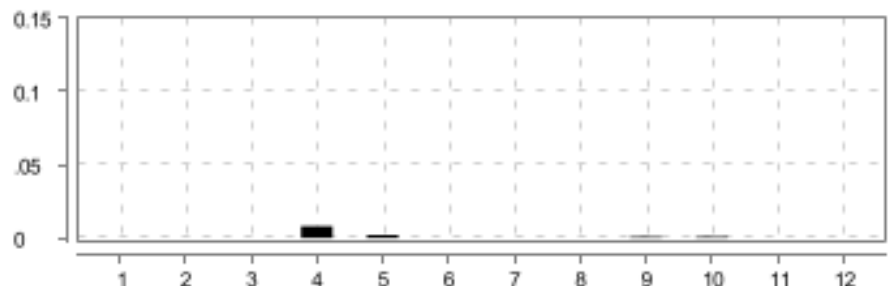

(S)- Add new Candidate Record

FAILED	DURATION - 1.655 s		Steps Total - 12 Pass - 0 Fail - 0 Skip - 12	
/ 10:24:01.000 AM // 10:24:02.655 AM /				
Recruitment page test case				
@Recruitment				

#	Step / Hook Details	Status	Duration
	BEFORE - steps.Hooks.launchBrowser()	FAILED	1.451 s
	<pre> org.openqa.selenium.WebDriverException: unknown error: net::ERR_INTERNET_DISCONNECTED (Session info: chrome=98.0.4758.102) Build info: version: '4.1.2', revision: '9a5a329c5a' System info: host: 'PKKHICS06L1290', ip: '127.0.0.1', os.name: 'Windows 10', os.arch: 'amd64', os.version: '10.0', java.version: '16.0.1' Driver info: org.openqa.selenium.chrome.ChromeDriver Command: [58e9aa19423ec5090def18c5a62fbd38, get {url=https://opensource-demo.orangehrmlive.com/}] Capabilities {acceptInsecureCerts: false, browserName: chrome, browserVersion: 98.0.4758.102, chrome: {chromedriverVersion: 98.0.4758.102 (273bf7ac8c90..., userDataDir: C:\Users\FARHAN~1.HAS\AppData..., goog:chromeOptions: {debuggerAddress: localhost:64962}, javascriptEnabled: true, networkConnectionEnabled: false, pageLoadStrategy: normal, platform: WINDOWS, platformName: WINDOWS, proxy: Proxy(), se:cdp: ws://localhost:64962/devtoo..., se:cdpVersion: 98.0.4758.102, setWindowRect: true, strictFileInteractability: false, timeouts: {implicit: 0, pageLoad: 300000, script: 30000}, unhandledPromptBehavior: dismiss and notify, webauthn:extension:credBlob: true, webauthn:extension:largeBlob: true, webauthn:virtualAuthenticators: true} Session ID: 58e9aa19423ec5090def18c5a62fbd38 at java.base/jdk.internal.reflect.NativeConstructorAccessorImpl.newInstance0(Native Method) </pre>		

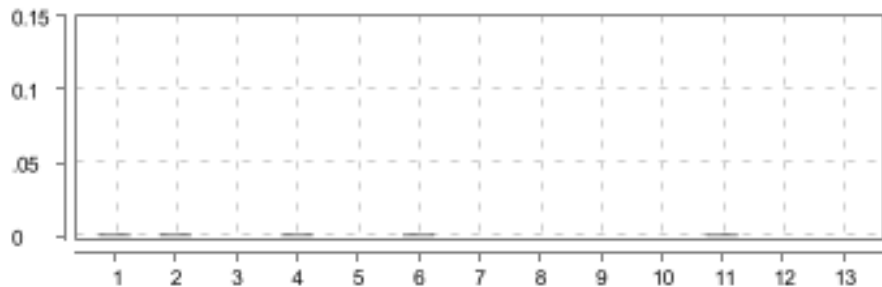

#	Step / Hook Details	Status	Duration
	at java.base/jdk.internal.reflect.NativeConstructorAccessorImpl.newInstance(NativeConstructorAccessorImpl.java:78) at java.base/jdk.internal.reflect.DelegatingConstructorAccessorImpl.newInstance(DelegatingConstructorAccessorImpl.java:45) at java.base/java.lang.reflect.Constructor.newInstanceWithCaller(Constructor.java:499) at java.base/java.lang.reflect.Constructor.newInstance(Constructor.java:480) at org.openqa.selenium.remote.codec.w3c.W3CHttpResponseCodec.createException(W3CHttpResponseCodec.java:200) at org.openqa.selenium.remote.codec.w3c.W3CHttpResponseCodec.decode(W3CHttpResponseCodec.java:133) at org.openqa.selenium.remote.codec.w3c.W3CHttpResponseCodec.decode(W3CHttpResponseCodec.java:53) at org.openqa.selenium.remote.HttpCommandExecutor.execute(HttpCommandExecutor.java:184) at org.openqa.selenium.remote.service.DriverCommandExecutor.invokeExecute(DriverCommandExecutor.java:167) at org.openqa.selenium.remote.service.DriverCommandExecutor.execute(DriverCommandExecutor.java:142) at org.openqa.selenium.remote.RemoteWebDriver.execute(RemoteWebDriver.java:558) at org.openqa.selenium.remote.RemoteWebDriver.get(RemoteWebDriver.java:327) at steps.Hooks.launchBrowser(Hooks.java:19)		
1	Then enter username "Admin"	SKIPPED	0.001 s
2	Then enter password "admin123"	SKIPPED	0.000 s
3	And click on sign in button	SKIPPED	0.000 s
4	Then verify user is successfully login	SKIPPED	0.000 s
5	Then click on Recruitment Button	SKIPPED	0.000 s
6	Then verify user is on Recruitment Page	SKIPPED	0.000 s
7	Then Click on Add button	SKIPPED	0.001 s
8	Then Add Basic Info "farhan","hassan","naqvi","test100@gmail.com","03458457741"	SKIPPED	0.000 s
9	Then Select Job Vacancy	SKIPPED	0.000 s
10	Then Upload Resume	SKIPPED	0.000 s
11	Then Save candidate record	SKIPPED	0.000 s
12	Then logout Application	SKIPPED	0.000 s

(S)- Select and Change Candidate Application Request Status

<div>FAILED</div> <div>DURATION - 1.636 s</div>		<div></div>	<div>Steps</div> <div>Total - 12</div> <div>Pass - 0</div> <div>Fail - 0</div> <div>Skip - 12</div>	<div></div>
/ 10:24:02.672 AM // 10:24:04.308 AM /				
Recruitment page test case				
@Recruitment				

#	Step / Hook Details	Status	Duration
	<p>BEFORE - steps.Hooks.launchBrowser()</p> <p>org.openqa.selenium.WebDriverException: unknown error: net::ERR_INTERNET_DISCONNECTED (Session info: chrome=98.0.4758.102) Build info: version: '4.1.2', revision: '9a5a329c5a' System info: host: 'PKKHICS06L1290', ip: '127.0.0.1', os.name: 'Windows 10', os.arch: 'amd64', os.version: '10.0', java.version: '16.0.1' Driver info: org.openqa.selenium.chrome.ChromeDriver Command: [1d3dff6db0554a1fd3a7286c6dcf4fea, get {url=https://opensource-demo.orangehrmlive.com/}] Capabilities {acceptInsecureCerts: false, browserName: chrome, browserVersion: 98.0.4758.102, chrome: {chromedriverVersion: 98.0.4758.102 (273bf7ac8c90..., userDataDir: C:\Users\FARHAN~1.HAS\AppData..., goog:chromeOptions: {debuggerAddress: localhost:64980}, javascriptEnabled: true, networkConnectionEnabled: false, pageLoadStrategy: normal, platform: WINDOWS, platformName: WINDOWS, proxy: Proxy(), se:cdp: ws://localhost:64980/devtoo..., se:cdpVersion: 98.0.4758.102, setWindowRect: true, strictFileInteractability: false, timeouts: {implicit: 0, pageLoad: 300000, script: 30000}, unhandledPromptBehavior: dismiss and notify, webauthn:extension:credBlob: true, webauthn:extension:largeBlob: true, webauthn:virtualAuthenticators: true} Session ID: 1d3dff6db0554a1fd3a7286c6dcf4fea</p> <p>at java.base/jdk.internal.reflect.NativeConstructorAccessorImpl.newInstance0(Native Method) at java.base/jdk.internal.reflect.NativeConstructorAccessorImpl.newInstance(NativeConstructorAccessorImpl.java:78) at java.base/jdk.internal.reflect.DelegatingConstructorAccessorImpl.newInstance(DelegatingConstructorAccessorImpl.java:45) at java.base/java.lang.reflect.Constructor.newInstanceWithCaller(Constructor.java:499) at java.base/java.lang.reflect.Constructor.newInstance(Constructor.java:480) at org.openqa.selenium.remote.codec.w3c.W3CHttpResponseCodec.createException(W3CHttpResponseCodec.java:200) at org.openqa.selenium.remote.codec.w3c.W3CHttpResponseCodec.decode(W3CHttpResponseCodec.java:133) at org.openqa.selenium.remote.codec.w3c.W3CHttpResponseCodec.decode(W3CHttpResponseCodec.java:53) at org.openqa.selenium.remote.HttpCommandExecutor.execute(HttpCommandExecutor.java:184) at org.openqa.selenium.remote.service.DriverCommandExecutor.invokeExecute(DriverCommandExecutor.java:167) at org.openqa.selenium.remote.service.DriverCommandExecutor.execute(DriverCommandExecutor.java:142) at org.openqa.selenium.remote.RemoteWebDriver.execute(RemoteWebDriver.java:558) at org.openqa.selenium.remote.RemoteWebDriver.get(RemoteWebDriver.java:327) at steps.Hooks.launchBrowser(Hooks.java:19)</p>	FAILED	1.493 s
1	Then enter username "Admin"	SKIPPED	0.000 s
2	Then enter password "admin123"	SKIPPED	0.000 s
3	And click on sign in button	SKIPPED	0.000 s
4	Then verify user is successfully login	SKIPPED	0.008 s
5	Then click on Recruitment Button	SKIPPED	0.002 s
6	Then verify user is on Recruitment Page	SKIPPED	0.000 s
7	Then Search Candidate By Name "farhan","hassan","naqvi"	SKIPPED	0.000 s
8	Then click on Search Button	SKIPPED	0.000 s
9	Then select record from grid	SKIPPED	0.001 s
10	Then change application status "Shortlist"	SKIPPED	0.001 s
11	Then click on shortlist button	SKIPPED	0.000 s
12	Then logout Application	SKIPPED	0.000 s

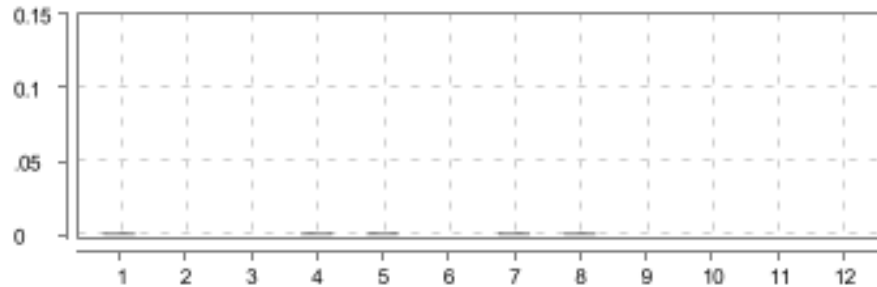

(S)- Edit Candidate Application

<div>FAILED</div> <div>DURATION - 1.727 s</div>			<div>Steps</div> <div>Total - 13</div> <div>Pass - 0</div> <div>Fail - 0</div> <div>Skip - 13</div>	
/ 10:24:04.331 AM // 10:24:06.058 AM /				
Recruitment page test case				
@Recruitment				

#	Step / Hook Details	Status	Duration
	BEFORE - steps.Hooks.launchBrowser() org.openqa.selenium.WebDriverException: unknown error: net::ERR_INTERNET_DISCONNECTED (Session info: chrome=98.0.4758.102) Build info: version: '4.1.2', revision: '9a5a329c5a' System info: host: 'PKKHICS06L1290', ip: '127.0.0.1', os.name: 'Windows 10', os.arch: 'amd64', os.version: '10.0', java.version: '16.0.1' Driver info: org.openqa.selenium.chrome.ChromeDriver Command: [1b539ab83689ac371e0b6d62281df51c, get {url=https://opensource-demo.orangehrmlive.com/}] Capabilities {acceptInsecureCerts: false, browserName: chrome, browserVersion: 98.0.4758.102, chrome: {chromedriverVersion: 98.0.4758.102 (273bf7ac8c90..., userDataDir: C:\Users\FARHAN~1.HAS\AppData..., goog:chromeOptions: {debuggerAddress: localhost:64997}, javascriptEnabled: true, networkConnectionEnabled: false, pageLoadStrategy: normal, platform: WINDOWS, platformName: WINDOWS, proxy: Proxy(), se:cdp: ws://localhost:64997/devtoo..., se:cdpVersion: 98.0.4758.102, setWindowRect: true, strictFileInteractability: false, timeouts: {implicit: 0, pageLoad: 300000, script: 30000}, unhandledPromptBehavior: dismiss and notify, webauthn:extension:credBlob: true, webauthn:extension:largeBlob: true, webauthn:virtualAuthenticators: true} Session ID: 1b539ab83689ac371e0b6d62281df51c at java.base/jdk.internal.reflect.NativeConstructorAccessorImpl.newInstance0(Native Method) at java.base/jdk.internal.reflect.NativeConstructorAccessorImpl.newInstance(NativeConstructorAccessorImpl.java:78) at java.base/jdk.internal.reflect.DelegatingConstructorAccessorImpl.newInstance(DelegatingConstructorAccessorImpl.java:45) at java.base/java.lang.reflect.Constructor.newInstanceWithCaller(Constructor.java:499) at java.base/java.lang.reflect.Constructor.newInstance(Constructor.java:480) at org.openqa.selenium.remote.codec.w3c.W3CHttpResponseCodec.createException(W3CHttpResponseCodec.java:200) at org.openqa.selenium.remote.codec.w3c.W3CHttpResponseCodec.decode(W3CHttpResponseCodec.java:133) at org.openqa.selenium.remote.codec.w3c.W3CHttpResponseCodec.decode(W3CHttpResponseCodec.java:53) at org.openqa.selenium.remote.HttpCommandExecutor.execute(HttpCommandExecutor.java:184) at org.openqa.selenium.remote.service.DriverCommandExecutor.invokeExecute(DriverCommandExecutor.java:167) at org.openqa.selenium.remote.service.DriverCommandExecutor.execute(DriverCommandExecutor.java:142) at org.openqa.selenium.remote.RemoteWebDriver.execute(RemoteWebDriver.java:558) at org.openqa.selenium.remote.RemoteWebDriver.get(RemoteWebDriver.java:327) at steps.Hooks.launchBrowser(Hooks.java:19)	FAILED	1.525 s
1	Then enter username "Admin"	SKIPPED	0.001 s
2	Then enter password "admin123"	SKIPPED	0.001 s
3	And click on sign in button	SKIPPED	0.000 s
4	Then verify user is successfully login	SKIPPED	0.001 s

#	Step / Hook Details	Status	Duration
5	Then click on Recruitment Button	SKIPPED	0.000 s
6	Then verify user is on Recruitment Page	SKIPPED	0.001 s
7	Then Search Candidate By Name "farhan","hassan","naqvi"	SKIPPED	0.000 s
8	Then click on Search Button	SKIPPED	0.000 s
9	Then select record from grid	SKIPPED	0.000 s
10	Then click on edit button	SKIPPED	0.000 s
11	Then edit the record	SKIPPED	0.001 s
12	Then click on save button	SKIPPED	0.000 s
13	Then logout Application	SKIPPED	0.000 s

(S)- Delete Candidate Record

<div>FAILED</div> <div>DURATION - 1.655 s</div>			<div>Steps</div> <div>Total - 12</div> <div>Pass - 0</div> <div>Fail - 0</div> <div>Skip - 12</div>	
/ 10:24:06.080 AM // 10:24:07.735 AM /				
Recruitment page test case				
@Recruitment				

#	Step / Hook Details	Status	Duration
	BEFORE - steps.Hooks.launchBrowser() org.openqa.selenium.WebDriverException: unknown error: net::ERR_INTERNET_DISCONNECTED (Session info: chrome=98.0.4758.102) Build info: version: '4.1.2', revision: '9a5a329c5a' System info: host: 'PKKHICS06L1290', ip: '127.0.0.1', os.name: 'Windows 10', os.arch: 'amd64', os.version: '10.0', java.version: '16.0.1' Driver info: org.openqa.selenium.chrome.ChromeDriver Command: [314bd6139de11911c6ffd1b79fa6ab44, get {url=https://opensource-demo.orangehrmlive.com/}] Capabilities {acceptInsecureCerts: false, browserName: chrome, browserVersion: 98.0.4758.102, chrome: {chromedriverVersion: 98.0.4758.102 (273bf7ac8c90..., userDataDir: C:\Users\FARHAN~1.HAS\AppData..., goog:chromeOptions: {debuggerAddress: localhost:65018}, javascriptEnabled: true, networkConnectionEnabled: false, pageLoadStrategy: normal, platform: WINDOWS, platformName: WINDOWS, proxy: Proxy(), se:cdp: ws://localhost:65018/devtoo..., se:cdpVersion: 98.0.4758.102, setWindowRect: true, strictFileInteractability: false, timeouts: {implicit: 0, pageLoad: 300000, script: 30000}, unhandledPromptBehavior: dismiss and notify, webauthn:extension:credBlob: true, webauthn:extension:largeBlob: true, webauthn:virtualAuthenticators: true} Session ID: 314bd6139de11911c6ffd1b79fa6ab44 at java.base/jdk.internal.reflect.NativeConstructorAccessorImpl.newInstance0(Native Method) at java.base/jdk.internal.reflect.NativeConstructorAccessorImpl.newInstance(NativeConstructorAccessorImpl.java:78) at java.base/jdk.internal.reflect.DelegatingConstructorAccessorImpl.newInstance(DelegatingConstructorAccessorImpl.java:45) at java.base/java.lang.reflect.Constructor.newInstanceWithCaller(Constructor.java:499) at java.base/java.lang.reflect.Constructor.newInstance(Constructor.java:480) at org.openqa.selenium.remote.codec.w3c.W3CHttpResponseCodec.createException(W3CHttpResponseCodec.java:200)	FAILED	1.485 s

#	Step / Hook Details	Status	Duration
	at org.openqa.selenium.remote.codec.w3c.W3CHttpResponseCodec.decode(W3CHttpResponseCodec.java:133) at org.openqa.selenium.remote.codec.w3c.W3CHttpResponseCodec.decode(W3CHttpResponseCodec.java:53) at org.openqa.selenium.remote.HttpCommandExecutor.execute(HttpCommandExecutor.java:184) at org.openqa.selenium.remote.service.DriverCommandExecutor.invokeExecute(DriverCommandExecutor.java:167) at org.openqa.selenium.remote.service.DriverCommandExecutor.execute(DriverCommandExecutor.java:142) at org.openqa.selenium.remote.RemoteWebDriver.execute(RemoteWebDriver.java:558) at org.openqa.selenium.remote.RemoteWebDriver.get(RemoteWebDriver.java:327) at steps.Hooks.launchBrowser(Hooks.java:19)		
1	Then enter username "Admin"	SKIPPED	0.001 s
2	Then enter password "admin123"	SKIPPED	0.000 s
3	And click on sign in button	SKIPPED	0.000 s
4	Then verify user is successfully login	SKIPPED	0.001 s
5	Then click on Recruitment Button	SKIPPED	0.001 s
6	Then verify user is on Recruitment Page	SKIPPED	0.000 s
7	Then Search Candidate By Name "farhan","hassan","naqvi"	SKIPPED	0.001 s
8	Then click on Search Button	SKIPPED	0.001 s
9	Then select record to delete	SKIPPED	0.000 s
10	Then click on delete button	SKIPPED	0.000 s
11	Then click on Ok button on delete Popup	SKIPPED	0.000 s
12	Then logout Application	SKIPPED	0.000 s