

EXECUTIVE OVERVIEW

San Martin Performance

Region

All

Products Category

All

Week of Month

All

Total Revenue

\$39.20M

Total Cost

\$28.07M

Total Profit

\$11.13M

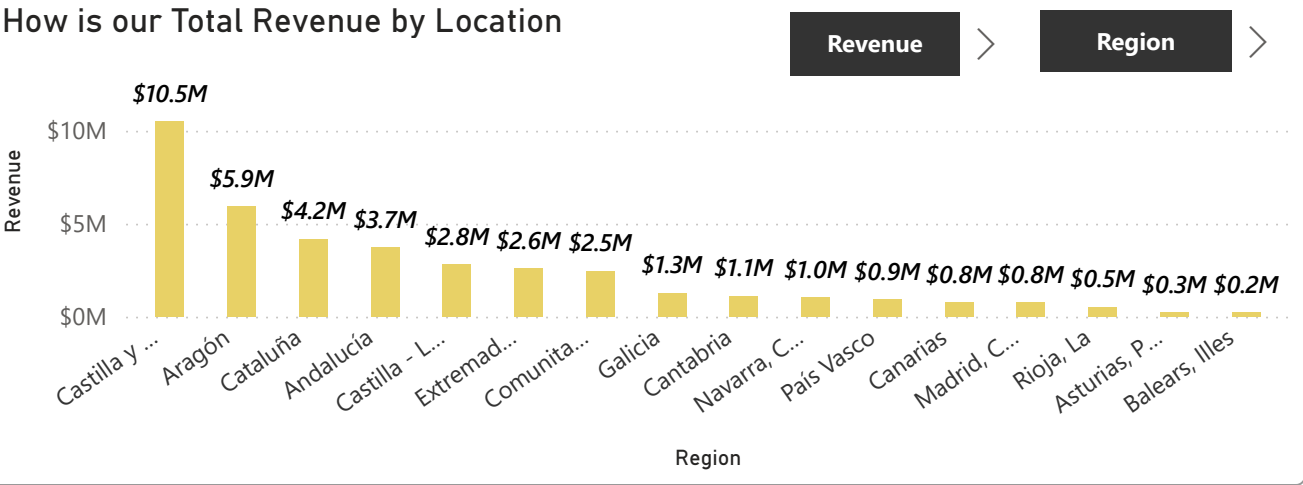
Profit %

39.65%

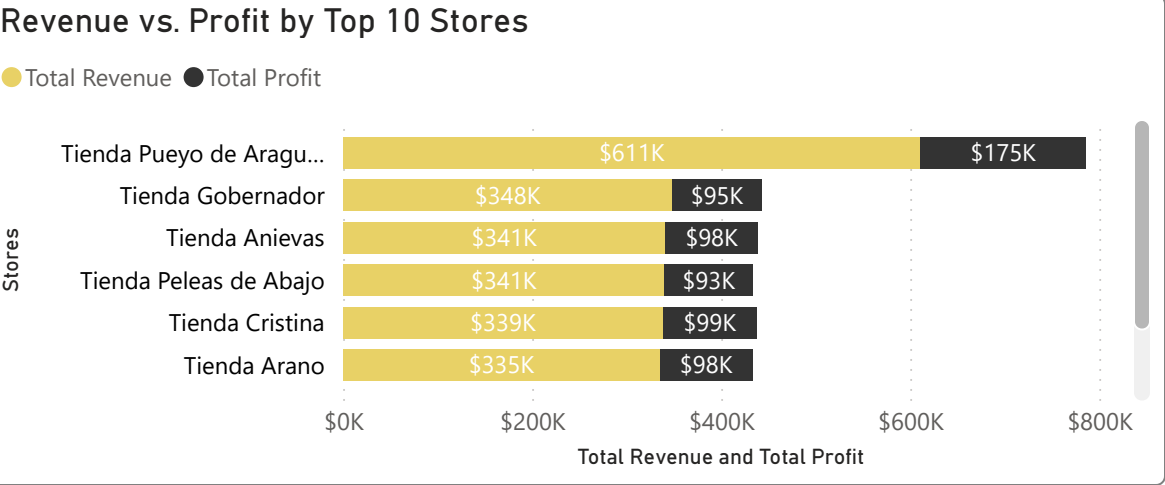
Total Invoice

14K

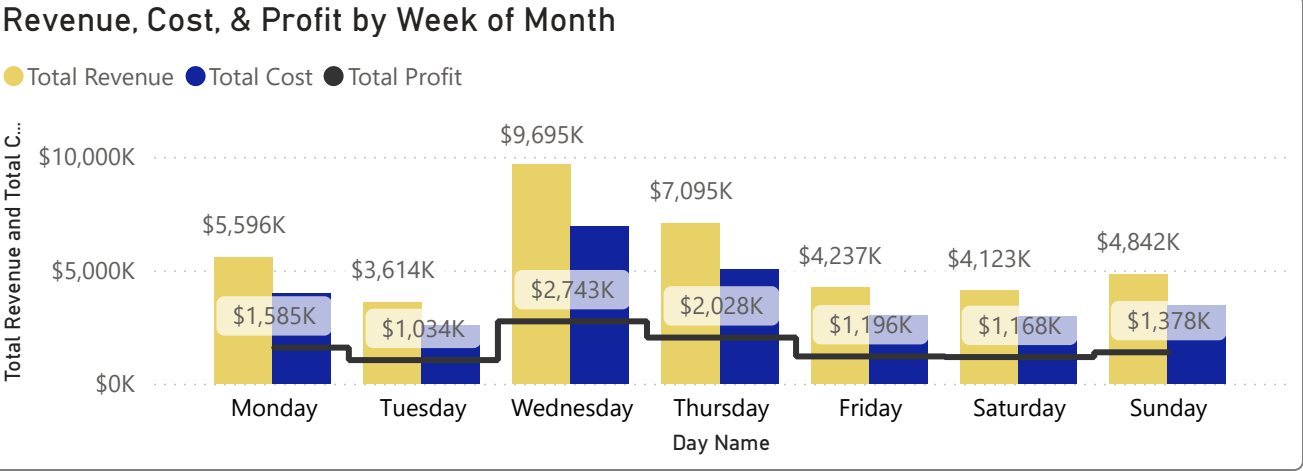
How is our Total Revenue by Location



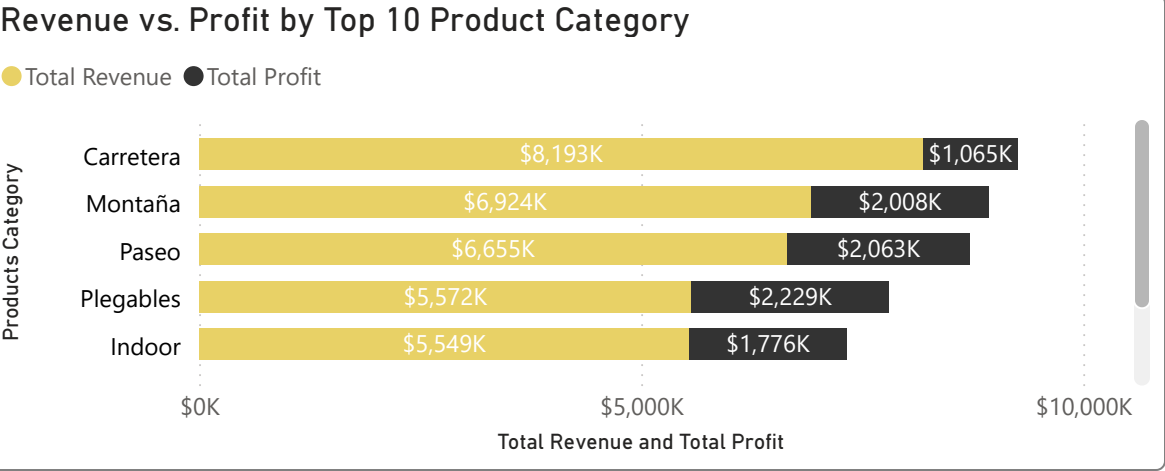
Revenue vs. Profit by Top 10 Stores



Revenue, Cost, & Profit by Week of Month



Revenue vs. Profit by Top 10 Product Category



GEOGRAPHIC OVERVIEW

San Martin Performance

Region

All

Products Category

All

Week of Month

All

Total Revenue

\$39.20M

Total Cost

\$28.07M

Total Profit

\$11.13M




Profit %

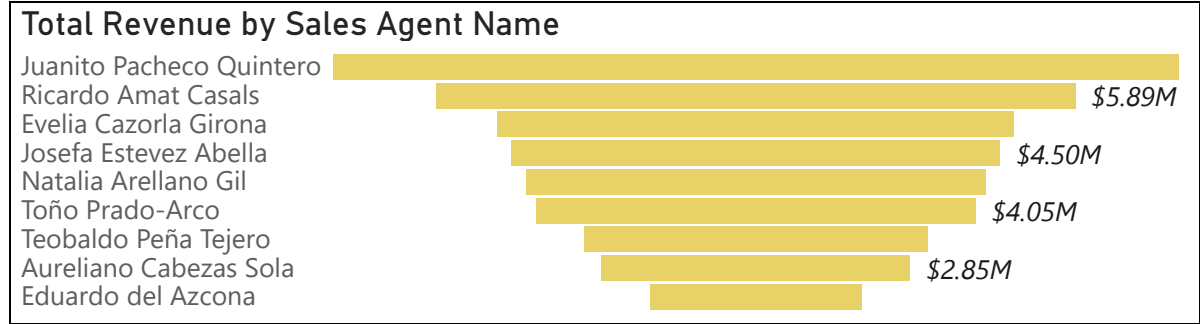
39.65%

Total Invoice

14K

Leadership for Jan-2021 | Top 3 Sales Agent

# Rank	Photo	Name	Revenue	Profit
1		Juanito Pacheco Quintero	\$77,95,632.23	\$22,08,681.17
2		Ricardo Amat Casals	\$58,90,232.38	\$16,67,330.66
3		Evelia Cazorla Girona	\$47,62,350.45	\$13,32,926.06



Revenue vs. Profit by Sales Agent

Photo	Name	Revenue	Profit	Profit %
	Evelia Cazorla Girona	\$47,62,350.45	\$13,32,926.06	↓ 38.87%
	Teobaldo Peña Tejero	\$31,66,977.62	\$9,13,617.66	↑ 40.54%
	Toño Prado-Arco	\$40,50,928.40	\$11,53,281.26	→ 39.80%
	Juanito Pacheco Quintero	\$77,95,632.23	\$22,08,681.17	↘ 39.53%
	Josefa Estevez Abella	\$45,03,907.05	\$12,90,823.79	↗ 40.17%
	Eduardo del Azcona	\$10,50,026.04	\$5,66,022.22	↑ 10.06%