

PAKISTAN  
STOCK EXCHANGE  
LIMITED

(Formerly Karachi Stock Exchange Limited)

Pakistan Stock Exchange Limited

CLOSING RATE SUMMARY

From : 09:30\_AM\_TO\_04:15\_PM

Monday May 08,2023

PageNo: 1


Flu No:085/2023

P. Vol.: 178164179 P.KSE100 Ind: 42241.98 P.KSE 30 Ind: 15407.93 Plus : 80

C. Vol.: 179050431 C.KSE100 Ind: 41829.49 C.KSE 30 Ind: 15114.81 Minus: 236

Total 340 Net Change : -412.49 Net Change : -293.12 Equal: 24

Company Name	Turnover	Prv.Rate	Open	Rate	Highest	Lowest	Last Rate	Diff.
***CLOSE - END MUTUAL FUND***								
HGFA	HBL Growth Fund	31000	4.00	4	4.00	3.50	3.72	-0.28
HIFA	HBL Invest Fund	10000	1.50	1.43	1.50	1.43	1.50	0.00
***MODARABAS***								
ARM	Allied Rent.	500	27.60	-	27.60	27.60	27.60	0.00
FECM	Elite Cap.Mod	8500	2.50	2.45	3.10	2.45	3.10	0.60
FFLM	1st.Fid.Leasing	3500	1.81	1.82	1.82	1.81	1.81	0.00
FHAM	Habib Modaraba	8500	7.14	7.25	7.25	7.11	7.11	-0.03
FPJM	Punjab Mod	1000	1.22	1.23	1.23	1.23	1.23	0.01
FTMM	F.Treet Manuf	3000	8.00	7.9	7.90	7.70	7.70	-0.30
FUDLM	U.D.L.Modaraba	6000	5.00	5	5.00	4.96	4.96	-0.04
MODAM	Mod.Al-Mali	47500	3.99	3.9	4.11	3.71	3.92	-0.07
OLPM	OLP Modaraba	7000	11.55	11.6	11.80	11.50	11.50	-0.05
PMI	Prud Mod.1st	1500	1.35	1.36	1.40	1.36	1.38	0.03
TRSM	Trust Modaraba	2000	1.42	1.55	1.55	1.50	1.50	0.08
UCAPM	Unicap Modaraba	3500	1.71	1.7	1.70	1.70	1.70	-0.01
***LEASING COMPANIES***								
PGLC	Pak Gulf Leasin	3500	6.64	7.6	7.60	5.75	6.25	-0.39
***INV. BANKS / INV. COS. / SECURITIES COS.***								
786	786 Invest Ltd	1000	5.14	5.19	5.19	5.19	5.19	0.05
AHL	Arif Habib Ltd.	40000	32.50	32.05	32.50	32.00	32.25	-0.25
AKDSL	AKD Securites L	3500	18.50	17.51	18.50	17.25	17.99	-0.51
CYAN	Cyan Limited	10500	18.50	18.16	18.60	18.15	18.15	-0.35
DAWH	Dawood HerculesXD	9000	102.21	102.2	103.39	99.50	100.79	-1.42
DEL	Dawood Equities	4500	4.10	4.1	4.20	3.95	4.18	0.08
EFGH	EFG Hermes Pak	500	13.15	12.25	12.25	12.25	12.25	-0.90
ESBL	Escorts Bank	10500	3.68	3.6	3.67	3.41	3.61	-0.07
FDIBL	Ist.Dawood Bank	39000	1.62	1.66	1.66	1.51	1.57	-0.05
FNEL	F. Nat.Equities	708500	3.64	3.74	3.93	3.64	3.70	0.06
ICIBL	Invest Bank	155500	1.04	1.02	1.07	1.00	1.01	-0.03
JSCL	Jah.Sidd. Co.	2657500	11.02	10.77	11.00	10.49	10.69	-0.33
JSCLPSA	JahangirSidd(Pref)	4000	7.00	7	7.00	7.00	7.00	0.00
JSGCL	JS Global Cap.	0	251.72	-	0.00	0.00	244.64	-7.08
MCBAH	MCB-ARIF Habib	12000	21.75	21.35	21.35	21.00	21.00	-0.75
OLPL	OLP FinancialXD	820000	19.97	19.1	19.97	18.86	18.89	-1.08
PSX	Pak Stock Exchange	77500	7.87	7.76	7.99	7.60	7.80	-0.07
TSBL	Trust Brokerage	500	13.01	12.1	12.10	12.10	12.10	-0.91
***COMMERCIAL BANKS***								
ABL	Allied Bank LtdXD	11000	65.40	66.2	66.20	65.00	65.00	-0.40
AKBL	Askari BankXB	133000	15.40	15.4	15.48	15.30	15.39	-0.01
BAFL	Bank Al-Falah	3914404	31.02	31.34	31.34	30.70	30.74	-0.28
BAHL	Bank AL-Habib	1056546	47.30	47.3	48.50	47.30	47.98	0.68
BIPL	Bankislami Pak.	2345361	15.66	15.75	15.77	15.31	15.38	-0.28
BOK	Bank Of Khyber	500	13.00	12.75	12.75	12.75	12.75	-0.25
BOP	B.O.Punjab	888000	3.92	3.85	3.92	3.84	3.84	-0.08
FABL	Faysal Bank	1274926	24.10	24.18	24.25	23.60	23.91	-0.19
HBL	Habib BankXD	2168371	76.96	77.01	77.79	76.01	76.43	-0.53
HMB	Habib Metropol.	3141500	30.43	30.4	32.70	30.40	31.56	1.13
JSBL	JS Bank Ltd	315000	4.67	4.7	4.74	4.50	4.67	0.00
MCB	MCB Bank LtdXD	804680	115.97	115.97	118.00	114.50	115.45	-0.52
MEBL	Meezan BankXD	360532	98.33	98.33	98.80	97.30	97.95	-0.38
NBP	National BankXD	151500	21.47	21.5	21.50	20.81	21.07	-0.40
SBL	Samba Bank	0	7.50	-	0.00	0.00	7.49	-0.01



PAKISTAN  
STOCK EXCHANGE  
LIMITED  
(Formerly Karachi Stock Exchange Limited)

Pakistan Stock Exchange Limited

CLOSING RATE SUMMARY

From : 09:30\_AM\_TO\_04:15\_PM

MondayMay08,2023

PageNo:2

Flu No:085/2023

P. Vol.:178164179P.KSE100 Ind:42241.98P.KSE 30 Ind:15407.93Plus:80

C. Vol.:179050431C.KSE100 Ind:41829.49C.KSE 30 Ind:15114.81Minus:236

Total340Net Change:-412.49Net Change:-293.12Equal:24

Company Name	Turnover	Prv.Rate	Open Rate	Highest	Lowest	Last Rate	Diff.
--------------	----------	----------	-----------	---------	--------	-----------	-------

\*\*\*COMMERCIAL BANKS\*\*\*

SCBPLSt.Chart.Bank850020.5320.6520.9920.6520.700.17

SILKSilk Bank Ltd43675001.141.141.141.081.09-0.05

SMBLSummit Bank5150002.012.052.082.002.030.02

SNBLSoneri Bank Ltd395009.549.59.509.509.50-0.04

UBLUnited Bank981364129.72130.8130.80128.10128.44-1.28

\*\*\*INSURANCE\*\*\*

AGICAsk.Gen.Insur.XD150014.9714.8514.8514.8514.85-0.12

AICLAdamjee Ins.XD1250022.4822.2522.4622.1622.45-0.03

ALACAskari Life Ass5005.496.46.406.406.400.91

ALIFEAdamjee Life As50015.0014.414.4014.4014.40-0.60

CENICentury Ins.XD100017.2016.117.2016.1016.10-1.10

CSILCres.Star Ins.875001.391.191.321.111.25-0.14

EFUGEFU General450087.0086.9992.0086.9988.821.82

EFULEFU Life Assr1700185.00188188.00185.00187.902.90

HICLHabib Ins.245005.916.016.015.835.90-0.01

IGIHLIGI HoldingsXD3860092.8792.793.0091.2592.00-0.87

IGILIGI Life Ins20009.128.68.608.528.52-0.60

JGICLJubilee Gen.InsXD250030.002828.0028.0028.00-2.00

JLICLJubile Life Ins3000113.15112.1113.01110.51110.88-2.27

PAKRIPak ReinsuranceXD1300006.406.396.456.306.35-0.05

PINLPremier Ins.25005.815.95.905.905.900.09

RICLReliance Ins.XDXB75007.218.188.187.107.10-0.11

SHNIShaheen Ins.115003.2833.153.003.01-0.27

TPLITPL Insurance3450020.4220.0320.5920.0020.30-0.12

UNICUnited InsuranceXD470009.809.89.909.709.860.06

UVICUniversal Ins.65003.013.023.443.003.110.10

\*\*\*REAL ESTATE INVESTMENT TRUST\*\*\*

DCRDolmen City15850013.6813.8913.8913.6013.65-0.03

GRRGlobe Residency50009.789.799.809.799.800.02

\*\*\*TEXTILE SPINNING\*\*\*

ASTMAsim Textile20005.895.55.505.505.50-0.39

CCMCrescent Cotton3350031.2933.633.6029.0029.00-2.29

CTMColony Tex.Mills Lt105002.272.272.282.252.26-0.01

DATMData Textile10355003.313.333.603.173.410.10

DFSMDewan Farooque Sp.2930002.702.72.882.602.850.15

DSILD.S. Ind. Ltd.910002.182.12.192.012.05-0.13

ELCMElahi Cotton50086.0079.5579.5579.5579.55-6.45

ELSMEllcot Spinning10087.01-87.0187.0187.010.00

IDYMIndus Dyeing2200119.51119.99120.49116.00119.13-0.38

JDMTJanana D Mal150036.0034.1538.7034.1538.702.70

KOSMKohinoor Spining1535002.322.312.422.302.340.02

NAGCNagina Cotton50057.3753.6553.6553.6553.65-3.72

PRETPremium Tex.0534.90-0.000.00519.76-15.14

SAIFSaif Textile1845008.457.877.877.457.45-1.00

SERTService Ind Tex5006.757.27.207.207.200.45

SHCMShadman Cotton100014.4913.4113.4113.4113.41-1.08

SNAISana Ind.047.80-0.000.0047.75-0.05

SSMLSaritow Spinning165003.823.863.883.853.880.06

TATMTata Textile300060.006161.0061.0061.001.00

\*\*\*TEXTILE WEAVING\*\*\*

STJTShahtaj Textile150095.1398.698.6089.0093.59-1.54

YOUWYousuf Weaving1340003.233.253.253.203.21-0.02



Pakistan Stock Exchange Limited

CLOSING RATE SUMMARY

From : 09:30\_AM\_TO\_04:15\_PM

PageNo: 3

Monday May 08,2023

Flu No:085/2023

P. Vol.:	178164179	P.KSE100 Ind:	42241.98	P.KSE 30 Ind:	15407.93	Plus :	80
C. Vol.:	179050431	C.KSE100 Ind:	41829.49	C.KSE 30 Ind:	15114.81	Minus:	236
Total	340	Net Change :	-412.49	Net Change :	-293.12	Equal:	24

Company Name	Turnover	Prv.Rate	Open	Rate	Highest	Lowest	Last	Rate	Diff.
--------------	----------	----------	------	------	---------	--------	------	------	-------

\*\*\*TEXTILE COMPOSITE\*\*\*

AEL	AEL Textile Ltd	23500	11.50	12.2	12.20	11.00	11.75	0.25
ANL	Azgard Nine	195791	6.81	6.67	6.90	6.60	6.69	-0.12
BHAT	Bhanero Tex.	350	1143.50	1229	1229.00	1058.00	1200.00	56.50
BTL	Blessed Tex.	100	329.99	315.01	315.01	315.01	315.01	-14.98
CRTM	Crescent Tex.	221000	12.20	12.05	13.20	12.00	13.15	0.95
GATM	Gul Ahmed	296659	20.14	20.59	20.60	19.76	19.88	-0.26
HUSI	Hussain Industries	2000	12.80	12.76	12.76	12.51	12.51	-0.29
ILP	Interloop Ltd.	137834	50.31	50.31	50.79	49.61	49.76	-0.55
KHYT	Khyber Textile	500	772.00	714.1	775.00	714.10	770.00	-2.00
KOIL	Kohinoor Ind.	10500	7.00	6.8	7.00	6.80	6.80	-0.20
KTML	Kohinoor Textile	20000	54.03	54	54.00	53.02	53.02	-1.01
NCL	Nishat (Chun.)	127234	21.41	21.41	21.51	21.00	21.08	-0.33
NML	Nishat Mills Ltd	424871	56.53	56.2	56.70	55.50	55.57	-0.96
QUET	Quetta Textile	97500	15.37	15.75	15.75	15.75	15.75	0.38
REDCO	Redco Textile	3000	5.44	5.58	5.58	5.00	5.30	-0.14
REWM	Reliance Weaving	16000	75.95	75.1	78.00	75.00	77.64	1.69
SAPT	Sapphire Tex.	20	1149.99	1119	1119.00	1119.00	1149.99	0.00
SFL	Sapphire Fiber	100	1000.00	1010	1010.00	1010.00	1010.00	10.00
SURC	Suraj Cotton	100	85.15	88	88.00	88.00	85.15	0.00
TOWL	Towellers LimitedXI	40400	150.85	149.02	153.49	149.02	151.01	0.16
ZAHID	ZahidJee Tex.	10000	24.00	24	24.50	24.00	24.00	0.00

\*\*\*WOOLLEN\*\*\*

BNWM	Bannu Woollen	27500	22.70	22.1	23.49	21.55	22.85	0.15
------	---------------	-------	-------	------	-------	-------	-------	------

\*\*\*SYNTHETIC & RAYON\*\*\*


IBFL	Ibrahim Fibres	300	250.00	240	250.00	240.00	246.33	-3.67
IMAGE	Image Pakistan	526500	11.87	11.72	11.87	11.25	11.35	-0.52
PSYL	Pak Synthetics	500	40.00	37	37.00	37.00	37.00	-3.00
RUPL	Rupali Polyester	2500	19.00	18.9	18.90	18.75	18.75	-0.25

\*\*\*SUGAR & ALLIED INDUSTRIES\*\*\*

ADAMS	Adam Sugar	21000	26.01	27	27.00	27.00	27.00	0.99
AGSML	Abdullah Shah	13500	5.68	5.6	5.60	5.35	5.60	-0.08
HABSM	Habib Sugar	2000	32.25	32.06	33.00	32.06	33.00	0.75
HRPL	Habib Rice Prod	2000	35.94	33.51	34.99	33.51	34.50	-1.44
JSML	Jauharabad Sug	500	13.85	13.5	13.50	13.50	13.50	-0.35
MIRKS	Mirpurkhas Sugar	100	135.00	135	135.00	135.00	135.00	0.00
MRNS	Mehran Sugar	2500	41.60	41	41.50	41.00	41.50	-0.10
NONS	Noon Sugar	5000	49.15	47.5	47.50	46.50	46.50	-2.65
SHSML	Shahmurad Sugar	1300	181.23	167.65	167.65	167.65	167.65	-13.58

\*\*\*CEMENT\*\*\*

ACPL	Attock Cement	93000	75.84	74	74.60	73.50	73.50	-2.34
BWCL	Bestway Cement	13500	147.75	147.51	149.00	145.01	145.89	-1.86
CHCC	Cherat Cement	578621	121.92	121.99	121.99	118.25	118.70	-3.22
DCL	Dewan Cement	377000	4.71	4.69	4.73	4.60	4.61	-0.10
DGKC	D.G.K.Cement	2005465	49.53	49.51	49.69	47.49	47.59	-1.94
FCCL	Fauji Cement	1516500	12.28	12.13	12.25	11.87	11.99	-0.29
FECTC	Fecto Cement	9500	16.00	16	16.00	15.01	15.50	-0.50
FLYNG	Flying Cement	669000	6.00	6.01	6.02	5.90	5.94	-0.06
GWLC	Gharibwal Cement	41000	17.06	17.63	17.63	16.35	16.51	-0.55
KOHC	Kohat Cement	67712	151.87	152	152.00	147.00	147.82	-4.05
LUCK	Lucky Cement	296957	455.40	455.3	457.98	446.00	447.06	-8.34
MLCF	Maple Leaf	5639044	28.62	28.72	28.78	27.83	27.90	-0.72
PIOC	Pioneer Cement	939417	79.86	79.52	80.50	78.71	79.02	-0.84



PAKISTAN  
STOCK EXCHANGE  
LIMITED  
(Formerly Karachi Stock Exchange Limited)

Pakistan Stock Exchange Limited

CLOSING RATE SUMMARY

From : 09:30\_AM\_TO\_04:15\_PM

MondayMay08,2023

PageNo:4

Flu No:085/2023

P. Vol.:178164179P.KSE100 Ind:42241.98P.KSE 30 Ind:15407.93Plus:80

C. Vol.:179050431C.KSE100 Ind:41829.49C.KSE 30 Ind:15114.81Minus:236

Total340Net Change:-412.49Net Change:-293.12Equal:24

Company Name	Turnover	Prv.Rate	Open	Rate	Highest	Lowest	Last	Rate	Diff.
--------------	----------	----------	------	------	---------	--------	------	------	-------

\*\*\*CEMENT\*\*\*

POWERPower Cement1270004.384.54.504.314.32-0.06

SMCPLSafe Mix Con.Lt600013.9913.2513.5013.0313.03-0.96

THCCLThatta Cement6000011.7711.5711.7711.1211.47-0.30

\*\*\*PROPERTY\*\*\*

JVDCJavedan Corp.200040.5038.540.9938.5040.990.49

TPLPTPL Properties1975335414.0614.0514.1013.0113.13-0.93

\*\*\*TOBACCO\*\*\*

KHTCKhyber Tobacco18500487.02494500.00488.00492.865.84

PAKTPak Tobacco700660.70670695.00670.00691.0030.30

PMPKPhilip Morris Pak.400273.70280280.00273.70273.700.00

\*\*\*REFINERY\*\*\*

ATRLAttock Refinery1152031170.00170.25173.49169.71170.190.19

CNERGYCnergyico PK29967883.483.513.553.463.480.00

NRLNational Refinery518438157.09157.75162.00156.00156.53-0.56

PRLPak Refinery1136778614.0014.0114.6414.0114.160.16

\*\*\*POWER GENERATION & DISTRIBUTION\*\*\*

ALTNAltern Energy200014.5314.614.6014.5514.550.02

EPQLEngro Powergen13300024.4424.5424.5924.4024.41-0.03

HUBCHub Power Co.XD222835070.9372.0672.5570.5170.81-0.12

KAPCOKot Addu Power103469023.7723.7523.9723.5523.61-0.16

KELK-Electric Ltd.25389061.991.992.001.931.98-0.01

KOHEKohinoor EnergyXD4400031.5031.531.6831.4031.680.18

LPLLalpir Power15300013.2913.3513.6413.3513.450.16

NCPLNishat ChunPow147600015.0115.1315.5015.0815.180.17

NPLNishat Power24071117.3817.4917.5417.2517.36-0.02

PKGPPakgen Power1850035.5035.535.5035.5035.500.00

SGPLS.G.Power300006.3966.906.006.730.34

SPWLSaif Power Ltd.16500018.2018.0518.2518.0018.15-0.05

TSPLTri-Star Power16050010.1510.9811.1510.9811.151.00

\*\*\*OIL & GAS MARKETING COMPANIES\*\*\*

APLAttock Petroleum7978300.94300.02302.00299.00299.46-1.48

HTLHI-Tech Lub.21550023.2623.223.2322.4922.58-0.68

OBOYOilboy Energy L6555006.176.067.006.066.340.17

PSOP.S.O.417587113.96114.01114.60112.55112.73-1.23

SHELLShell Pakistan27360074.4274.676.7474.0275.070.65

SNGPSui North Gas406518343.4243.5243.7542.0642.25-1.17

SSGCSui South Gas198570610.881111.1010.4010.50-0.38

\*\*\*OIL & GAS EXPLORATION COMPANIES\*\*\*

MARIMari Petroleum135851574.4715801583.001560.001560.32-14.15

OGDCOil & Gas Dev.XD396953784.3784.7984.9081.6082.09-2.28

POLPak Oilfields86079403.70404.89406.00402.33404.010.31

PPLPak Petroleum156777764.7765.0965.1563.0163.29-1.48

\*\*\*ENGINEERING\*\*\*

AGHAgha Steel Ind.38600011.6911.6711.6711.3211.57-0.12

ASLAisha Steel Mill67198686.306.46.405.885.90-0.40

ASTLAmreli Steels29885118.0818.2518.2517.5517.71-0.37

BCLBolan Casting1800035.163535.7633.6033.80-1.36

BECOBeco Steel Ltd30008.308.268.268.258.25-0.05

CSAPCrescent Steel2250027.9527.0527.9925.8627.45-0.50



Pakistan Stock Exchange Limited

CLOSING RATE SUMMARY

From : 09:30\_AM\_TO\_04:15\_PM

PageNo: 5  
Flu No:085/2023

Monday May 08,2023

P. Vol.:	178164179	P.KSE100 Ind:	42241.98	P.KSE 30 Ind:	15407.93	Plus :	80
C. Vol.:	179050431	C.KSE100 Ind:	41829.49	C.KSE 30 Ind:	15114.81	Minus:	236
Total	340	Net Change :	-412.49	Net Change :	-293.12	Equal:	24

Company Name	Turnover	Prv.Rate	Open	Rate	Highest	Lowest	Last	Rate	Diff.
--------------	----------	----------	------	------	---------	--------	------	------	-------

\*\*\*ENGINEERING\*\*\*

INIL	Int. Ind.Ltd.	72366	78.50	78.75	78.80	76.00	77.66	-0.84
ISL	Inter.Steel Ltd	446430	44.19	44	44.30	42.50	43.06	-1.13
ITTEFAQ	Ittefaq Iron Ind	48500	5.35	5.18	5.35	5.10	5.20	-0.15
KSBP	K.S.B.Pumps	1600	103.33	103	103.00	100.20	100.76	-2.57
MSCL	Metro Steel	45500	32.37	34.75	34.75	34.75	34.75	2.38
MUGHAL	Mughal Iron	276987	52.06	52.3	52.50	50.11	50.41	-1.65

\*\*\*AUTOMOBILE ASSEMBLER\*\*\*

AGTL	AL-Ghazi Tractors	2300	264.33	263.98	264.00	259.00	263.50	-0.83
ATLH	Atlas Honda Ltd	600	271.50	277.5	277.50	272.50	272.50	1.00
DFML	Dewan Motors	717000	11.02	11.02	11.06	10.37	10.54	-0.48
GHNI	Ghandhara Ind.	81022	88.47	88	89.00	86.50	87.56	-0.91
GHNL	Ghand Nissan	17328	34.87	35.65	35.65	34.43	34.62	-0.25
HCAR	Honda Atlas Cars	22856	109.51	110.44	110.44	108.50	108.72	-0.79
HINO	Hinopak Motor	300	189.44	189.44	189.44	189.00	189.22	-0.22
INDU	Indus Motor CoXD	2874	902.29	900	915.80	891.51	901.03	-1.26
MTL	Millat Tractors	27381	518.00	520	520.00	513.50	514.20	-3.80
PSMC	Pak Suzuki	127094	104.02	104.97	104.97	101.50	103.68	-0.34
SAZEW	Sazgar Eng	423000	51.31	51.3	53.44	50.26	52.40	1.09

\*\*\*AUTOMOBILE PARTS & ACCESSORIES\*\*\*

AGIL	Agriautos Ind.	500	58.38	58.4	58.40	58.40	58.40	0.02
ATBA	Atlas BatteryXD	35600	187.95	185.69	187.00	185.00	185.21	-2.74
EXIDE	Exide (PAK)	900	232.44	224	231.99	224.00	227.00	-5.44
GTYR	Ghandhara Tyre	25000	24.88	24.72	24.72	24.00	24.15	-0.73
LOADS	Loads Limited	242500	6.75	6.75	6.80	6.56	6.63	-0.12
PTL	Panther Tyres Ltd.	1027000	20.36	20.4	21.15	20.40	20.83	0.47
THALL	Thal Limited	100	168.63	167.98	167.98	167.98	168.63	0.00

\*\*\*CABLE & ELECTRICAL GOODS\*\*\*

EMCO	EMCO Industries	29500	27.20	26	26.00	25.16	25.20	-2.00
PAEL	Pak Elektron	2012251	10.67	10.78	10.78	10.25	10.29	-0.38
PCAL	Pakistan Cables	2400	96.06	96.06	96.06	95.00	95.00	-1.06
WAVES	Waves Corp Ltd.	2975500	7.72	7.78	7.78	7.10	7.29	-0.43
WHALE	Waves Home Appl	560500	5.52	5.53	5.54	5.17	5.21	-0.31

\*\*\*TRANSPORT\*\*\*

CLVL	Cordoba Logist	57000	5.96	5.55	5.59	5.38	5.41	-0.55
PIAA	P.I.A.C.(A)	375000	3.46	3.38	3.49	3.36	3.38	-0.08
PIAB	P.I.A.C.(B)	1000	76.16	-	76.16	76.16	76.16	0.00
PIBTL	Pak Int.Bulk	528500	3.87	3.89	3.95	3.83	3.87	0.00
PICT	Pak.Int.Cont.	17900	153.40	152.5	153.20	151.53	151.62	-1.78
PNSC	P.N.S.C	40500	128.10	128.6	129.00	125.00	125.51	-2.59

\*\*\*TECHNOLOGY & COMMUNICATION\*\*\*

AIRLINK	Air Link Commun	5141500	19.49	19.5	19.90	19.00	19.08	-0.41
AVN	Avanceon Ltd	1110875	64.44	64.5	65.20	63.20	63.45	-0.99
HUMNL	Hum Network	790000	5.54	5.51	5.56	5.35	5.40	-0.14
MDTL	Media Times Ltd	117000	1.83	1.8	1.85	1.75	1.84	0.01
NETSOL	Netsol Tech.	255824	77.65	77.51	78.25	75.46	75.77	-1.88
OCTOPUS	Octopus Digital	742000	50.46	50.78	52.50	50.50	51.18	0.72
PTC	P.T.C.L.	259000	6.11	6.19	6.19	6.05	6.12	0.01
SYS	Systems Limited	219468	442.26	441.32	443.89	431.00	431.73	-10.53
TELE	Telecard Limited	3090486	7.64	7.64	7.68	7.15	7.21	-0.43
TPL	TPL Corp Ltd	633500	6.10	6.23	6.23	5.80	5.81	-0.29
TPLT	TPL Trakker Ltd	19500	8.73	8.47	8.93	8.47	8.83	0.10





**Pakistan Stock Exchange Limited**

## CLOSING RATE SUMMARY

**From : 09:30\_AM\_TO\_04:15\_PM**

PageNo: 6

Flu No:085/2023

P. Vol.:	178164179	P.KSE100 Ind:	42241.98	P.KSE 30 Ind:	15407.93	Plus :	80
C. Vol.:	179050431	C.KSE100 Ind:	41829.49	C.KSE 30 Ind:	15114.81	Minus:	236
Total	340	Net Change :	-412.49	Net Change :	-293.12	Equal:	24

Company Name	Turnover	Prv.Rate	Open Rate	Highest	Lowest	Last Rate	Diff.
--------------	----------	----------	-----------	---------	--------	-----------	-------

\*\*\*TECHNOLOGY & COMMUNICATION\*\*\*

TRG	TRG Pak Ltd	1558043	107.68	107.51	108.38	103.60	104.26	-3.42
WTL	WorldCall Telecom	20924808	1.21	1.21	1.22	1.19	1.20	-0.01

\*\*\*FERTILIZER\*\*\*

AHCL	Arif Habib Corp	101500	28.98	28.01	28.98	27.00	27.02	-1.96
EFERT	Engro Fert.	1756505	86.95	87.34	88.00	86.80	87.00	0.05
ENGRO	Engro CorpXD	245591	270.08	270.9	270.90	266.70	267.14	-2.94
FATIMA	Fatima Fert.XD	25597	28.55	28.44	28.74	27.90	28.23	-0.32
FFBL	Fauji Fert Bin	241500	12.27	12.21	12.35	12.13	12.16	-0.11
FFC	Fauji Fert.XD	1067823	99.23	99.84	100.50	99.23	99.99	0.76

\*\*\*PHARMACEUTICALS\*\*\*

ABOT	Abbott Lab.	650	400.00	397.06	397.06	390.01	391.56	-8.44
AGP	AGP LimitedXD	321199	56.00	54.2	55.99	53.80	53.83	-2.17
CPHL	Citi Pharma Ltd	212229	25.41	25.6	25.64	24.70	24.81	-0.60
FEROZ	Ferozsons (Lab)	11200	145.04	145	145.00	140.00	140.25	-4.79
GLAXO	GlaxoSmithKline	188100	78.42	77.3	80.85	78.00	79.89	1.47
HALEON	Haleon Pakistan	3100	140.00	140	140.00	137.00	138.50	-1.50
HINOON	Highnoon (Lab)XDXB	3450	433.11	435	438.00	432.50	436.85	3.74
IBLHL	IBL HealthCare	83500	34.16	34.3	34.30	33.70	33.80	-0.36
MACTER	Macter Int. Ltd	400	79.00	80	84.01	80.00	82.00	3.00
SEARL	The Searle Co.	438656	52.41	52.5	52.70	51.20	51.44	-0.97

\*\*\*CHEMICAL\*\*\*

AGL	Agritech Limited	2369500	4.70	4.73	5.24	4.65	4.98	0.28
ARPL	Archroma Pak	9650	475.50	475.5	485.10	470.00	470.04	-5.46
BERG	Berger Paints	12000	59.83	59.03	60.38	58.50	58.80	-1.03
BIFO	Biafo Ind.XD	116000	61.42	62.6	66.02	61.42	66.02	4.60
COLG	Colgate Palm	4560	1375.00	1375	1379.00	1375.00	1378.26	3.26
DOL	Descon Oxychem	167000	26.25	26.28	26.43	25.95	26.17	-0.08
DYNO	Dynea Pakistan	100	117.90	-	117.90	117.90	117.90	0.00
EPCL	Engro Polymer	333081	45.59	45.69	45.95	45.31	45.50	-0.09
GCIL	Ghani Chemical	565500	9.85	9.94	9.94	9.50	9.59	-0.26
GCILB	Ghani Chem(B)	13500	9.75	9.52	9.52	9.30	9.30	-0.45
GGL	Ghani Glo Hol	2089902	11.07	11.06	11.06	10.44	10.54	-0.53
ICL	Ittehad Chem.XD	3500	35.49	36.05	36.69	35.49	36.20	0.71
LCI	Lucky Core Ind.	5461	594.80	600	600.00	580.00	590.37	-4.43
LOTCHEM	Lotte ChemicalXD	346915	24.90	24.91	25.20	24.60	24.64	-0.26
NICL	Nimir Ind.Chem.	5500	67.64	67	68.65	67.00	67.15	-0.49
NRSL	Nimir Resins	81000	13.65	13.61	13.68	13.44	13.50	-0.15
PAKOXY	Pak Oxygen Ltd.XB	3600	119.21	123.9	125.00	117.00	117.01	-2.20
SPL	Sitara Peroxide	20500	14.00	13.75	13.75	13.54	13.54	-0.46
WAHN	Wah-Noble	1100	150.71	142	146.38	141.50	146.14	-4.57


\*\*\*PAPER & BOARD\*\*\*

CEPB	Century Paper	6500	45.14	45.5	45.50	45.10	45.10	-0.04
CPPL	Cherat PackXDXB	16500	98.30	103.4	103.40	98.30	99.65	1.35
GEMPAPL	Pak Agro Pack(Gem)	214500	6.00	7	7.00	6.30	6.99	0.99
MERIT	Merit Packaging	12000	8.01	7.81	8.01	7.75	7.75	-0.26
PKGS	Packages Ltd.XD	24600	379.90	380.89	382.49	352.21	354.42	-25.48
RPL	Roshan Packages	161500	11.04	11.1	11.25	10.60	10.85	-0.19
SEPL	Security Paper	300	88.00	91	91.00	91.00	91.00	3.00

\*\*\*VANASPATI & ALLIED INDUSTRIES\*\*\*

SSOM	S.S.Oil	1000	95.50	99.99	99.99	99.98	99.98	4.48
------	---------	------	-------	-------	-------	-------	-------	------

\*\*\*LEATHER & TANNERIES\*\*\*



PAKISTAN  
STOCK EXCHANGE  
LIMITED  
(Formerly Karachi Stock Exchange Limited)

Pakistan Stock Exchange Limited

CLOSING RATE SUMMARY

From : 09:30\_AM\_TO\_04:15\_PM

MondayMay08,2023

PageNo:7

Flu No:085/2023

P. Vol.:178164179P.KSE100 Ind:42241.98P.KSE 30 Ind:15407.93Plus:80

C. Vol.:179050431C.KSE100 Ind:41829.49C.KSE 30 Ind:15114.81Minus:236

Total340Net Change:-412.49Net Change:-293.12Equal:24

Company Name	Turnover	Prv.Rate	Open Rate	Highest	Lowest	Last Rate	Diff.
--------------	----------	----------	-----------	---------	--------	-----------	-------

\*\*\*LEATHER & TANNERIES\*\*\*

SGF	Service Global XD	52000	32.19	32.2	32.30	31.00	31.00	-1.19
SRVI	Service Ind.LtdXD	6400	250.00	259.35	263.99	245.00	245.00	-5.00

\*\*\*FOOD & PERSONAL CARE PRODUCTS\*\*\*

ASC	Al-Shaheer Corp	187700	9.01	9.09	9.12	8.51	8.66	-0.35
BNL	Bunnys Limited	22500	16.10	15.3	15.85	15.30	15.80	-0.30
CLOV	Clover Pakistan	20000	14.60	14.1	14.64	14.00	14.29	-0.31
FCEPL	Frieslandcampina	36149	68.51	68.01	68.51	66.40	67.86	-0.65
FFL	Fauji Foods Ltd	3011075	6.42	6.35	6.42	6.24	6.27	-0.15
GLPL	Gillette Pak	100	118.60	115	115.00	115.00	118.60	0.00
MFFL	MithchellsFruit	13000	85.26	85.11	85.11	83.80	83.83	-1.43
MFL	Matco Foods Ltd	3000	29.00	29.05	29.05	29.00	29.00	0.00
MUREB	Murree Brewery	600	280.00	278	287.00	275.00	287.00	7.00
NATF	National Foods	171600	94.33	93.7	94.70	93.30	93.49	-0.84
NESTLE	Nestle Pakistan	800	5890.00	5700	5890.00	5450.20	5776.72	-113.28
PREMA	At-Tahur Ltd.	599500	17.62	18.06	18.30	17.40	17.47	-0.15
QUICE	Quice Food	198000	4.53	4.6	4.60	4.20	4.27	-0.26
RMPL	Rafhan MaizeXD	100	8225.00	8299	8500.00	8210.00	8210.00	-15.00
SCL	Shield Corp.	500	322.00	297.85	300.00	297.85	300.00	-22.00
SHEZ	Shezan Inter.	800	110.00	108	108.99	107.00	107.17	-2.83
TOMCL	The Organic Meat	546500	22.65	22.51	22.90	21.50	22.33	-0.32
TREET	Treet Corp	456000	17.85	17.8	17.88	17.29	17.33	-0.52
UNITY	Unity Foods Ltd	2211213	13.25	13.38	13.38	12.81	12.95	-0.30
UPFL	Unilever Foods	20	22137.50	20999.62	20999.62	20999.62	20999.62	-1137.88
ZIL	ZIL Limited	2600	315.00	315	315.00	310.00	314.07	-0.93

\*\*\*GLASS & CERAMICS\*\*\*

BGL	Bal.Glass	298500	10.97	11	11.06	10.75	10.79	-0.18
FRCL	Frontier Ceram	5000	16.00	16	16.00	16.00	16.00	0.00
GGGL	GhaniGlobalGlass	648000	6.57	6.55	6.64	6.37	6.39	-0.18
GHGL	Ghani Glass Ltd	22000	35.84	35.42	35.60	35.40	35.56	-0.28
GVGL	Ghani Value Glas	32500	70.50	70.01	70.01	65.35	70.00	-0.50
STCL	Shabbir Tiles	516500	8.92	8.99	9.44	8.90	8.90	-0.02
TGL	Tariq Glass Ind.	1133427	74.06	73.65	76.69	73.00	73.60	-0.46

\*\*\*MISCELLANEOUS\*\*\*

ECOP	ECOPACK Ltd	1500	17.70	16.81	16.81	16.80	16.80	-0.90
GAMON	Gammon Pak	500	4.71	4.61	4.61	4.61	4.61	-0.10
GOC	GOC (Pak) Ltd.	0	63.40	-	0.00	0.00	63.11	-0.29
MACFL	MACPAC Films	30000	16.03	16.14	16.15	16.03	16.15	0.12
META	MetaTech Health	79000	6.03	5.95	6.03	5.51	5.65	-0.38
PABC	Pakistan Alumin	71121	49.51	49.5	49.98	49.50	49.55	0.04
PHDL	Pak Hotels	1000	74.00	75	75.00	74.00	74.00	0.00
SHFA	Shifa Int.Hosp	116900	127.01	127	128.00	124.50	124.97	-2.04
SPEL	Synthetic ProdXD	111500	11.43	11.6	11.70	11.21	11.43	0.00
STPL	Siddiqsons Tin	336500	6.94	6.85	6.86	6.50	6.51	-0.43
TRIPF	Tri-Pack Films	1200	120.00	123	123.00	120.00	120.00	0.00
UBDL	United Brands	4000	10.95	10.98	10.98	10.70	10.94	-0.01

\*\*\*EXCHANGE TRADED FUNDS\*\*\*

HBLTETF	HLB Total Treas	0	11.06	-	0.00	0.00	11.07	0.01
MZNPETF	Meezan Pakistan	34000	8.10	8.08	8.12	8.01	8.01	-0.09
UBLPETF	UBLPakistanETF	500	11.40	11.46	11.46	11.46	11.46	0.06

\*\*\*FUTURE CONTRACTS\*\*\*

AGHA-JUL	AGHA-JUL	0	12.38	-	0.00	0.00	12.24	-0.14
----------	----------	---	-------	---	------	------	-------	-------



Pakistan Stock Exchange Limited

CLOSING RATE SUMMARY

From : 09:30\_AM\_TO\_04:15\_PM

PageNo: 8

Monday May 08,2023

Flu No:085/2023

P. Vol.:	178164179	P.KSE100 Ind:	42241.98	P.KSE 30 Ind:	15407.93	Plus :	80
C. Vol.:	179050431	C.KSE100 Ind:	41829.49	C.KSE 30 Ind:	15114.81	Minus:	236
Total	340	Net Change :	-412.49	Net Change :	-293.12	Equal:	24

Company Name	Turnover	Prv.Rate	Open	Rate	Highest	Lowest	Last	Rate	Diff.
--------------	----------	----------	------	------	---------	--------	------	------	-------

\*\*\*FUTURE CONTRACTS\*\*\*

AGHA-JUN	AGHA-JUN	0	12.15	-	0.00	0.00	12.02	-0.13
AGHA-MAY	AGHA-MAY	0	11.86	-	0.00	0.00	11.73	-0.13
AGL-JUL	AGL-JUL	0	4.98	-	0.00	0.00	5.27	0.29
AGL-JUN	AGL-JUN	0	4.88	-	0.00	0.00	5.17	0.29
AGL-MAY	AGL-MAY	82	4.77	5.05	5.19	4.99	5.06	0.29
AIRLINK-JUL	AIRLINK-JUL	0	20.64	-	0.00	0.00	20.19	-0.45
AIRLINK-JUN	AIRLINK-JUN	0	20.25	-	0.00	0.00	19.82	-0.43
AIRLINK-MAY	AIRLINK-MAY	19	19.71	19.71	19.71	19.25	19.33	-0.38
AKBL-JUL	AKBL-JUL	0	16.31	-	0.00	0.00	16.28	-0.03
AKBL-JUN	AKBL-JUN	0	16.00	-	0.00	0.00	15.98	-0.02
AKBL-MAY	AKBL-MAY	0	15.63	-	0.00	0.00	15.61	-0.02
ANL-JUL	ANL-JUL	0	7.21	-	0.00	0.00	7.08	-0.13
ANL-JUN	ANL-JUN	0	7.08	-	0.00	0.00	6.95	-0.13
ANL-MAY	ANL-MAY	407	6.90	6.5	7.45	6.50	7.45	0.55
APL-JUL	APL-JUL	0	318.65	-	0.00	0.00	316.87	-1.78
APL-JUN	APL-JUN	0	312.75	-	0.00	0.00	311.00	-1.75
APL-MAYB	APL-MAYB	3	307.00	308	308.00	306.90	307.45	0.45
ASC-JUL	ASC-JUL	0	9.54	-	0.00	0.00	9.16	-0.38
ASC-JUN	ASC-JUN	0	9.36	-	0.00	0.00	8.99	-0.37
ASC-MAY	ASC-MAY	5	9.14	9.13	9.13	8.94	8.94	-0.20
ASL-JUL	ASL-JUL	0	6.67	-	0.00	0.00	6.24	-0.43
ASL-JUN	ASL-JUN	0	6.55	-	0.00	0.00	6.13	-0.42
ASL-MAY	ASL-MAY	395	6.42	6.45	6.45	5.95	6.07	-0.35
ASTL-JUL	ASTL-JUL	0	19.14	-	0.00	0.00	18.74	-0.40
ASTL-JUN	ASTL-JUN	0	18.79	-	0.00	0.00	18.39	-0.40
ASTL-MAY	ASTL-MAY	155	18.35	18.25	18.25	17.72	17.90	-0.45
ATRL-JUL	ATRL-JUL	0	180.00	-	0.00	0.00	180.09	0.09
ATRL-JUN	ATRL-JUN	0	176.67	-	0.00	0.00	176.75	0.08
ATRL-MAY	ATRL-MAY	2315	171.77	172.01	174.60	171.70	172.15	0.38
AVN-JUL	AVN-JUL	0	59.06	-	0.00	0.00	57.98	-1.08
AVN-JUNB	AVN-JUNB	0	57.97	-	0.00	0.00	56.90	-1.07
AVN-MAYB	AVN-MAYB	383	56.73	56.73	57.24	55.70	55.85	-0.88
BAFL-JUL	BAFL-JUL	0	32.85	-	0.00	0.00	32.53	-0.32
BAFL-JUN	BAFL-JUN	0	32.24	-	0.00	0.00	31.92	-0.32
BAFL-MAY	BAFL-MAY	107	31.41	31.5	31.73	31.06	31.16	-0.25
BAHL-JUL	BAHL-JUL	0	50.08	-	0.00	0.00	50.77	0.69
BAHL-JUN	BAHL-JUN	0	49.16	-	0.00	0.00	49.83	0.67
BAHL-MAY	BAHL-MAY	52	47.75	47.65	48.65	47.65	48.43	0.68
BIPL-JUL	BIPL-JUL	0	16.58	-	0.00	0.00	16.27	-0.31
BIPL-JUN	BIPL-JUN	0	16.27	-	0.00	0.00	15.97	-0.30
BIPL-MAYB	BIPL-MAYB	668	15.76	15.8	15.80	15.51	15.54	-0.22
BOP-JUL	BOP-JUL	0	4.15	-	0.00	0.00	4.06	-0.09
BOP-JUN	BOP-JUN	0	4.07	-	0.00	0.00	3.99	-0.08
BOP-MAY	BOP-MAY	48	3.95	3.94	3.94	3.88	3.88	-0.07
CHCC-JUL	CHCC-JUL	0	127.51	-	0.00	0.00	124.01	-3.50
CHCC-JUNB	CHCC-JUNB	0	125.14	-	0.00	0.00	121.72	-3.42
CHCC-MAYB	CHCC-MAYB	98	121.65	120.11	121.00	118.05	118.48	-3.17
CENERGY-JUL	CENERGY-JUL	0	3.68	-	0.00	0.00	3.68	0.00
CENERGY-JUN	CENERGY-JUN	0	3.62	-	0.00	0.00	3.61	-0.01
CENERGY-MAY	CENERGY-MAY	2190	3.53	3.54	3.59	3.50	3.50	-0.03
CPHL-JUL	CPHL-JUL	0	26.91	-	0.00	0.00	26.25	-0.66
CPHL-JUN	CPHL-JUN	0	26.41	-	0.00	0.00	25.77	-0.64
CPHL-MAY	CPHL-MAY	69	25.90	25.8	25.80	25.00	25.18	-0.72
DCL-JUL	DCL-JUL	0	4.99	-	0.00	0.00	4.88	-0.11
DCL-JUN	DCL-JUN	0	4.89	-	0.00	0.00	4.79	-0.10
DCL-MAY	DCL-MAY	0	4.78	-	0.00	0.00	4.67	-0.11





Pakistan Stock Exchange Limited

CLOSING RATE SUMMARY

From : 09:30\_AM\_TO\_04:15\_PM

PageNo: 9

Monday May 08,2023

Flu No:085/2023

P. Vol.:	178164179	P.KSE100 Ind:	42241.98	P.KSE 30 Ind:	15407.93	Plus :	80
C. Vol.:	179050431	C.KSE100 Ind:	41829.49	C.KSE 30 Ind:	15114.81	Minus:	236
Total	340	Net Change :	-412.49	Net Change :	-293.12	Equal:	24

Company Name	Turnover	Prv.Rate	Open	Rate	Highest	Lowest	Last	Rate	Diff.
--------------	----------	----------	------	------	---------	--------	------	------	-------

\*\*\*FUTURE CONTRACTS\*\*\*

DGKC-JUL	DGKC-JUL	0	52.44	-	0.00	0.00	50.36	-2.08
DGKC-JUN	DGKC-JUN	0	51.47	-	0.00	0.00	49.42	-2.05
DGKC-MAY	DGKC-MAY	3222	49.85	49.9	50.50	48.02	48.13	-1.72
DOL-JUL	DOL-JUL	0	27.79	-	0.00	0.00	27.69	-0.10
DOL-JUN	DOL-JUN	0	27.28	-	0.00	0.00	27.18	-0.10
DOL-MAY	DOL-MAY	0	26.64	-	0.00	0.00	26.54	-0.10
EFERT-JUL	EFERT-JUL	0	92.07	-	0.00	0.00	92.06	-0.01
EFERT-JUNB	EFERT-JUNB	0	90.36	-	0.00	0.00	90.35	-0.01
EFERT-MAYB	EFERT-MAYB	50	87.10	88.1	88.20	88.00	88.20	1.10
ENGRO-JUL	ENGRO-JUL	0	285.97	-	0.00	0.00	282.67	-3.30
ENGRO-JUNB	ENGRO-JUNB	0	280.68	-	0.00	0.00	277.43	-3.25
ENGRO-MAYB	ENGRO-MAYB	35	270.21	269.01	270.20	267.10	267.83	-2.38
EPCL-JUL	EPCL-JUL	0	48.27	-	0.00	0.00	48.15	-0.12
EPCL-JUNB	EPCL-JUNB	0	47.38	-	0.00	0.00	47.25	-0.13
EPCL-MAYC	EPCL-MAYC	46	46.00	46	46.00	45.85	45.85	-0.15
EPQL-JUL	EPQL-JUL	0	25.88	-	0.00	0.00	25.83	-0.05
EPQL-JUN	EPQL-JUN	0	25.40	-	0.00	0.00	25.35	-0.05
EPQL-MAY	EPQL-MAY	20	24.80	24.4	24.40	24.40	24.40	-0.40
FABL-JUL	FABL-JUL	0	25.52	-	0.00	0.00	25.30	-0.22
FABL-JUN	FABL-JUN	0	25.05	-	0.00	0.00	24.83	-0.22
FABL-MAY	FABL-MAY	101	24.32	24	24.20	23.85	23.96	-0.36
FATIMA-JUL	FATIMA-JUL	0	30.23	-	0.00	0.00	29.87	-0.36
FATIMA-JUNB	FATIMA-JUNB	0	29.67	-	0.00	0.00	29.32	-0.35
FATIMA-MAYB	FATIMA-MAYB	0	28.97	-	0.00	0.00	28.63	-0.34
FCCL-JUL	FCCL-JUL	0	13.00	-	0.00	0.00	12.69	-0.31
FCCL-JUN	FCCL-JUN	0	12.76	-	0.00	0.00	12.45	-0.31
FCCL-MAY	FCCL-MAY	125	12.42	12.3	12.30	12.00	12.09	-0.33
FFBL-JUL	FFBL-JUL	0	12.99	-	0.00	0.00	12.87	-0.12
FFBL-JUN	FFBL-JUN	0	12.75	-	0.00	0.00	12.63	-0.12
FFBL-MAY	FFBL-MAY	10	12.47	12.45	12.45	12.35	12.38	-0.09
FFC-JUL	FFC-JUL	0	105.07	-	0.00	0.00	105.80	0.73
FFC-JUNB	FFC-JUNB	0	103.12	-	0.00	0.00	103.84	0.72
FFC-MAYB	FFC-MAYB	401	100.69	101	101.00	101.00	101.00	0.31
FFL-JUL	FFL-JUL	0	6.80	-	0.00	0.00	6.63	-0.17
FFL-JUN	FFL-JUN	0	6.67	-	0.00	0.00	6.51	-0.16
FFL-MAY	FFL-MAY	1045	6.49	6.46	6.48	6.31	6.32	-0.17
FLYNG-JUL	FLYNG-JUL	0	6.35	-	0.00	0.00	6.29	-0.06
FLYNG-JUN	FLYNG-JUN	0	6.24	-	0.00	0.00	6.17	-0.07
FLYNG-MAY	FLYNG-MAY	209	6.15	6.01	6.10	5.95	5.95	-0.20
GATM-JUL	GATM-JUL	0	21.33	-	0.00	0.00	21.04	-0.29
GATM-JUN	GATM-JUN	0	20.93	-	0.00	0.00	20.65	-0.28
GATM-MAY	GATM-MAY	0	20.50	-	0.00	0.00	20.16	-0.34
GGGL-JUL	GGGL-JUL	0	6.96	-	0.00	0.00	6.76	-0.20
GGGL-JUN	GGGL-JUN	0	6.83	-	0.00	0.00	6.64	-0.19
GGGL-MAY	GGGL-MAY	0	6.67	-	0.00	0.00	6.48	-0.19
GGL-JUL	GGL-JUL	0	11.72	-	0.00	0.00	11.15	-0.57
GGL-JUN	GGL-JUN	0	11.50	-	0.00	0.00	10.95	-0.55
GGL-MAY	GGL-MAY	1707	11.20	11.04	11.15	10.60	10.65	-0.55
GHNI-JUL	GHNI-JUL	0	93.68	-	0.00	0.00	92.65	-1.03
GHNI-JUN	GHNI-JUN	0	91.94	-	0.00	0.00	90.93	-1.01
GHNI-MAY	GHNI-MAY	101	89.28	89.05	89.15	87.50	87.83	-1.45
HBL-JUL	HBL-JUL	0	81.49	-	0.00	0.00	80.87	-0.62
HBL-JUNB	HBL-JUNB	0	79.98	-	0.00	0.00	79.37	-0.61
HBL-MAYB	HBL-MAYB	134	77.52	77	77.75	76.20	77.29	-0.23
HUBC-JUL	HUBC-JUL	0	75.10	-	0.00	0.00	74.93	-0.17
HUBC-JUNB	HUBC-JUNB	0	73.71	-	0.00	0.00	73.54	-0.17



Pakistan Stock Exchange Limited

CLOSING RATE SUMMARY

From : 09:30\_AM\_TO\_04:15\_PM

PageNo: 10

Monday May 08,2023

Flu No:085/2023

P. Vol.:	178164179	P.KSE100 Ind:	42241.98	P.KSE 30 Ind:	15407.93	Plus :	80
C. Vol.:	179050431	C.KSE100 Ind:	41829.49	C.KSE 30 Ind:	15114.81	Minus:	236
Total	340	Net Change :	-412.49	Net Change :	-293.12	Equal:	24

Company Name	Turnover	Prv.Rate	Open Rate	Highest	Lowest	Last Rate	Diff.
--------------	----------	----------	-----------	---------	--------	-----------	-------

\*\*\*FUTURE CONTRACTS\*\*\*

HUBC-MAYC	HUBC-MAYC	712	71.83	72.5	72.50	71.00	71.46	-0.37
HUMNL-JUL	HUMNL-JUL	0	5.87	-	0.00	0.00	5.71	-0.16
HUMNL-JUN	HUMNL-JUN	0	5.76	-	0.00	0.00	5.61	-0.15
HUMNL-MAY	HUMNL-MAY	308	5.62	5.64	5.69	5.40	5.46	-0.16
ILP-JUL	ILP-JUL	0	53.27	-	0.00	0.00	52.65	-0.62
ILP-JUN	ILP-JUN	0	52.28	-	0.00	0.00	51.68	-0.60
ILP-MAY	ILP-MAY	0	51.38	-	0.00	0.00	50.46	-0.92
INIL-JUL	INIL-JUL	0	83.12	-	0.00	0.00	82.18	-0.94
INIL-JUN	INIL-JUN	0	81.58	-	0.00	0.00	80.65	-0.93
INIL-MAY	INIL-MAY	11	79.51	78	78.74	78.00	78.74	-0.77
ISL-JUL	ISL-JUL	0	46.79	-	0.00	0.00	45.56	-1.23
ISL-JUN	ISL-JUN	0	45.92	-	0.00	0.00	44.72	-1.20
ISL-MAY	ISL-MAY	266	44.61	44.17	44.50	43.00	43.56	-1.05
KAPCO-JUL	KAPCO-JUL	0	25.17	-	0.00	0.00	24.98	-0.19
KAPCO-JUN	KAPCO-JUN	0	24.70	-	0.00	0.00	24.52	-0.18
KAPCO-MAY	KAPCO-MAY	3	24.05	23.97	23.97	23.92	23.92	-0.13
KEL-JUL	KEL-JUL	0	2.11	-	0.00	0.00	2.10	-0.01
KEL-JUN	KEL-JUN	0	2.07	-	0.00	0.00	2.06	-0.01
KEL-MAY	KEL-MAY	520	2.00	2	2.02	1.97	2.00	0.00
KOHC-JUL	KOHC-JUL	0	160.81	-	0.00	0.00	156.42	-4.39
KOHC-JUN	KOHC-JUN	0	157.83	-	0.00	0.00	153.52	-4.31
KOHC-MAY	KOHC-MAY	0	154.04	-	0.00	0.00	149.89	-4.15
KOSM-JUL	KOSM-JUL	0	2.46	-	0.00	0.00	2.48	0.02
KOSM-JUN	KOSM-JUN	0	2.41	-	0.00	0.00	2.43	0.02
KOSM-MAY	KOSM-MAY	0	2.35	-	0.00	0.00	2.37	0.02
LOTCHEM-JUL	LOTCHEM-JUL	0	26.37	-	0.00	0.00	26.07	-0.30
LOTCHEM-JUN	LOTCHEM-JUN	0	25.88	-	0.00	0.00	25.59	-0.29
LOTCHEM-MAY	LOTCHEM-MAY	154	25.04	24.95	25.21	24.86	24.89	-0.15
LPL-JUL	LPL-JUL	0	14.07	-	0.00	0.00	14.23	0.16
LPL-JUN	LPL-JUN	0	13.81	-	0.00	0.00	13.97	0.16
LPL-MAY	LPL-MAY	0	13.49	-	0.00	0.00	13.64	0.15
LUCK-JUL	LUCK-JUL	0	482.20	-	0.00	0.00	473.05	-9.15
LUCK-JUN	LUCK-JUN	0	473.27	-	0.00	0.00	464.29	-8.98
LUCK-MAY	LUCK-MAY	409	459.99	460	461.00	450.23	452.20	-7.79
MCB-JUL	MCB-JUL	0	122.79	-	0.00	0.00	122.16	-0.63
MCB-JUN	MCB-JUN	1	120.36	118	118.00	118.00	118.00	-2.36
MCB-MAY	MCB-MAY	1	117.68	116.5	116.50	116.50	116.50	-1.18
MEBL-JUL	MEBL-JUL	0	104.12	-	0.00	0.00	103.65	-0.47
MEBL-JUN	MEBL-JUN	0	102.19	-	0.00	0.00	101.72	-0.47
MEBL-MAY	MEBL-MAY	13	98.50	99	99.00	98.40	98.90	0.40
MLCF-JUL	MLCF-JUL	0	30.30	-	0.00	0.00	29.52	-0.78
MLCF-JUN	MLCF-JUN	0	29.74	-	0.00	0.00	28.97	-0.77
MLCF-MAY	MLCF-MAY	4961	28.74	28.94	28.95	28.06	28.15	-0.59
MTL-JUL	MTL-JUL	0	548.48	-	0.00	0.00	544.10	-4.38
MTL-JUN	MTL-JUN	0	538.32	-	0.00	0.00	534.01	-4.31
MTL-MAY	MTL-MAY	0	525.62	-	0.00	0.00	521.40	-4.22
MUGHAL-JUL	MUGHAL-JUL	0	55.12	-	0.00	0.00	53.34	-1.78
MUGHAL-JUN	MUGHAL-JUN	0	54.10	-	0.00	0.00	52.35	-1.75
MUGHAL-MAY	MUGHAL-MAY	74	52.63	52.11	52.75	50.70	50.77	-1.86
MZNPETF-JUL	MZNPETF-JUL	0	8.58	-	0.00	0.00	8.48	-0.10
MZNPETF-JUN	MZNPETF-JUN	0	8.42	-	0.00	0.00	8.32	-0.10
MZNPETF-MAY	MZNPETF-MAY	0	8.22	-	0.00	0.00	8.12	-0.10
NBP-JUL	NBP-JUL	0	22.73	-	0.00	0.00	22.30	-0.43
NBP-JUN	NBP-JUN	0	22.31	-	0.00	0.00	21.88	-0.43
NBP-MAY	NBP-MAY	0	21.79	-	0.00	0.00	21.37	-0.42
NBPGETF-JUL	NBPGETF-JUL	0	10.66	-	0.00	0.00	10.66	0.00



Pakistan Stock Exchange Limited

CLOSING RATE SUMMARY

From : 09:30\_AM\_TO\_04:15\_PM

PageNo: 11

Monday May 08,2023

Flu No:085/2023

P. Vol.:	178164179	P.KSE100 Ind:	42241.98	P.KSE 30 Ind:	15407.93	Plus :	80
C. Vol.:	179050431	C.KSE100 Ind:	41829.49	C.KSE 30 Ind:	15114.81	Minus:	236
Total	340	Net Change :	-412.49	Net Change :	-293.12	Equal:	24

Company Name	Turnover	Prv.Rate	Open	Rate	Highest	Lowest	Last	Rate	Diff.
--------------	----------	----------	------	------	---------	--------	------	------	-------

\*\*\*FUTURE CONTRACTS\*\*\*

NBPGETF-JUN	NBPGETF-JUN	0	10.47	-	0.00	0.00	10.46	-0.01
NBPGETF-MAY	NBPGETF-MAY	0	10.22	-	0.00	0.00	10.21	-0.01
NCL-JUL	NCL-JUL	0	22.67	-	0.00	0.00	22.31	-0.36
NCL-JUN	NCL-JUN	0	22.25	-	0.00	0.00	21.89	-0.36
NCL-MAY	NCL-MAY	3	21.72	21.2	21.30	21.20	21.30	-0.42
NCPL-JUL	NCPL-JUL	0	15.89	-	0.00	0.00	16.06	0.17
NCPL-JUN	NCPL-JUN	0	15.60	-	0.00	0.00	15.76	0.16
NCPL-MAY	NCPL-MAY	190	15.29	15.4	15.67	15.28	15.40	0.11
NETSOL-JUL	NETSOL-JUL	0	82.22	-	0.00	0.00	80.18	-2.04
NETSOL-JUN	NETSOL-JUN	0	80.70	-	0.00	0.00	78.69	-2.01
NETSOL-MAY	NETSOL-MAY	642	78.51	78.6	78.80	76.05	76.51	-2.00
NITGETF-JUL	NITGETF-JUL	0	11.95	-	0.00	0.00	11.95	0.00
NITGETF-JUN	NITGETF-JUN	0	11.73	-	0.00	0.00	11.73	0.00
NITGETF-MAY	NITGETF-MAY	0	11.46	-	0.00	0.00	11.45	-0.01
NML-JUL	NML-JUL	0	59.86	-	0.00	0.00	58.80	-1.06
NML-JUN	NML-JUN	2	58.75	58	58.75	58.00	58.00	-0.75
NML-MAY	NML-MAY	155	57.25	56.75	57.00	56.34	56.49	-0.76
NPL-JUL	NPL-JUL	0	18.40	-	0.00	0.00	18.37	-0.03
NPL-JUN	NPL-JUN	0	18.06	-	0.00	0.00	18.03	-0.03
NPL-MAY	NPL-MAY	11	17.99	17.92	17.92	17.50	17.75	-0.24
NRL-JUL	NRL-JUL	0	166.33	-	0.00	0.00	165.63	-0.70
NRL-JUN	NRL-JUN	0	163.25	-	0.00	0.00	162.56	-0.69
NRL-MAY	NRL-MAY	615	158.83	159	163.35	157.71	158.24	-0.59
OGDC-JUL	OGDC-JUL	6	89.33	86	86.00	84.50	84.50	-4.83
OGDC-JUNB	OGDC-JUNB	0	87.68	-	0.00	0.00	85.25	-2.43
OGDC-MAYB	OGDC-MAYB	6427	85.65	85.7	85.70	82.55	82.93	-2.72
PABC-JUL	PABC-JUL	0	52.42	-	0.00	0.00	52.43	0.01
PABC-JUN	PABC-JUN	0	51.45	-	0.00	0.00	51.46	0.01
PABC-MAY	PABC-MAY	200	50.00	50	50.00	50.00	50.00	0.00
PACE-JUN	PACE-JUN	0	2.13	-	0.00	0.00	2.09	-0.04
PACE-MAY	PACE-MAY	1	2.13	2	2.00	2.00	2.00	-0.13
PAEL-JUL	PAEL-JUL	0	11.30	-	0.00	0.00	10.89	-0.41
PAEL-JUN	PAEL-JUN	0	11.09	-	0.00	0.00	10.69	-0.40
PAEL-MAY	PAEL-MAY	769	10.81	10.8	10.80	10.35	10.41	-0.40
PAKRI-JUL	PAKRI-JUL	0	6.78	-	0.00	0.00	6.72	-0.06
PAKRI-JUNB	PAKRI-JUNB	0	6.65	-	0.00	0.00	6.59	-0.06
PAKRI-MAYB	PAKRI-MAYB	0	6.49	-	0.00	0.00	6.44	-0.05
PIAA-JUL	PIAA-JUL	0	3.66	-	0.00	0.00	3.58	-0.08
PIAA-JUN	PIAA-JUN	0	3.60	-	0.00	0.00	3.51	-0.09
PIAA-MAY	PIAA-MAY	56	3.61	3.45	3.70	3.10	3.50	-0.11
PIBTL-JUL	PIBTL-JUL	0	4.10	-	0.00	0.00	4.10	0.00
PIBTL-JUN	PIBTL-JUN	0	4.02	-	0.00	0.00	4.02	0.00
PIBTL-MAY	PIBTL-MAY	314	3.95	3.88	3.97	3.87	3.94	-0.01
PIOC-JUL	PIOC-JUL	0	84.56	-	0.00	0.00	83.61	-0.95
PIOC-JUN	PIOC-JUN	0	82.99	-	0.00	0.00	82.06	-0.93
PIOC-MAY	PIOC-MAY	3366	80.16	79.98	80.69	79.32	79.61	-0.55
POL-JUL	POL-JUL	0	427.46	-	0.00	0.00	427.50	0.04
POL-JUN	POL-JUN	0	419.54	-	0.00	0.00	419.58	0.04
POL-MAYB	POL-MAYB	1	405.01	408	408.00	408.00	408.00	2.99
POWER-JUL	POWER-JUL	0	4.64	-	0.00	0.00	4.57	-0.07
POWER-JUN	POWER-JUN	0	4.55	-	0.00	0.00	4.49	-0.06
POWER-MAY	POWER-MAY	0	4.42	-	0.00	0.00	4.38	-0.04
PPL-JUL	PPL-JUL	0	68.58	-	0.00	0.00	66.97	-1.61
PPL-JUN	PPL-JUN	0	67.31	-	0.00	0.00	65.73	-1.58
PPL-MAYB	PPL-MAYB	1178	65.51	65.8	65.82	63.60	64.01	-1.50
PRL-JUL	PRL-JUL	0	14.82	-	0.00	0.00	14.98	0.16



Pakistan Stock Exchange Limited

CLOSING RATE SUMMARY

From : 09:30\_AM\_TO\_04:15\_PM

PageNo: 12

Monday May 08,2023

Flu No:085/2023

P. Vol.:	178164179	P.KSE100 Ind:	42241.98	P.KSE 30 Ind:	15407.93	Plus :	80
C. Vol.:	179050431	C.KSE100 Ind:	41829.49	C.KSE 30 Ind:	15114.81	Minus:	236
Total	340	Net Change :	-412.49	Net Change :	-293.12	Equal:	24

Company Name	Turnover	Prv.Rate	Open	Rate	Highest	Lowest	Last	Rate	Diff.
--------------	----------	----------	------	------	---------	--------	------	------	-------

\*\*\*FUTURE CONTRACTS\*\*\*

PRL-JUN	PRL-JUN	0	14.55	-	0.00	0.00	14.71	0.16
PRL-MAY	PRL-MAY	11493	14.15	14.3	14.76	14.18	14.32	0.17
PSMC-JUL	PSMC-JUL	0	110.14	-	0.00	0.00	109.71	-0.43
PSMC-JUN	PSMC-JUN	0	108.10	-	0.00	0.00	107.67	-0.43
PSMC-MAY	PSMC-MAY	265	104.29	104	105.55	102.20	104.60	0.31
PSO-JUL	PSO-JUL	0	120.67	-	0.00	0.00	119.28	-1.39
PSO-JUN	PSO-JUN	0	118.43	-	0.00	0.00	117.07	-1.36
PSO-MAY	PSO-MAY	73	115.23	115.25	115.75	112.80	113.86	-1.37
PTC-JUL	PTC-JUL	0	6.47	-	0.00	0.00	6.48	0.01
PTC-JUN	PTC-JUN	0	6.35	-	0.00	0.00	6.36	0.01
PTC-MAY	PTC-MAY	0	6.12	-	0.00	0.00	6.21	0.09
SEARL-JUL	SEARL-JUL	0	55.49	-	0.00	0.00	54.43	-1.06
SEARL-JUN	SEARL-JUN	0	54.47	-	0.00	0.00	53.42	-1.05
SEARL-MAY	SEARL-MAY	447	52.99	53.48	53.48	51.63	51.98	-1.01
SHEL-JUL	SHEL-JUL	0	78.80	-	0.00	0.00	79.43	0.63
SHEL-JUN	SHEL-JUN	0	77.34	-	0.00	0.00	77.96	0.62
SHEL-MAY	SHEL-MAY	86	75.22	75	77.30	75.00	75.61	0.39
SILK-JUL	SILK-JUL	0	1.21	-	0.00	0.00	1.15	-0.06
SILK-JUN	SILK-JUN	0	1.18	-	0.00	0.00	1.13	-0.05
SILK-MAY	SILK-MAY	153	1.15	1.11	1.12	1.09	1.09	-0.06
SMBL-JUL	SMBL-JUL	0	2.13	-	0.00	0.00	2.15	0.02
SMBL-JUN	SMBL-JUN	0	2.09	-	0.00	0.00	2.11	0.02
SMBL-MAY	SMBL-MAY	2	2.04	2.05	2.05	2.05	2.05	0.01
SNBL-JUL	SNBL-JUL	0	10.10	-	0.00	0.00	10.05	-0.05
SNBL-JUN	SNBL-JUN	0	9.91	-	0.00	0.00	9.87	-0.04
SNBL-MAY	SNBL-MAY	0	9.60	-	0.00	0.00	9.63	0.03
SNGP-JUL	SNGP-JUL	0	45.98	-	0.00	0.00	44.71	-1.27
SNGP-JUN	SNGP-JUN	2	40.43	43.46	43.46	43.46	43.46	3.03
SNGP-MAY	SNGP-MAY	3454	43.86	44.05	44.20	42.50	42.66	-1.20
SPWL-JUL	SPWL-JUL	0	19.27	-	0.00	0.00	19.21	-0.06
SPWL-JUN	SPWL-JUN	0	18.91	-	0.00	0.00	18.85	-0.06
SPWL-MAYB	SPWL-MAYB	0	18.47	-	0.00	0.00	18.40	-0.07
SSGC-JUL	SSGC-JUL	0	11.52	-	0.00	0.00	11.11	-0.41
SSGC-JUN	SSGC-JUN	0	11.31	-	0.00	0.00	10.90	-0.41
SSGC-MAY	SSGC-MAY	1527	10.97	11.05	11.10	10.54	10.61	-0.36
SYS-JUL	SYS-JUL	0	462.99	-	0.00	0.00	451.54	-11.45
SYS-JUNB	SYS-JUNB	0	454.41	-	0.00	0.00	443.17	-11.24
SYS-MAYB	SYS-MAYB	254	442.84	443	443.50	431.00	432.10	-10.74
TELE-JUL	TELE-JUL	0	8.09	-	0.00	0.00	7.63	-0.46
TELE-JUN	TELE-JUN	0	7.94	-	0.00	0.00	7.49	-0.45
TELE-MAY	TELE-MAY	1764	7.74	7.74	7.89	7.00	7.28	-0.46
TGL-JUL	TGL-JUL	0	78.42	-	0.00	0.00	77.88	-0.54
TGL-JUN	TGL-JUN	0	76.97	-	0.00	0.00	76.44	-0.53
TGL-MAY	TGL-MAY	251	74.74	74.9	77.04	73.50	74.43	-0.31
TOMCL-JUL	TOMCL-JUL	0	23.98	-	0.00	0.00	23.63	-0.35
TOMCL-JUN	TOMCL-JUN	0	23.54	-	0.00	0.00	23.19	-0.35
TOMCL-MAY	TOMCL-MAY	0	22.98	-	0.00	0.00	22.64	-0.34
TPL-JUL	TPL-JUL	0	6.46	-	0.00	0.00	6.15	-0.31
TPL-JUN	TPL-JUN	0	6.34	-	0.00	0.00	6.03	-0.31
TPL-MAY	TPL-MAY	55	6.19	6.25	6.25	5.97	6.00	-0.19
TPLP-JUL	TPLP-JUL	0	14.89	-	0.00	0.00	13.89	-1.00
TPLP-JUN	TPLP-JUN	0	14.61	-	0.00	0.00	13.64	-0.97
TPLP-MAY	TPLP-MAY	13328	14.23	14.2	14.25	13.18	13.28	-0.95
TREET-JUL	TREET-JUL	0	18.90	-	0.00	0.00	18.34	-0.56
TREET-JUN	TREET-JUN	0	18.55	-	0.00	0.00	18.00	-0.55
TREET-MAY	TREET-MAY	323	18.04	17.85	18.10	17.50	17.54	-0.50



**Pakistan Stock Exchange Limited**

## CLOSING RATE SUMMARY

**From : 09:30\_AM\_TO\_04:15\_PM**

PageNo: 13

Flu No:085/2023

P. Vol.:	178164179	P.KSE100 Ind:	42241.98	P.KSE 30 Ind:	15407.93	Plus :	80
C. Vol.:	179050431	C.KSE100 Ind:	41829.49	C.KSE 30 Ind:	15114.81	Minus:	236
Total	340	Net Change :	-412.49	Net Change :	-293.12	Equal:	24

Company Name	Turnover	Prv.Rate	Open Rate	Highest	Lowest	Last Rate	Diff.
--------------	----------	----------	-----------	---------	--------	-----------	-------

\*\*\*FUTURE CONTRACTS\*\*\*

TRG-JUL	TRG-JUL	0	114.02	-	0.00	0.00	110.32	-3.70
TRG-JUN	TRG-JUN	0	111.90	-	0.00	0.00	108.28	-3.62
TRG-MAY	TRG-MAY	4609	108.90	109.01	109.20	104.80	105.33	-3.57
UBL-JUL	UBL-JUL	0	125.71	-	0.00	0.00	124.27	-1.44
UBL-JUNB	UBL-JUNB	0	123.38	-	0.00	0.00	121.96	-1.42
UBL-MAYB	UBL-MAYB	50	121.03	120.1	120.23	119.00	119.50	-1.53
UBLPETF-JUL	UBLPETF-JUL	0	12.07	-	0.00	0.00	12.13	0.06
UBLPETF-JUN	UBLPETF-JUN	0	11.85	-	0.00	0.00	11.90	0.05
UBLPETF-MAY	UBLPETF-MAY	0	11.57	-	0.00	0.00	11.62	0.05
UNITY-JUL	UNITY-JUL	0	14.03	-	0.00	0.00	13.70	-0.33
UNITY-JUN	UNITY-JUN	0	13.77	-	0.00	0.00	13.45	-0.32
UNITY-MAY	UNITY-MAY	1847	13.39	13.3	13.31	12.90	13.05	-0.34
WAVES-JUL	WAVES-JUL	0	8.17	-	0.00	0.00	7.71	-0.46
WAVES-JUN	WAVES-JUN	0	8.02	-	0.00	0.00	7.57	-0.45
WAVES-MAY	WAVES-MAY	836	7.87	7.99	7.99	7.25	7.37	-0.50
WTL-JUL	WTL-JUL	0	1.28	-	0.00	0.00	1.27	-0.01
WTL-JUN	WTL-JUN	0	1.26	-	0.00	0.00	1.25	-0.01
WTL-MAY	WTL-MAY	5558	1.22	1.21	1.24	1.20	1.22	0.00

**\*\*\* BONDS \*\*\***

BOPTFC2	Bank Of Punjab(	1000	98.00	100	100.00	100.00	100.00	2.00
HUBCSC2	Hub PowerSC2	0	100.00	-	0.00	0.00	100.00	0.00
PESC2	Pak Energy(Suku	0	100.01	-	0.00	0.00	100.01	0.00

\*\*\*STOCK INDEX FUTURE CONTRACTS\*\*\*

\*\*\*\*\*DEFAULTER COMPANIES\*\*\*\*\*

\*\*\*CEMENT\*\*\*

DNCC	Dandot Cement	11000	8.80	9.24	9.30	8.70	9.00	0.20
------	---------------	-------	------	------	------	------	------	------

\*\*\*CHEMICAL\*\*\*

BAPL	Bawany Air Prod	2000	9.00	9.05	9.05	9.05	9.05	0.05
------	-----------------	------	------	------	------	------	------	------

PPVC	Pak.P.V.C.	4000	5.05	4.8	4.80	4.80	4.80	-0.25
------	------------	------	------	-----	------	------	------	-------

\*\*\*ENGINEERING\*\*\*

DSL	Dost Steels Ltd	57500	5.53	5.55	5.55	5.30	5.31	-0.22
-----	-----------------	-------	------	------	------	------	------	-------

\*\*\*INSURANCE\*\*\*

PKGI	Pak Gen.Ins.	17000	7.69	6.7	7.25	6.70	7.11	-0.58
------	--------------	-------	------	-----	------	------	------	-------

PIL	PICIC Ins.Ltd.	1000	0.68	.55	0.55	0.55	0.55	-0.13
-----	----------------	------	------	-----	------	------	------	-------

\*\*\*INV. BANKS / INV. COS. / SECURITIES COS.\*\*\*

FCSC	Ist.Capital Sec	135500	1.00	1.06	1.06	0.96	0.97	-0.03
------	-----------------	--------	------	------	------	------	------	-------

PASL	Pervez Ahmed Co	175000	0.67	.78	0.78	0.62	0.64	-0.03
------	-----------------	--------	------	-----	------	------	------	-------

\*\*\*OIL & GAS MARKETING COMPANIES\*\*\*

HASCOL	Hascol Petrol	1436000	5.26	5.29	5.35	5.20	5.22	-0.04
--------	---------------	---------	------	------	------	------	------	-------

\*\*\*SUGAR & ALLIED INDUSTRIES\*\*\*





Pakistan Stock Exchange Limited

CLOSING RATE SUMMARY

From : 09:30\_AM\_TO\_04:15\_PM

Monday May 08,2023

PageNo: 14

Flu No:085/2023

P. Vol.:	178164179	P.KSE100 Ind:	42241.98	P.KSE 30 Ind:	15407.93	Plus :	80
C. Vol.:	179050431	C.KSE100 Ind:	41829.49	C.KSE 30 Ind:	15114.81	Minus:	236
Total	340	Net Change :	-412.49	Net Change :	-293.12	Equal:	24

Company Name		Turnover	Prv.Rate	Open	Rate	Highest	Lowest	Last	Rate	Diff.
***SUGAR & ALLIED INDUSTRIES***										
SML	Shakarganj Limi	8000	38.95	39	39.90	37.00	37.00	37.00	37.00	-1.95
SKRS	Sakrand Sugar	132500	10.59	10.12	10.78	10.12	10.12	10.69	10.69	0.10
HWQS	Haseeb Waqas Su	99500	6.88	7	7.10	6.57	6.57	6.62	6.62	-0.26
DWSM	Dewan Sugar	500	2.68	2.41	2.41	2.41	2.41	2.41	2.41	-0.27
***TEXTILE COMPOSITE***										
JUBS	Jubilee Spinnin	2000	2.77	-	2.77	2.77	2.77	2.77	2.77	0.00
***TEXTILE SPINNING***										
NCML	Nazir Cotton Mi	2500	3.01	3	3.00	3.00	3.00	3.00	3.00	-0.01
CWSM	Chakwal Spinnin	196000	1.65	1.5	1.71	1.50	1.50	1.69	1.69	0.04
BILF	Bilal Fibres	1500	2.22	2.1	2.20	2.10	2.10	2.13	2.13	-0.09
HIRAT	Hira Textile	3000	1.60	1.6	1.60	1.55	1.55	1.60	1.60	0.00
***PROPERTY***										
PACE	Pace (Pak) Ltd.	259500	2.05	2.02	2.07	1.90	1.90	2.01	2.01	-0.04