

Autolab 自动测试平台使用手册

1. 登录

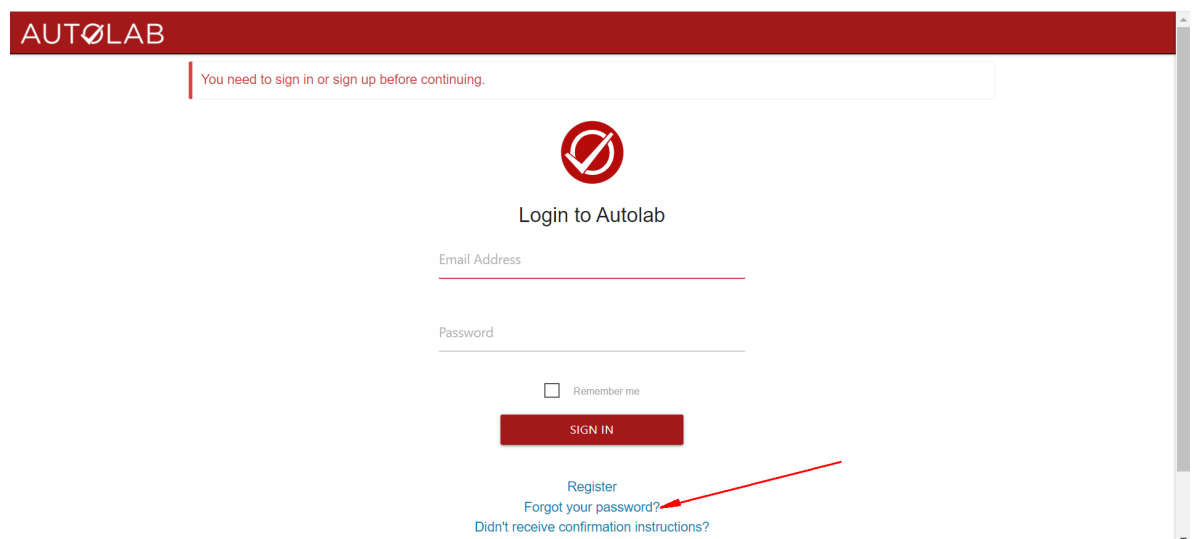
1) 网址<https://211.81.55.151/>

2) 第一次进入会提示非私密链接，点击 **高级**->**继续前往211.81.55.151 (不安全)**



3) 登录

初次登录选择 忘记密码->填写之前统计时填写的邮箱->点击按钮 SEND ME...



Forgot your password?

Email 填写统计时所填写的邮箱

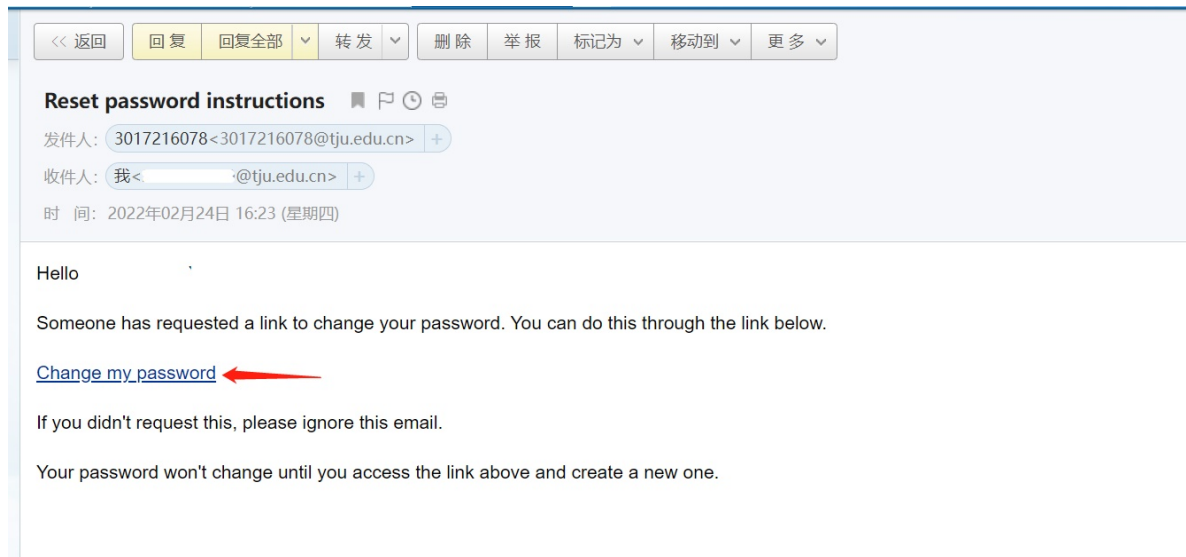
SEND ME RESET PASSWORD INSTRUCTIONS

[Sign in](#)
[Register](#)
[Didn't receive confirmation instructions?](#)

[Autolab Project](#) · [Contact](#) · [GitHub](#) · [Facebook](#) · [Logout](#)

v2.7.0

登录邮箱确认



设置8位以上密码 -> 点击按钮 CHANGE MY PASSWORD

Change your password

New password

8位以上密码

Confirm new password

CHANGE MY PASSWORD

[Sign in](#)
[Register](#)
[Didn't receive confirmation instructions?](#)

[Autolab Project](#) · [Contact](#) · [GitHub](#) · [Facebook](#) · [Logout](#)

v2.7.0

登录

登录成功可以看到课程

AUTOLAB

2021244029 tyf

Signed in successfully.

Courses

Current

SocketProgramming
(2022spring)

week4-concurrent

week2-get head post

week3-pipeline

week1-echo server

2. 作业提交

1) 压缩工具

- 压缩工具：Bandizip



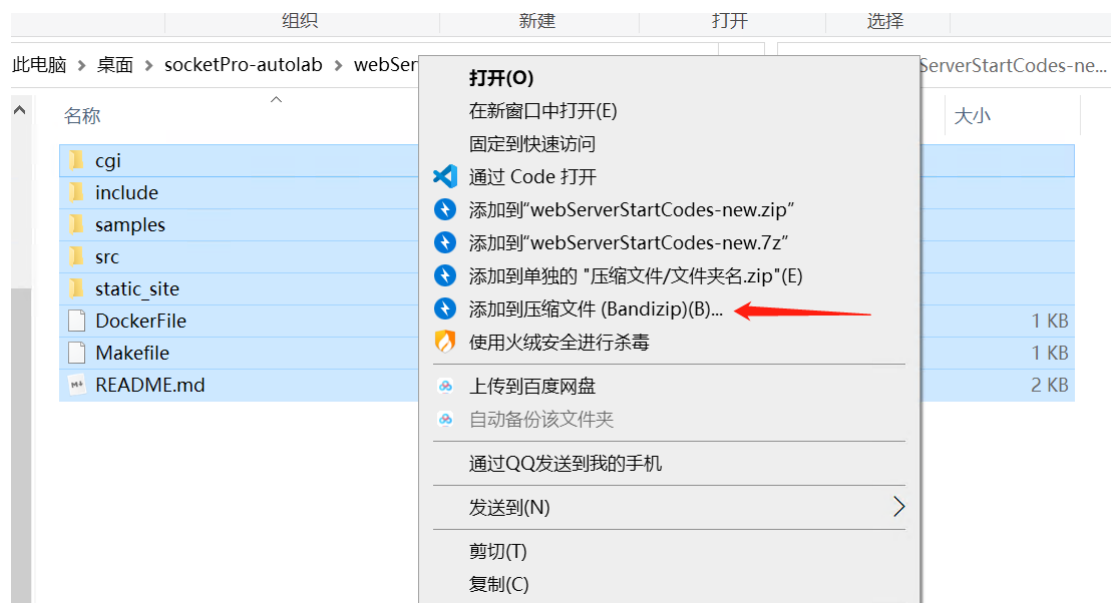
- 压缩软件下载地址：<http://www.bandisoft.com/>
- 压缩格式：.tar

2) 压缩方式

- 进入文件夹webServerStartCodes-new
- 全选
- 右键点击添加到压缩文件(Bandizip)(B)...
- 压缩格式选择TAR，开始压缩
- 压缩完成后关闭，得到压缩文件xxx.tar

桌面 > socketPro-autolab > webServerStartCodes-new

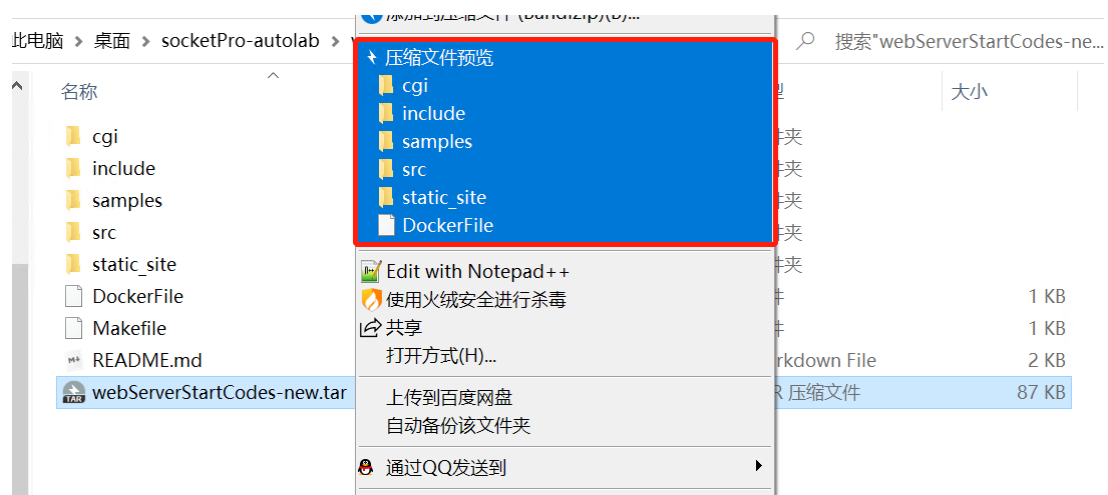
| 名称 | 修改日期 | 类型 | 大小 |
|-------------|-----------------|---------------|------|
| cgi | 2022/2/23 11:44 | 文件夹 | |
| include | 2022/2/23 11:44 | 文件夹 | |
| samples | 2022/2/23 11:44 | 文件夹 | |
| src | 2022/2/23 11:44 | 文件夹 | |
| static_site | 2022/2/23 11:44 | 文件夹 | |
| DockerFile | 2021/9/1 6:47 | 文件 | 1 KB |
| Makefile | 2022/2/23 22:10 | 文件 | 1 KB |
| README.md | 2021/9/1 6:47 | Markdown File | 2 KB |



| | |
|-----------------------------|-----------------|
| cgi | 2022/2/23 11:44 |
| include | 2022/2/23 11:44 |
| samples | 2022/2/23 11:44 |
| src | 2022/2/23 11:44 |
| static_site | 2022/2/23 11:44 |
| DockerFile | 2021/9/1 6:47 |
| Makefile | 2022/2/23 22:10 |
| README.md | 2021/9/1 6:47 |
| webServerStartCodes-new.tar | 2022/2/24 17:13 |

3) 压缩文件注意事项

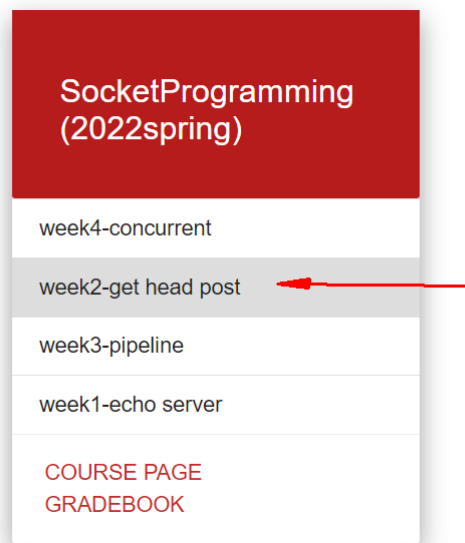
- 预览压缩包可以看到里面直接是子目录，不可再有一级主目录



- 文件夹中必须包含 include、src、static_site、Makefile
- 第一周作业Makefile中将./echo_server.c编译为可执行文件./echo_server，不要改名
- 后三周可执行文件应编译为./liso_server
- 代码中端口设置ECHO_PORT 9999，不要更改

4) 作业提交

- 任意选择某一周进入，完善信息，填写Nickname（可填学号）
- 完善信息后重新从主页面进入，选择对应周提交作业
- 提交作业为刚刚压缩的.tar文件



week2-get head post

Options

[View handin history](#)

[View writeup](#)

[Download handout](#)

🕒 Due: March 21st 2022, 6:04 pm CST

📅 Last day to handin: March 21st 2022, 6:04 pm CST

Drag a file here to hand in. Click to select a file.

Files do not submit automatically.

点击此框

☐ I affirm that I have complied with this course's academic integrity policy as defined in the syllabus.

SUBMIT

(unlimited submissions left)

week2-get head post

Options

[View handin history](#)

[View writeup](#)

[Download handout](#)

🕒 Due: March 21st 2022, 6:04 pm CST

📅 Last day to handin: March 21st 2022, 6:04 pm CST

📄 webServerStartCodes-new.tar

Last modified: February 24th 2022, 5:13 pm

Lines of code: 1562

File size: 87.0 kb

☒ I affirm that I have complied with this course's academic integrity policy as defined in the syllabus.

SUBMIT

(unlimited submissions left)

- 提交后跳转到如下网页，等待一分钟后刷新网页可以看到成绩

← → ↻ 不安全 | <https://211.81.55.151/courses/SocketProgramming/assessments/week2getheadpost/history> 应用 537server GitHub 哔哩哔哩 Bing 百度 百度翻译 天大网站 学习网站 论文 计网相关 搜狗翻译 - 我的贴... DeepL翻译

AUTOLAB Gradebook Jobs 202

SocketProgramming (2022spring) » week2-get head post » Handin History

Submitted file 2021244029@tju.edu.cn_1_Liso.tar (Job ID = 4) for autograding. Refresh the page to see the results.

| Ver | File | Submission Date | lab2 (100.0) | Late Days Used | Total Score |
|-----|----------------------------------|---------------------------|--------------|-----------------------|-------------|
| 1 | 2021244029@tju.edu.cn_1_Liso.tar | 2022-02-24 17:47:18 +0800 | -- | Submitted 0 days late | -- |

Page loaded in 0.00756784 seconds

Autolab Project · Contact · GitHub · Facebook · Logout v2.7.0

- 点击成绩进入可查看详情

| Ver | File | Submission Date | lab2 (100.0) | Late Days Used | Total Score |
|-----|----------------------------------|---------------------------|--------------|-----------------------|-------------|
| 1 | 2021244029@tju.edu.cn_1_Liso.tar | 2022-02-24 17:47:18 +0800 | 0.0 | Submitted 0 days late | 0.0 |

Page loaded in 0.012334442 seconds

Autolab Project · Contact · GitHub · Facebook · Logout v2.7.0

- 根据错误可自行调整代码

↻ 不安全 | <https://211.81.55.151/courses/SocketProgramming/assessments/week2getheadpost/viewFeedback?feedback=6&...> 537server GitHub 哔哩哔哩 Bing 百度 百度翻译 天大网站 学习网站 论文 计网相关 搜狗翻译 - 我的贴...

```
gcc -Werror obj/echo_server.o -o echo_server
gcc -Iinclude -g -Wall -c src/echo_client.c -o obj/echo_client.o
gcc -Werror obj/echo_client.o -o echo_client
make[1]: Leaving directory '/home/autograde/autolab/Liso-handout'
Running
400 Error: Data received is unexpected!
404 Error: Data received is unexpected!
501 Error: Data received is unexpected!
505 Error: Data received is unexpected!
warning: Timeout reached
get: response error!
warning: Timeout reached
head: response error!
post : correct response
post : correct response
post: didn't parsing, error!
400 : response error!
warning: Timeout reached
404 : response error!
501 : response error!
warning: Timeout reached
505 : response error!
{"scores": {"lab2": 0.00}}
```

Score for this problem: 0.0

- 作业提交次数不限，统计最后一次提交成绩
- 如对成绩有异议可向助教申请人工检阅