

⚠ There are pending changes in your queries that haven't been applied.

Apply changes

Discard changes



Sales Of Departmental Stores

All



All



All



All



Clear

sales index
81.70

YTD Sales
2.00bn

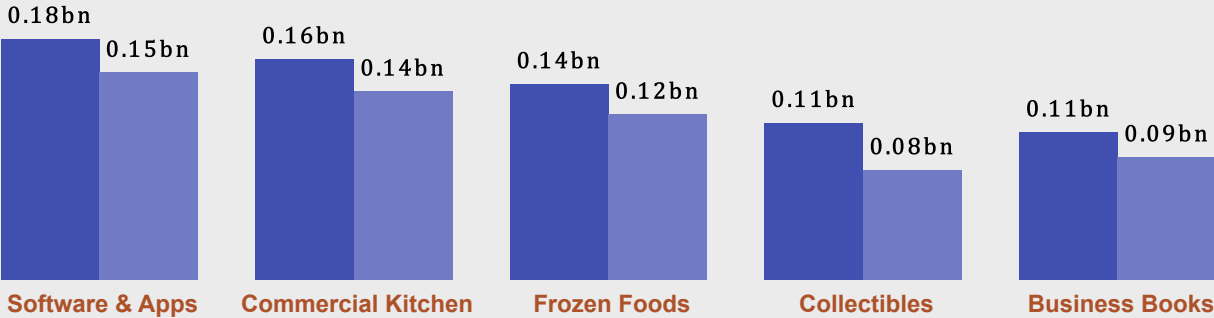
2012 Sales
2.00bn

Sales 2011
2.45bn

Department Name	Sales Index	Sum of Weekly_Sales
Aquatics	77.84	67,400,285.51
Arts & Crafts	85.56	21,773,750.43
Astronomy	84.35	66,565,374.40
Automotive	81.56	13,924,659.09
Baby Essentials	84.21	111,569,458.03
Bakery	87.47	53,932,127.36
Beauty & Cosmetics	84.07	128,912,417.47
Bedding & Bath	84.38	130,038,975.66
Beverages	6,923.23	139.06
Bicycles & Accessories	72.40	2,352,575.63
Books & Magazines	80.30	38,897,216.08
Business Books	83.11	197,663,588.55
Camping & Outdoors	77.89	19,446,709.84
Cleaning Supplies	5.86	6,182.87
Collectibles	69.89	195,216,073.03
Total	81.70	4,448,332,866.70

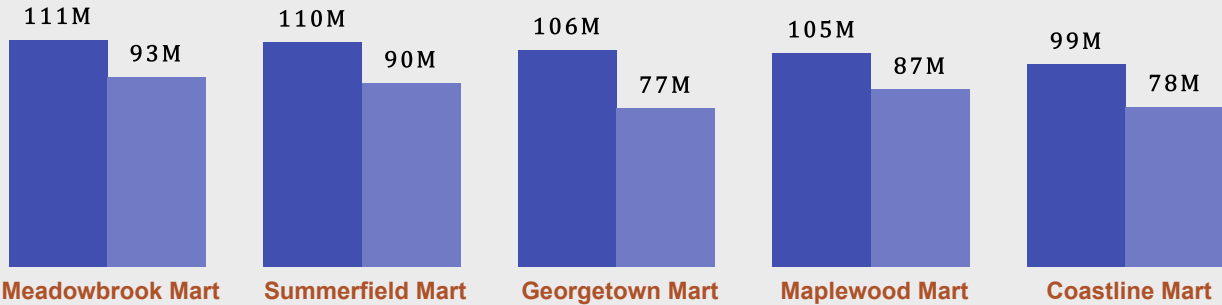
Sales By Department

● Sales 2011 ● Sales 2012



Sales By Stores

● Sales 2011 ● Sales 2012



Top Stores and Managers

All

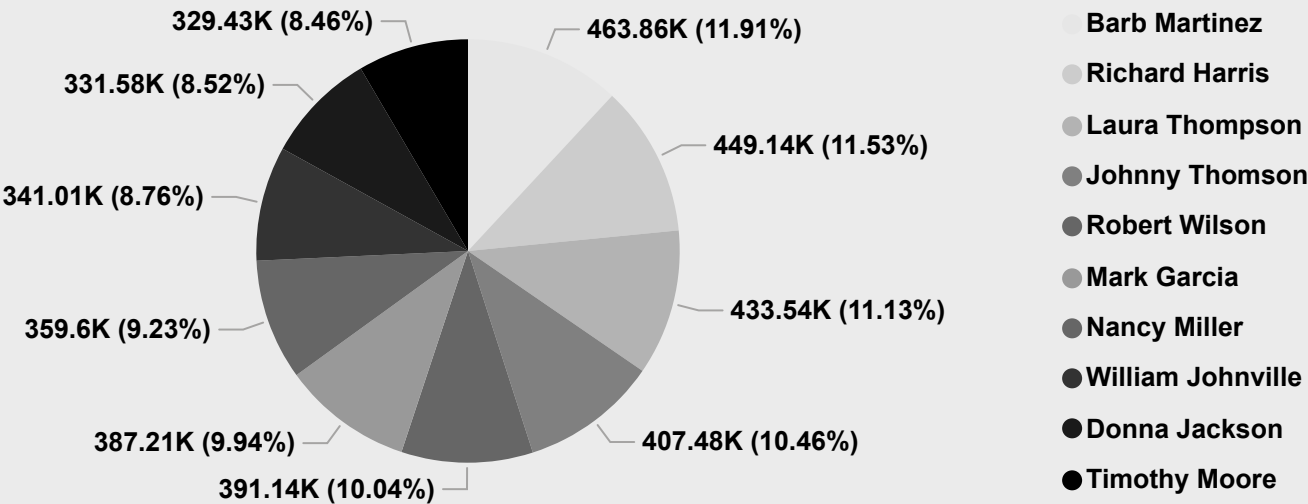
All

All

All

Clear

Commission YTD by Manager Name



Manager Name	Store Name	Sales 2012	Commission	Total Sales
Anthony Smith	Twin Pines	22,612,774.69	248,471.35	49,694,270.46
Barb Martinez	Meadowbrook Mart	92,771,189.24	1,019,317.41	203,863,482.57
Barbara Martin	Eaglewood Mart	14,187,373.72	148,427.84	29,685,568.39
Betty Harris	Silverton Mart	41,172,407.34	457,564.75	91,512,950.27
Charles Robinson	Edgewater Mart	29,490,505.71	329,624.56	65,924,911.43
Christopher Davis	Dawnville Mart	58,767,978.75	655,207.56	131,041,512.54
Daniel Jones	Elmwood Mart	58,184,065.68	643,538.24	128,707,648.57
Total		432,302,902.4	4,785,221.55	957,044,309.02

Department Name	Store Name	Sales 2011	Sales 2012
Software & Apps	Maplewood Mart	8,487,028.35	7,511,279.72
Software & Apps	Summerfield Mart	8,595,537.34	7,446,276.43
Software & Apps	Meadowbrook Mart	8,405,121.25	7,348,088.76
Software & Apps	Parkdale Mart	8,527,670.75	7,313,583.29
Software & Apps	Georgetown Mart	9,629,568.58	7,299,746.10
Commercial Kitchen	Meadowbrook Mart	7,721,576.51	6,857,725.45
Commercial Kitchen	Summerfield Mart	7,629,207.10	6,567,224.75
Commercial Kitchen	Parkdale Mart	7,252,149.29	6,318,619.14
Commercial Kitchen	Maplewood Mart	7,016,122.41	6,258,754.58
Software & Apps	Lakeview Mart	7,061,703.69	6,110,305.89
Software & Apps	Timberwood Mart	7,619,980.54	6,099,153.45
Software & Apps	Clearwater Mart	6,792,152.03	5,643,731.32
Commercial	Georgetown Mart	7,564,999.25	5,500,164.79
Total		2,448,200,007.35	2,000,132,859.35