


Build visuals with your data

Select or drag fields from the **Data** pane onto the report canvas.





BMW CAR DATASET

YEAR

1996

1997

1998

1999

AVERAGE PRICE

31K

MAXIMUM PRICE

90K

MINIMUM PRICE

14K

TOTAL PRICE

108M

TOTAL TAX

507K

AVERAGE ENGINE SIZE

2.17

FUEL TYPE

All

ENGIN SIZE

All

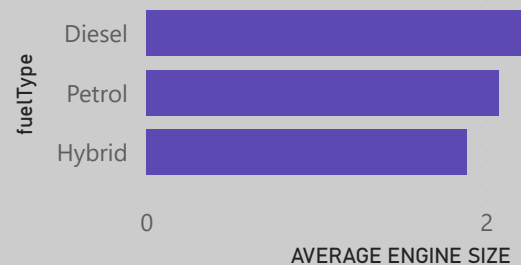
YEAR

All

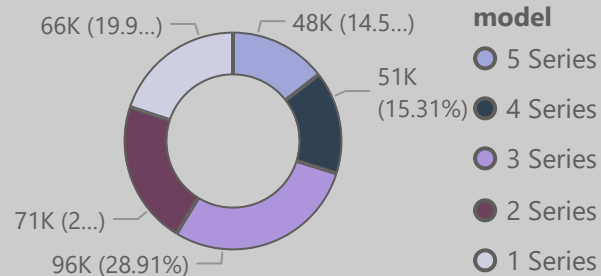
MILEAGE

All

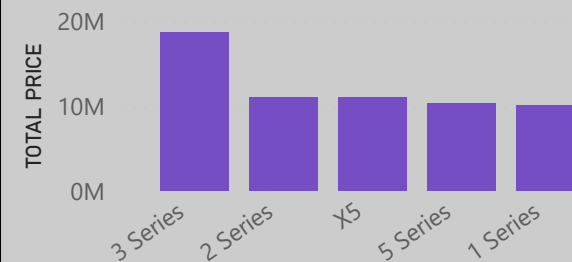
AVERAGE ENGINE SIZE BY FUEL TYPE




TOTAL TAX BY MODEL



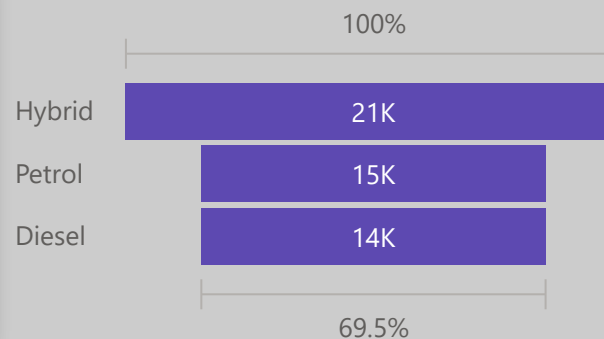
TOTAL PRICE BY MODEL



SUM OF PRICE BY MILEAGE



MINIMUM PRICE BY FUEL TYPE



TOTAL PRICE BY TRANSMISSION

