



# Highway Cookie Store

- Has Chocolate
- No Chocolate

Sales  
Page >>

Time  
Intelligence >>




5  
Customers

353M  
Total Order


\$1.97M  
Total Cost

\$4.69M  
Total Revenue

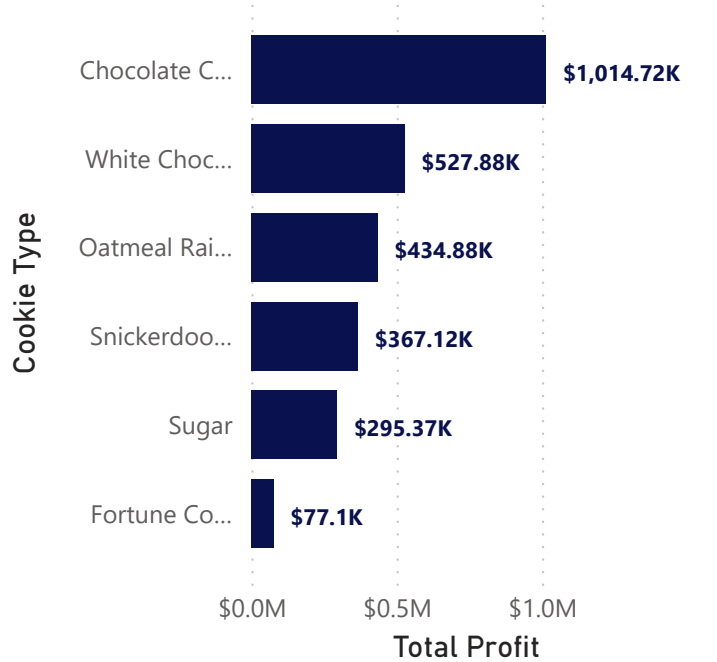
\$2.72M  
Total Profit



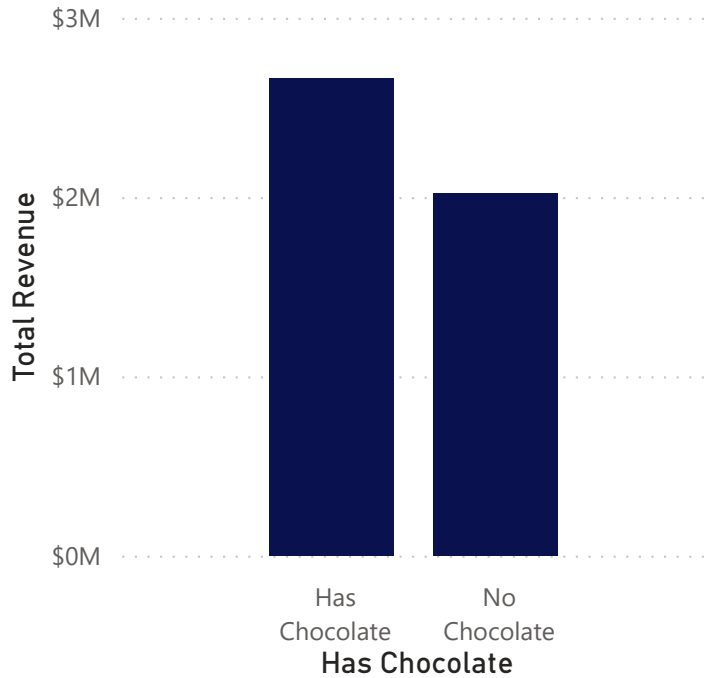
Total Profit by Name



Total Profit by Cookie Type

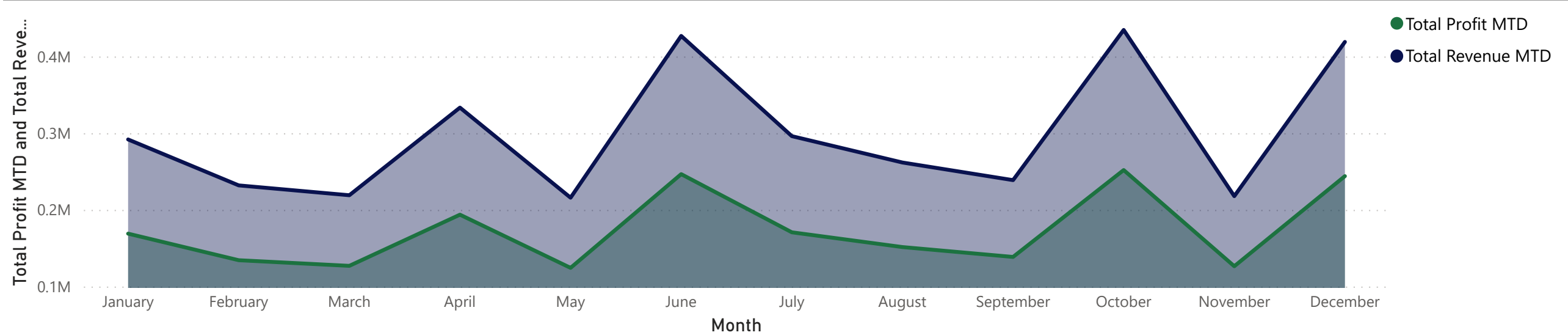


Total Revenue with Chocolate

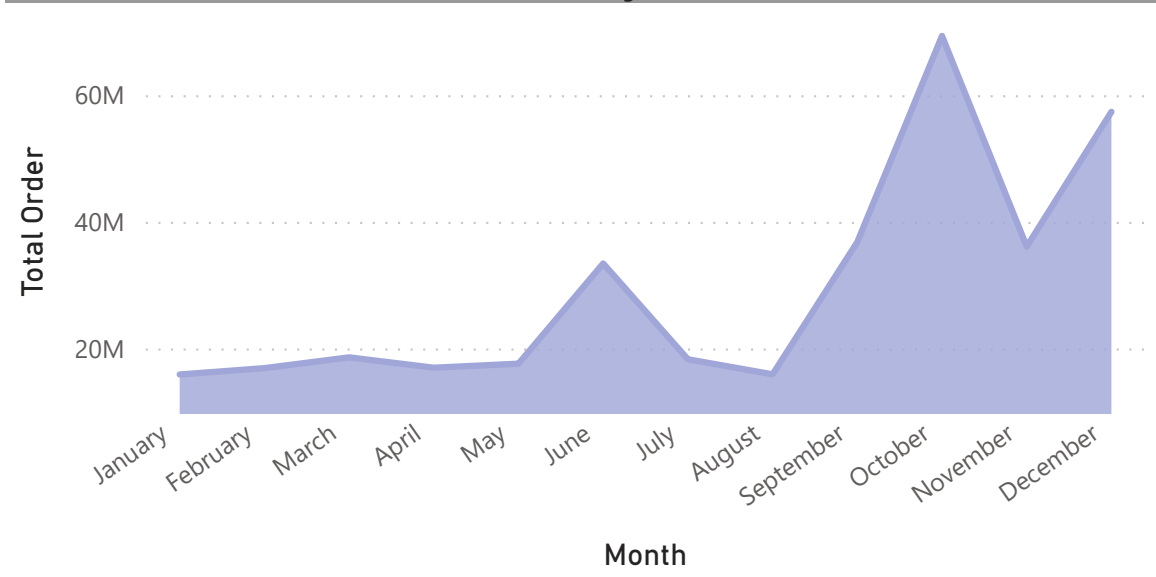




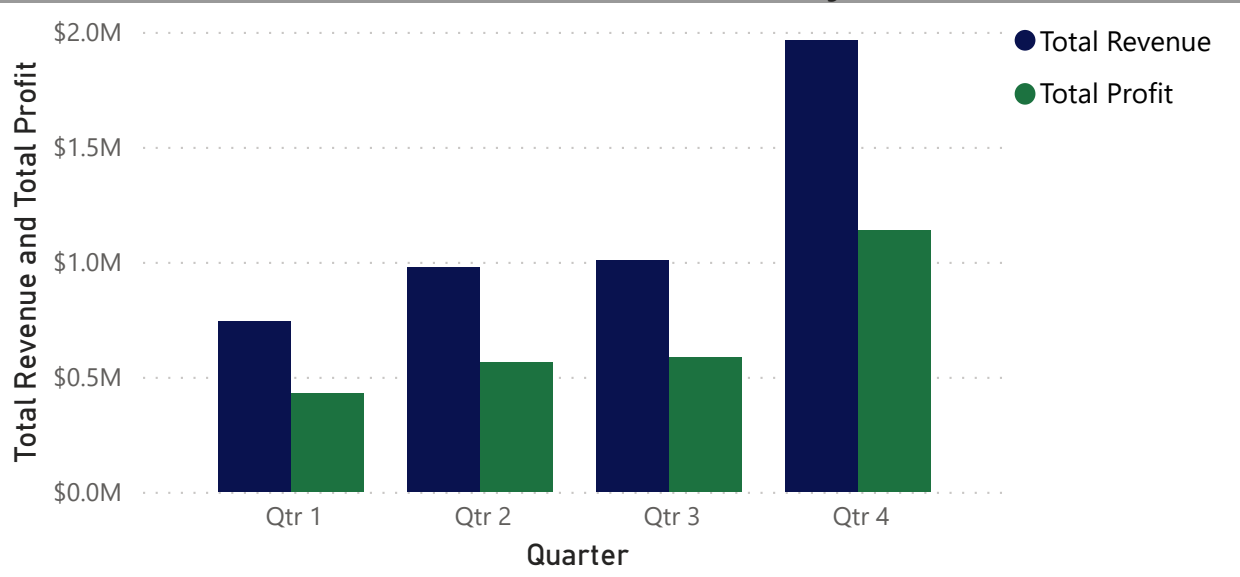
Total Profit MTD and Total Revenue MTD by Month



Total Order by Month



Total Revenue and Total Profit by Quarter



Year	Total Order	Total Order MTD	Total Order PY	Total Order YoY	Total Order YoY%	Total Order YTD
☐ 2019	<b>91,245,985</b>	<b>18,871,518</b>		<b>91,245,985</b>	<b>100.0 %</b>	<b>91245985</b>
☐ September	19,541,514	19,541,514		19,541,514	100.0 %	19541514
☐ October	35,297,721	35,297,721		35,297,721	100.0 %	54839235
☐ November	17,535,232	17,535,232		17,535,232	100.0 %	72374467
☐ December	18,871,518	18,871,518		18,871,518	100.0 %	91245985
☐ 2020	<b>261,990,969</b>	<b>38,505,114</b>	<b>91,245,985</b>	<b>170,744,984</b>	<b>153.4 %</b>	<b>261990969</b>
☐ January	15,892,543	15,892,543		15,892,543	100.0 %	15892543
☐ February	16,895,592	16,895,592		16,895,592	100.0 %	32788135
☐ March	18,598,200	18,598,200		18,598,200	100.0 %	51386335
☐ April	16,962,921	16,962,921		16,962,921	100.0 %	68349256
☐ May	17,602,578	17,602,578		17,602,578	100.0 %	85951834
☐ June	33,429,298	33,429,298		33,429,298	100.0 %	119381132
☐ July	18,294,657	18,294,657		18,294,657	100.0 %	137675789
☐ August	15,917,499	15,917,499		15,917,499	100.0 %	153593288
☐ September	17,267,007	17,267,007	19,541,514	-2,274,507	-759.2 %	170860295
☐ October	34,068,601	34,068,601	35,297,721	-1,229,120	-2771.8 %	204928896
☐ November	18,556,959	18,556,959	17,535,232	1,021,727	1816.2 %	223485855
☐ December	38,505,114	38,505,114	18,871,518	19,633,596	196.1 %	261990969
<b>Total</b>	<b>353,236,954</b>	<b>38,505,114</b>	<b>91,245,985</b>	<b>261,990,969</b>	<b>134.8 %</b>	<b>261990969</b>