

IBM HR EMPLOYEE ATTRITION AND PERFORMANCE ANALYSIS DASHBOARD

TOTAL NUMBER OF EMPLOYEE

1470

WORKING YEARS

18 60

AVERAGE MONTHLY INCOME

6502.93

NUMBER OF ATTRITED EMPLOYEE


237

NUMBER OF JOB ROLE

9

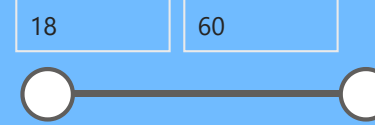
NUMBER OF DEPARTMENT

3



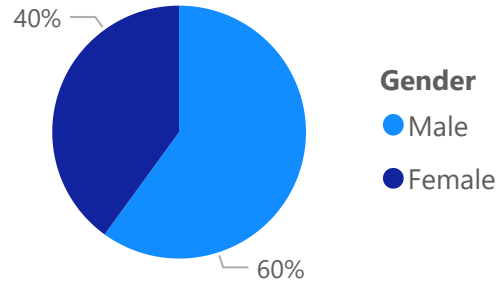


Number Of Employees
1470

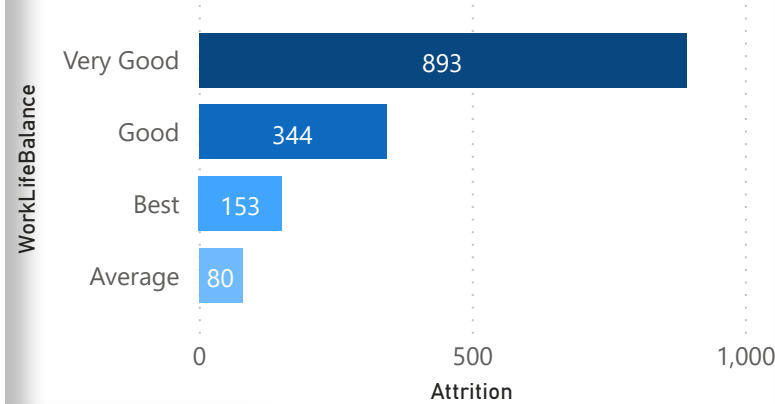


1470

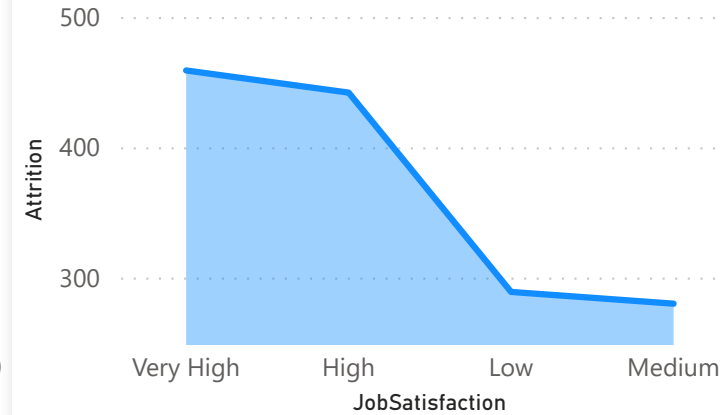
Attrition by Gender



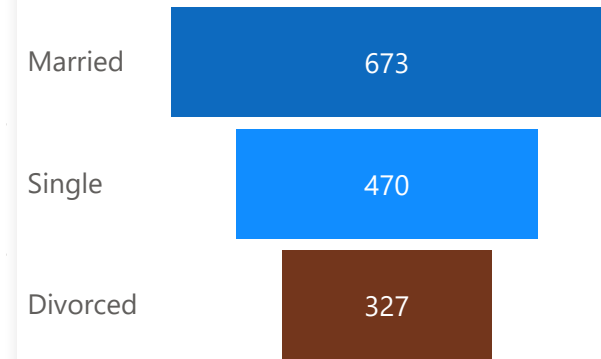
Attrition by WorkLifeBalance



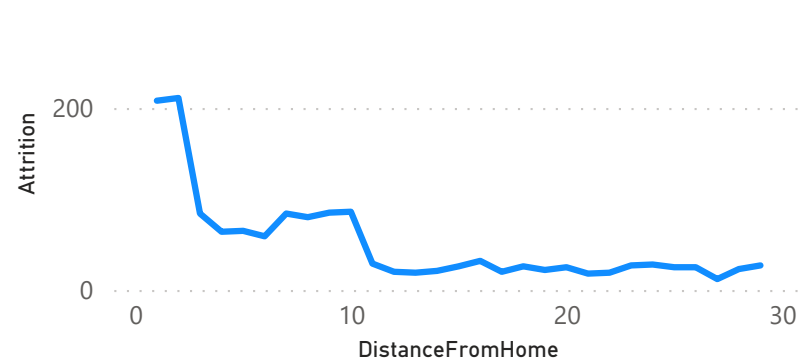
Attrition by JobSatisfaction



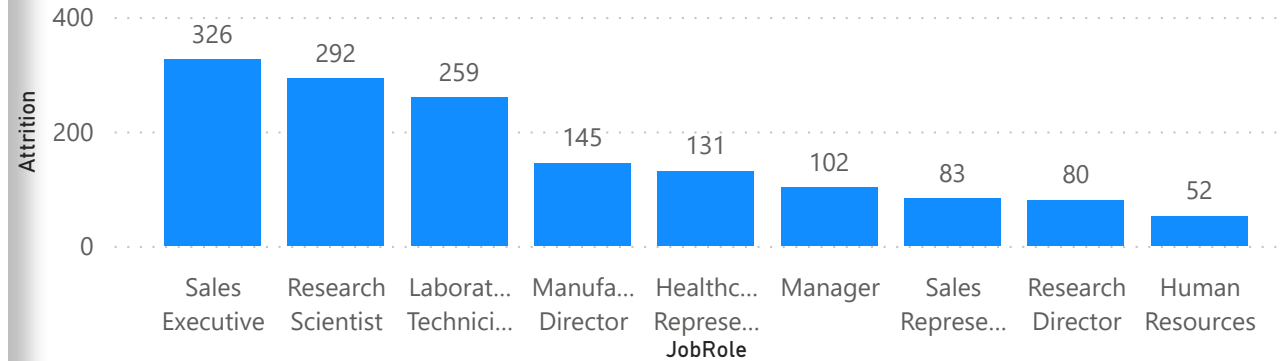
Attrition by MaritalStatus



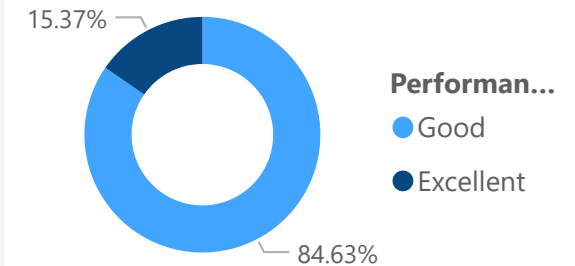
Attrition by DistanceFromHome



Attrition by JobRole



Attrition by PerformanceRating



EducationField	EmployeeCount	Average of HourlyRate	Average of DailyRate	Average of MonthlyIncome	Average of MonthlyRate	Average of Age
Human Resources	27	60.89	675.26	7241.15	14810.74	37.04
Life Sciences	606	66.83	804.43	6463.29	14530.13	37.11
Marketing	159	66.15	727.84	7348.58	14076.94	37.92
Medical	464	65.28	822.80	6510.04	14295.06	36.84
Other	82	62.37	796.02	6071.55	13270.78	35.37
Technical Degree	132	66.62	842.13	5758.30	14210.36	36.12
Total	1470	65.89	802.49	6502.93	14313.10	36.92

Attrition by EnvironmentSatisfaction

