

Employees Attrition Dash Board

Finding Attrition Data by Enviroment Satisfaction

All

Count of
Employee

1.47K

Lay Off Count

237

Attrition Rate

16.1%

Average Age

36.92

Avg Salary

6.50K

Avg Work Exp

7.00

Sum of Attrition Count by Gender

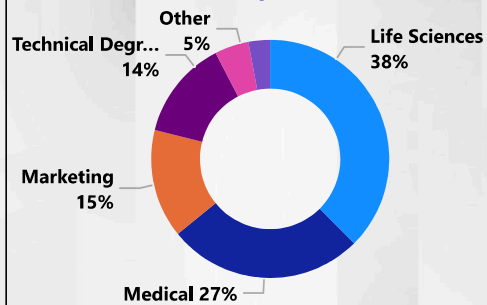
Male

150

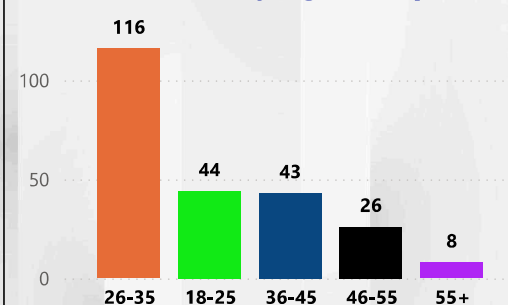
Female

87

Attrition Count by EducationField



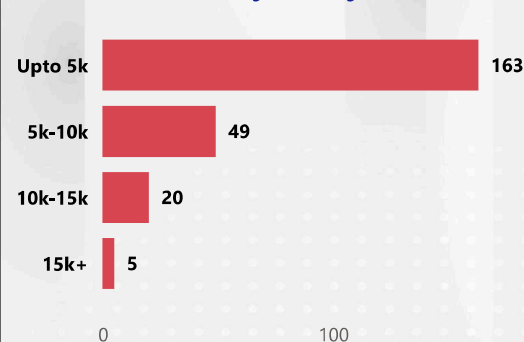
Attrition Count by Age Group



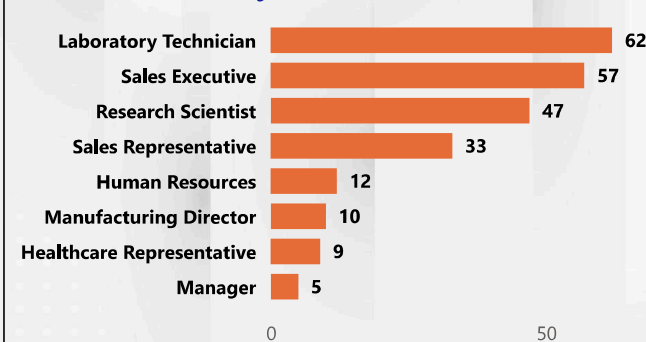
Attrition by Job Satisfaction and Job Role

JobRole	1	2	3	4	Total
Healthcare Representative	2	2	1	4	9
Human Resources	5	2	3	2	12
Laboratory Technician	20	8	21	13	62
Manager	1	2	1	1	5
Manufacturing Director	2	2	4	2	10
Research Director	0	1	1	0	2
Research Scientist	13	10	15	9	47
Sales Executive	16	9	18	14	57
Sales Representative	7	10	9	7	33

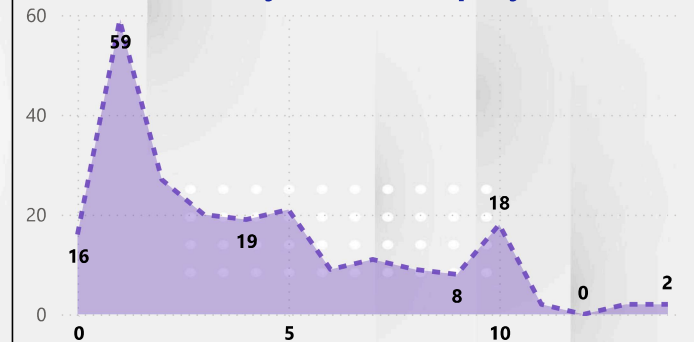
Attrition Count by Salary Slab



Attrition Count by JobRole



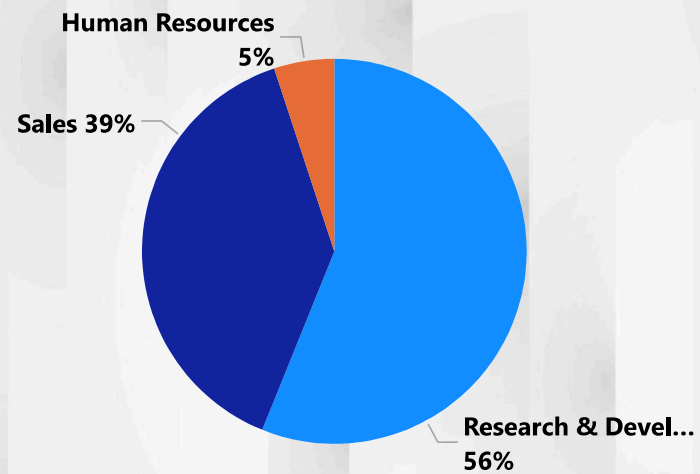
Attrition Count by YearsAtCompany



Finding Attrition Data by Enviroment Satisfaction

All

Attrition Count by Department



Attrition Count by MaritalStatus

