


OOG d.o.o  
Brezje 80e  
Slovenia

# H2O-Pal – images



*Figure 1: Bottle mount – top view.*




*Figure 2 Bottle mount – side view.*



*Figure 3: Bottle mount – bottom view.*




*Figure 4: Main module – top view.*




*Figure 5: Main module – side view.*



*Figure 6: Main module – bottom view.*



*Figure 7: Main module – disassembly 1.*



*Figure 8: Main module – disassembly 2.*



Figure 9: Main module – disassembly 3.




Figure 10: Main module – PCB top.




Figure 11: Main module – PCB bottom.



