

Test Setup Photographs for the CS_Tag1

1. Radiated Emissions

1.1. Configuration 1: Transmitter emissions < 1 GHz




Photo 1




Photo 2

Radiated Emissions (continued)

1.2. Configuration 2: Transmitter emissions > 1 GHz




Photo 1

Conducted measurements

1.3. Configuration 1:




Photo 1