

Controlled by EMC32

RBW 3 MHz

Delta 1 [T1]

*VSW 3 MHz

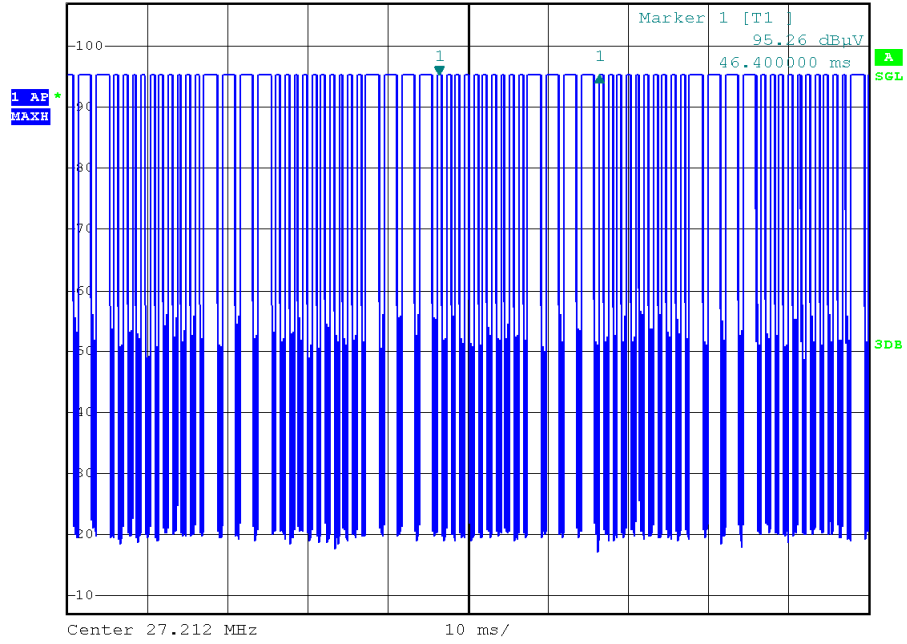
0.04 dB

Ref 107 dBuV

*Att 10 dB

SWT 100 ms

20.000000 ms



Controlled by EMC32

RBW 3 MHz

Delta 1 [T1]

*VSW 3 MHz

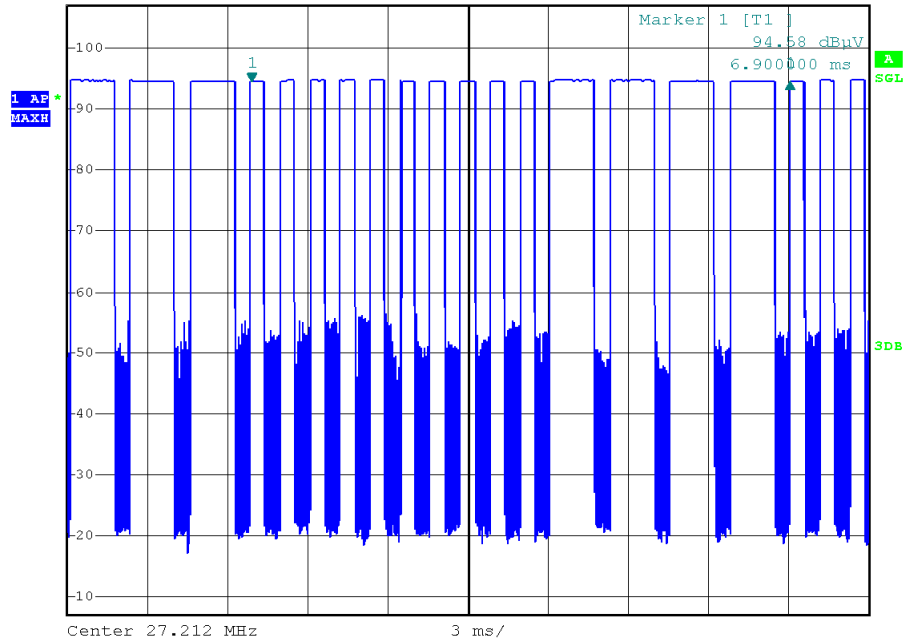
-0.01 dB

Ref 107 dBuV

*Att 10 dB

SWT 30 ms

20.175000 ms



Controlled by EMC32

RBW 3 MHz

Delta 1 [T1]

*VBW 3 MHz

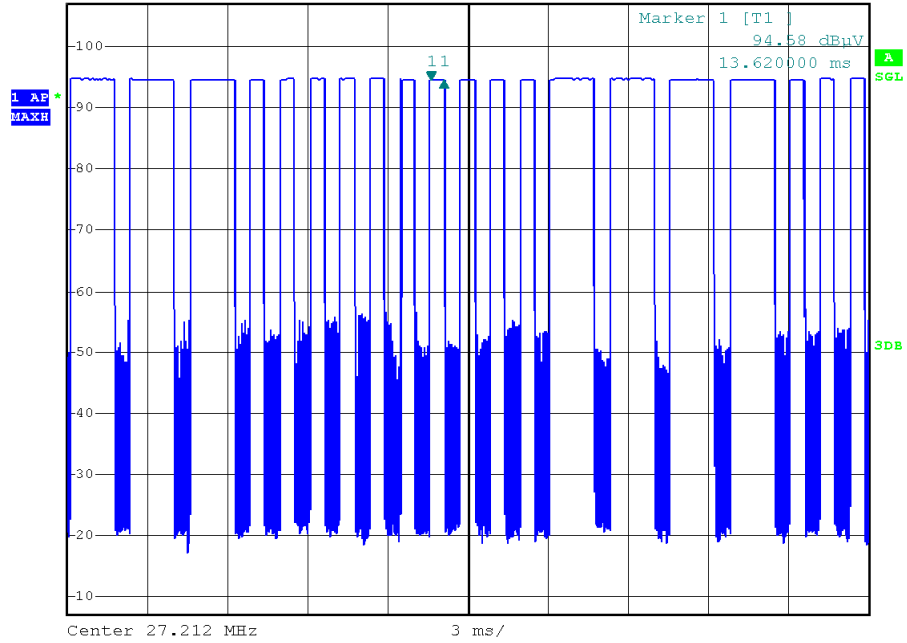
-0.01 dB

Ref 107 dBuV

*Att 10 dB

SWT 30 ms

495.000000 μ s



Controlled by EMC32

RBW 3 MHz

Delta 1 [T1]

*VBW 3 MHz

-0.00 dB

Ref 107 dBuV

*Att 10 dB

SWT 30 ms

1.635000 ms

