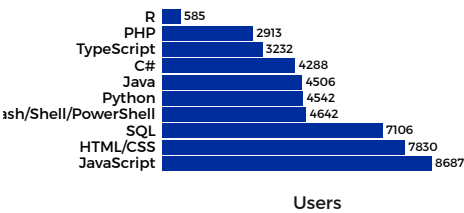
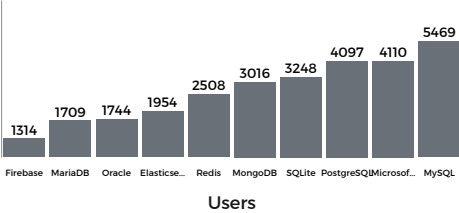


Current Technology Usage.

Top 10 Languages



1 Top 10 Databases

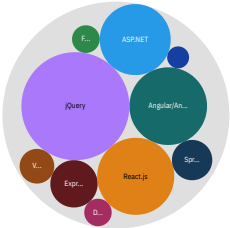


2

Plataforms :



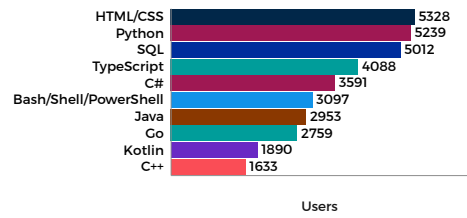
Top 10 Web Frames



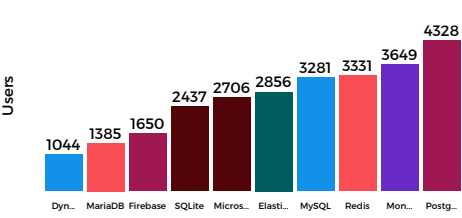
3

Future Technology Trend1


Top 10 Languages Desired



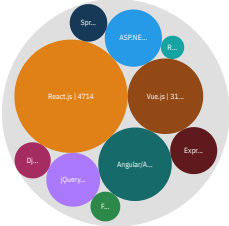
4 Top 10 Database Desire



Plataforms Desired Next Year

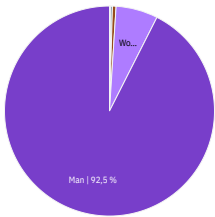


Top 10 WebFrames Desired

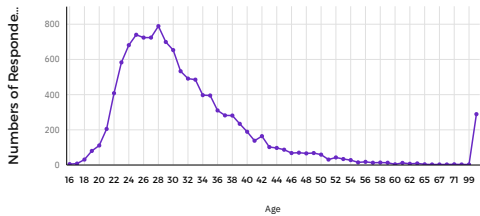


Demographics

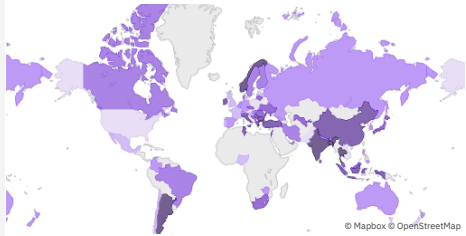
Respondent por Gender



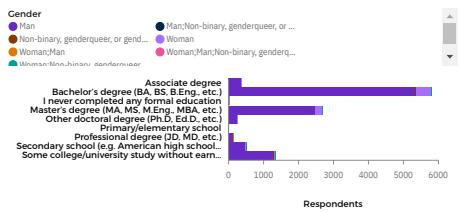
Respondent por Age



Respondent por Country



Respondent Count by Gender, classified by Formal Education Level



Filtros aplicados a las visualizaciones:

Widget 1

LanguageWorkedWith Incluye: C#, HTML/CSS, Java, JavaScript, PHP, Python, SQL, TypeScript, Bash/Shell/PowerShell, R

Widget 2

DatabaseWorkedWith Entre 1000 y 5469

Widget 3

WebFrameWorkedWith Incluye: Angular/Angular.js, Django, Flask, Spring, Vue.js, jQuery, React.js, Laravel, Express, ASP.NET

Widget 4

LanguageDesireNextYear Entre 1620 y 6611

Widget 5

DatabaseDesireNextYear Entre 1004 y 4328

Widget 6

WebFrameDesireNextYear Entre 911 y 4714

Widget 7

Gender Excluye: (ningún valor)

Widget 8

EdLevel Excluye: (ningún valor)

Gender Excluye: (ningún valor)