


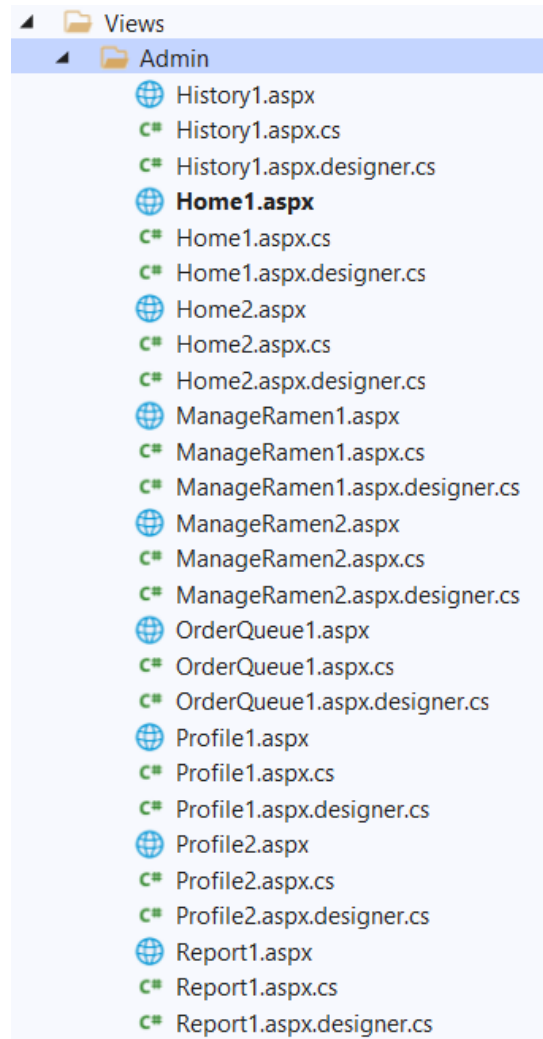
Project – External Documentation	
<BM01 LAB - COMP6114001> <Course Name>	
<Even> Semester Year <2022/2023>	

- **Project Title**
RAAMEN

- **Introduction**

RAAMEN is a web-based online ramen selling application. It is a great place for buyer to buy ramen and for seller to sell their shows. The CEO of **RAAMEN** wants to hire your team to build this application. Before working there, you are given an assignment to make a simple version of this application. You may find some features which don't make sense. But remember, it is just an assignment to improve and test your skill.

- **Report / Documentation**
2.1. Admin



Home

RAAMEN

Home	Manage Ramen	OrderQueue	History	Report	Profile	Logout
ContentPlaceholder1 (Custom) >						
User ID	Username	Role ID	Email	Gender	Actions	
Databound	Databound	Databound	Databound	Databound	Edit	Delete
Databound	Databound	Databound	Databound	Databound	Edit	Delete
Databound	Databound	Databound	Databound	Databound	Edit	Delete
Databound	Databound	Databound	Databound	Databound	Edit	Delete
Databound	Databound	Databound	Databound	Databound	Edit	Delete

History

RAAMEN

Home	Manage Ramen	OrderQueue	History	Report	Profile	Logout
ContentPlaceholder1 (Custom) p						
ini page history						

Home 2

RAAMEN

Home	Manage Ramen	OrderQueue	History	Report	Profile	Logout
ContentPlaceholder1 (Custom) div						
Username: <input type="text"/>						
Email: <input type="text"/>						
Gender: Unbound ▼						
Update Cancel						

Manage Ramen

RAAMEN

Home	Manage Ramen	OrderQueue	History	Report	Profile	Logout
ContentPlaceholder1 (Custom)						
Ramen ID	Name	Meat ID	Broth	Price	Actions	
Databound	Databound	Databound	Databound	Databound	Edit	Delete
Databound	Databound	Databound	Databound	Databound	Edit	Delete
Databound	Databound	Databound	Databound	Databound	Edit	Delete
Databound	Databound	Databound	Databound	Databound	Edit	Delete
Databound	Databound	Databound	Databound	Databound	Edit	Delete
Insert New Ramen						

Manage Ramen 2

RAAMEN						
Home	Manage Ramen	OrderQueue	History	Report	Profile	Logout
ContentPlaceholder1 (Custom)						
Ramen Name: <input type="text"/>						
Meat ID: <input type="text" value="Unbound"/>						
Broth: <input type="text"/>						
Price: <input type="text"/>						
<input type="button" value="Update"/> <input type="button" value="Cancel"/>						

OrderQueue1

RAAMEN						
Home	Manage Ramen	OrderQueue	History	Report	Profile	Logout
ContentPlaceholder1 (Custom)						
ini page order queue						

Profile

RAAMEN

Home

Manage Ramen

OrderQueue

History

Report

Profile

Logout

ContentPlaceholder1 (Custom)

Username:

Email:

Gender:

Password:

Edit Profile

Profile2

RAAMEN

Home

Manage Ramen

OrderQueue

History

Report

Profile

Logout

ContentPlaceholder1 (Custom)

Username:

Email:

Gender:

Unbound

Password:

Save Profile

Cancel

Report 1

RAAMEN

Home

Manage Ramen

OrderQueue

History

Report

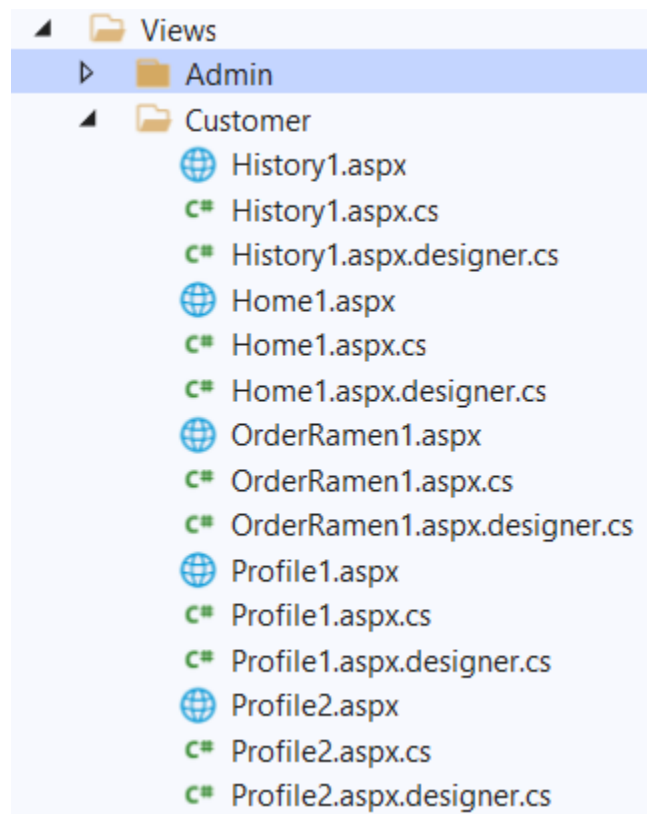
Profile

Logout

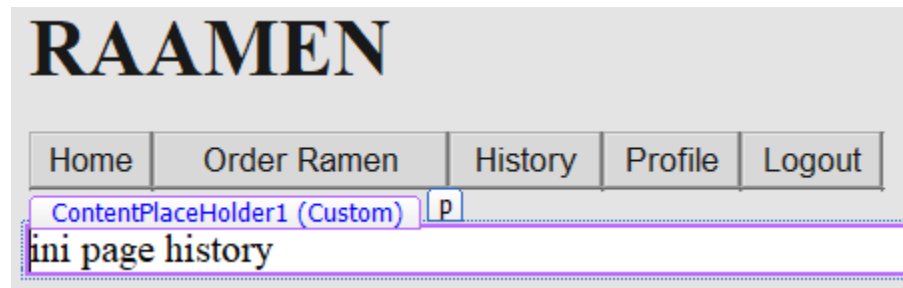
ContentPlaceholder1 (Custom)

ini page report

2.2. Customer



History1



Home1

RAAMEN

Home

Order Ramen

History

Profile

Logout

Ramen Name	Meat ID	Broth	Price
Databound	Databound	Databound	Databound
Databound	Databound	Databound	Databound
Databound	Databound	Databound	Databound
Databound	Databound	Databound	Databound
Databound	Databound	Databound	Databound

Order Ramen1

RAAMEN

Home

Order Ramen

History

Profile

Logout

Ramen Name	Meat ID	Broth	Price	Action
Databound	Databound	Databound	Databound	Add To Cart
Databound	Databound	Databound	Databound	Add To Cart
Databound	Databound	Databound	Databound	Add To Cart
Databound	Databound	Databound	Databound	Add To Cart
Databound	Databound	Databound	Databound	Add To Cart

Profile1

RAAMEN

Home Order Ramen History Profile Logout

ContentPlaceHolder1 (Custom) div

Username:

Email:

Gender:

Password:

Edit Profile

Profile2

RAAMEN

Home Order Ramen History Profile Logout

ContentPlaceHolder1 (Custom) div

Username:

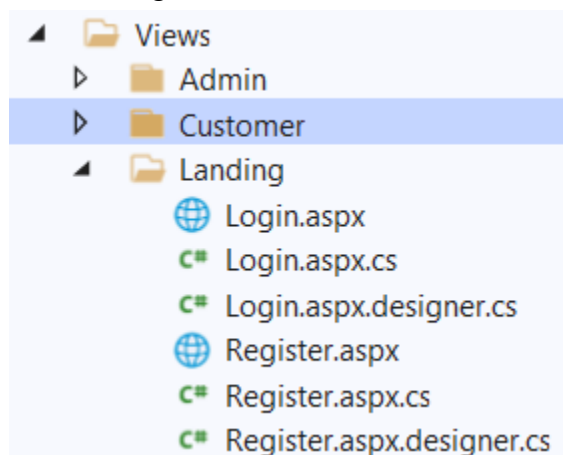
Email:

Gender: Unbound ▼

Password:

Save Profile Cancel

2.3. Landing



Login

RAAMEN

ContentPlaceholder1 (Custom)h3

LOGIN

Username:

Password:

[ErrorLabel]

☐ Remember Me

LoginRegister

Register

RAAMEN

ContentPlaceholder1 (Custom)h3

REGISTER

Username:

Email:

Gender:

Password:

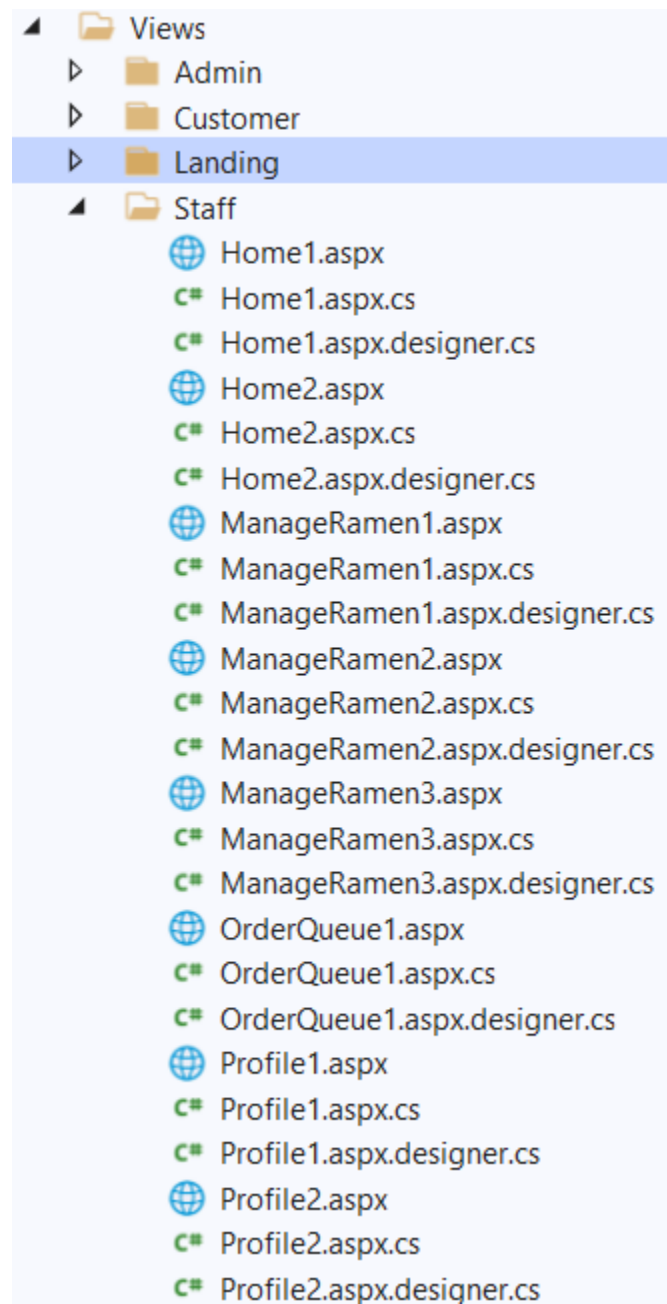
Confirm Password:

[ErrorLabel]

RegisterCancel

☐☐

2.4. Staff



Home1

RAAMEN

Home	Manage Ramen	div	Order Queue	Profile	Logout
ContentPlaceHolder1 (Custom)					
User ID	Username	Role ID	Email	Gender	Actions
Databound	Databound	Databound	Databound	Databound	Edit Delete
Databound	Databound	Databound	Databound	Databound	Edit Delete
Databound	Databound	Databound	Databound	Databound	Edit Delete
Databound	Databound	Databound	Databound	Databound	Edit Delete
Databound	Databound	Databound	Databound	Databound	Edit Delete

Home2

RAAMEN

Home	Manage Ramen	div	Order Queue	Profile	Logout
ContentPlaceHolder1 (Custom)					

Username:

Email:

Gender:

ManageRamen1

RAAMEN

Home	Manage Ramen	div	Order Queue	Profile	Logout
ContentPlaceHolder1 (Custom)					

Ramen ID	Name	Meat ID	Broth	Price	Actions
Databound	Databound	Databound	Databound	Databound	Edit Delete
Databound	Databound	Databound	Databound	Databound	Edit Delete
Databound	Databound	Databound	Databound	Databound	Edit Delete
Databound	Databound	Databound	Databound	Databound	Edit Delete
Databound	Databound	Databound	Databound	Databound	Edit Delete

ManageRamen2

RAAMEN

Home

Manage Ramen

Order Queue

Profile

Logout

ContentPlaceholder1 (Custom)div

Ramen Name:

Meat ID:

Unbound

Broth:

Price:

Update

Cancel

ManageRamen3

RAAMEN

Home

Manage Ramen

Order Queue

Profile

Logout

ContentPlaceholder1 (Custom)h3

Insert New Ramen

Ramen Name:

Meat ID:

Unbound

Broth:

Price:

Insert Ramen

Cancel

OrderQueue1

RAAMEN

Home

Manage Ramen

Order Queue

Profile

Logout

ContentPlaceholder1 (Custom)p

ini page order queue

Profile1

The screenshot shows the 'Profile' page of the RAAMEN application. At the top, the title 'RAAMEN' is displayed in a large, bold, serif font. Below the title is a navigation bar with links: 'Home', 'Manage Items', 'Order Queue', 'Profile', and 'Logout'. The 'Profile' link is highlighted. Below the navigation bar, there is a form with the following fields: 'Username:', 'Email:', 'Gender:', and 'Password:'. Each field has a corresponding text input box. Below these fields is a button labeled 'Edit Profile'. The form is enclosed in a light gray border.

Profile2

The screenshot shows the 'Profile' page of the RAAMEN application, similar to Profile1. The title 'RAAMEN' and navigation bar are the same. However, the 'Gender' field is a dropdown menu with the text 'Unbound' and a downward arrow. Below the 'Password' field, there are two buttons: 'Save Profile' and 'Cancel'. The form is enclosed in a light gray border.

- **Reference**

- <https://github.com/fdaniail29/RAAMEN>

- **Group Member**

- <2502003352>-<1st Muhammad Fahri Danial>
- <2501994090>-<2nd Christian Then>
- <2501999803>-<3rd Edrick Erickar Jeffry Soewandi>