



Formação Power BI Analyst

Desafio de projeto da DIO

Relatório de Vendas

Selecione a data:

01/09/2013



01/12/2014



118,73 Mi

Total de Vendas

1,13 Mi

Unidades Vendidas

9,21 Mi

Total de Descontos

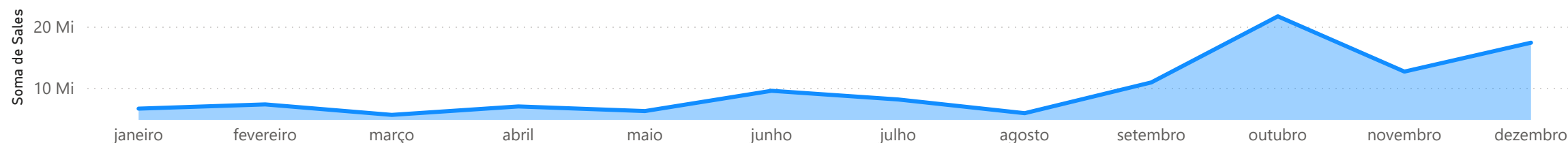
127,93 Mi

Soma de Gross Sales

101,83 Mi

Soma de COGS

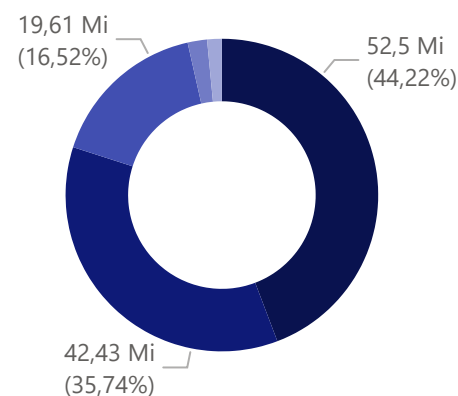
Soma de Sales por Mês



Vendas x Segmento (rosca)

Barras

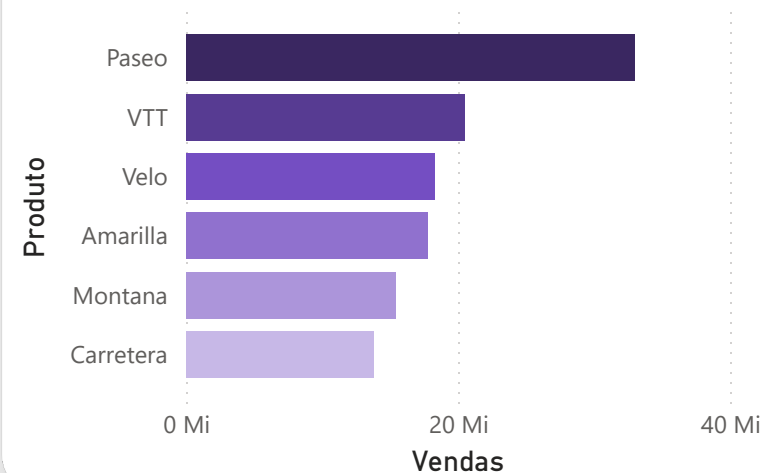
Rosca



Segment

- Government
- Small Business
- Enterprise
- Midmarket
- Channel Part...

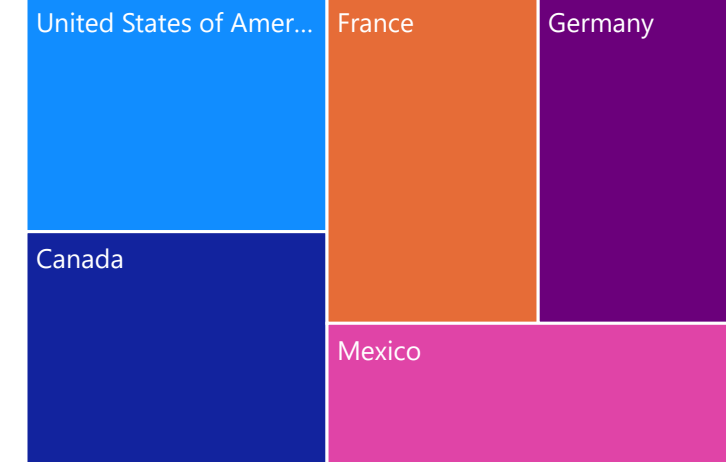
Vendas x Produto



Vendas x País (treemap)

Map

Treemap





Relatório de Lucro Detalhado

2013

2014

Year

2014

Country

Soma de Profit
16.893.702,26

2014

13.015.237,75

2013

3.878.464,51

France
2.969.688,61

Canada
2.725.557,11

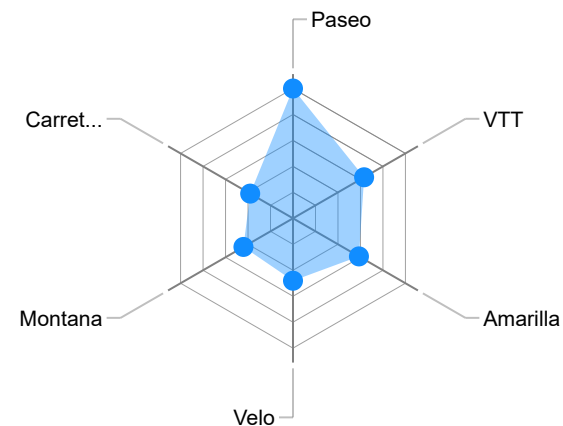
Germany
2.562.169,35

United States of Ameri...
2.442.969,84

Mexico
2.314.852,85

Soma de Profit por Product

Axis ● Soma de Profit



Soma de Profit por Segment

Government

Small Business

Channel...

M...

Soma de Profit por Trimestre

● Aumentar ● Diminuir ● Total

