

SUPERSTORE

01/01/2014

01/12/2017

Region

Central

East

South

West

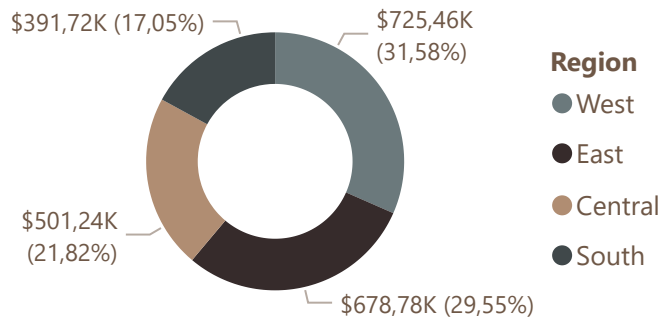
\$2,3M

Sales

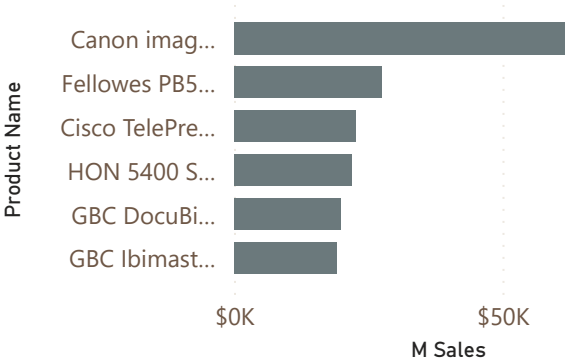
\$286,40K

Revenue

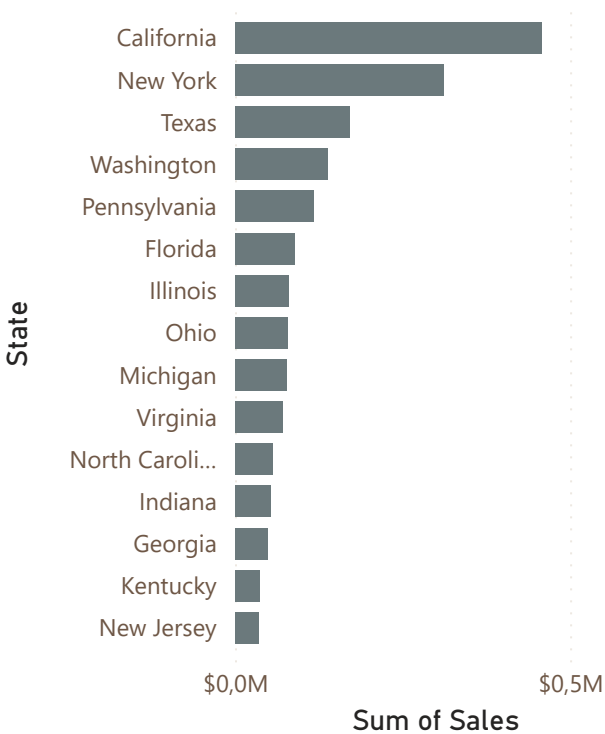
Sum of Sales by Region



Best Sellers




Sum of Sales by State



M Sales by City and Region



M Sales and Sum of Sales by Category





SUPERSTORE

01/01/2014

01/12/2017



Category

Select all

Furniture

Office Supplies

Technology

M Sales and M Sales by Año, Mes and Category

Category ● Furniture ● Office Supplies ● Technology

Furniture

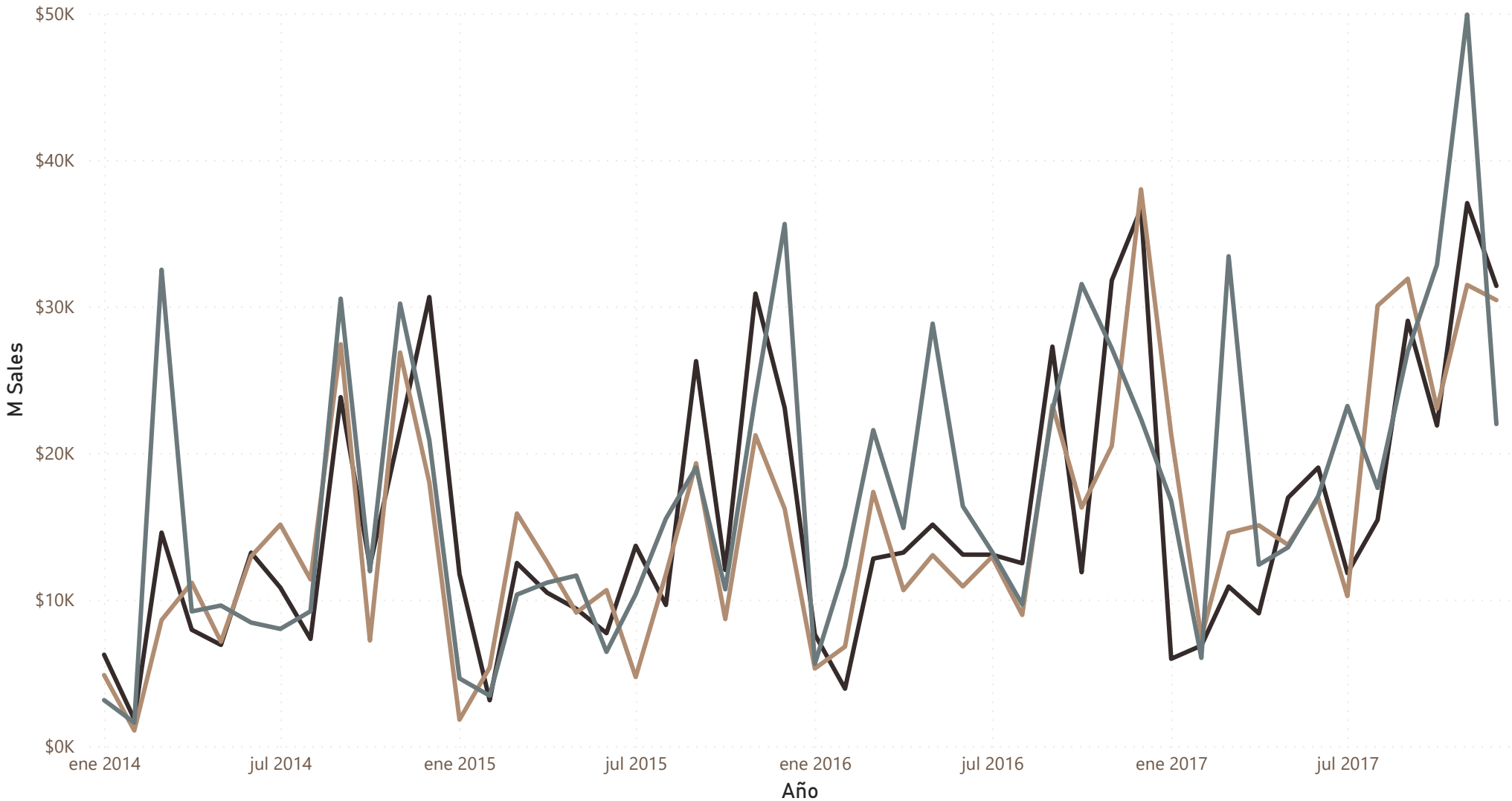
Category

\$2M

Sales

2,30M

M Sales Last Year



M Sales by Año, Mes and Category

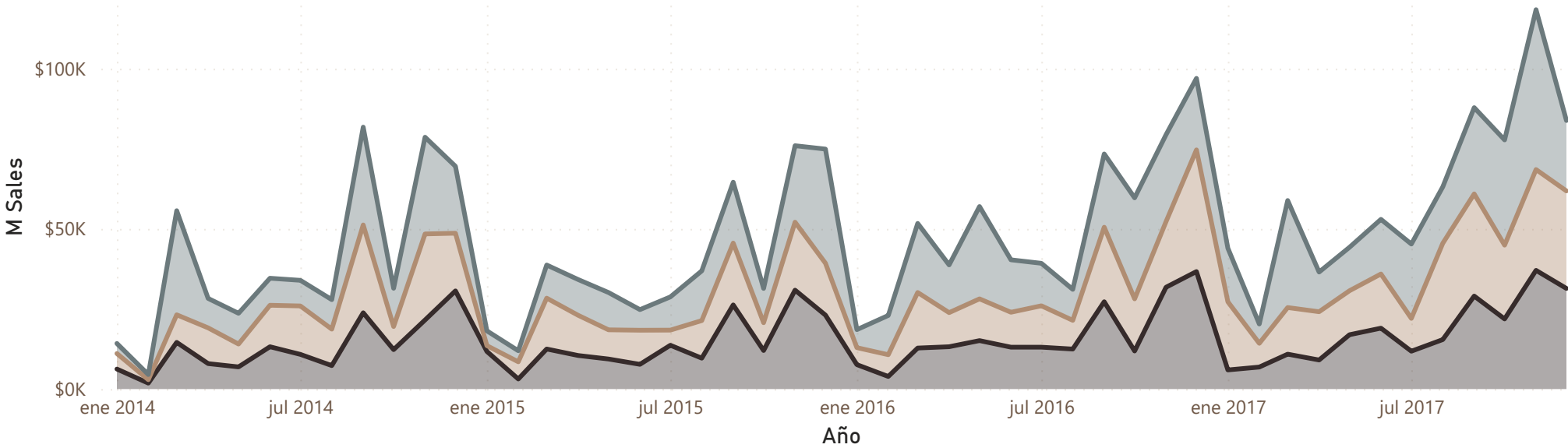
Category ● Furniture ● Office Supplies ● Technology

Furniture

Category

\$2M

Sales



Product Name	Office Supplies	Technology
Canon imageCLASS 2200 Advanced Copier		\$61.600
Fellowes PB500 Electric Punch Plastic Comb Binding Machine with Manual Bind	\$27.453	
Hewlett Packard LaserJet 3310 Copier		\$18.840
HP Designjet T520 Inkjet Large Format Printer - 24" Color		\$18.375
Canon PC1060 Personal Laser Copier		\$11.620

2,30M

M Sales Last Year



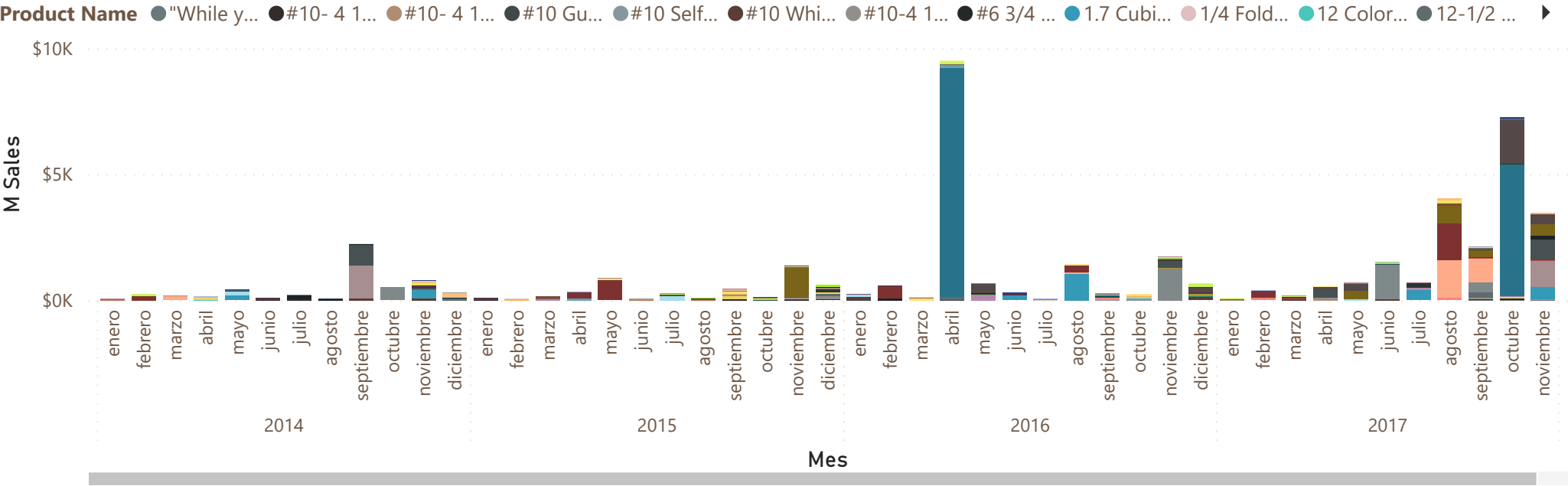
"While you
Were Out"
Message B...

First Product Name


\$2M

Sales

M Sales by Año, Mes and Product Name



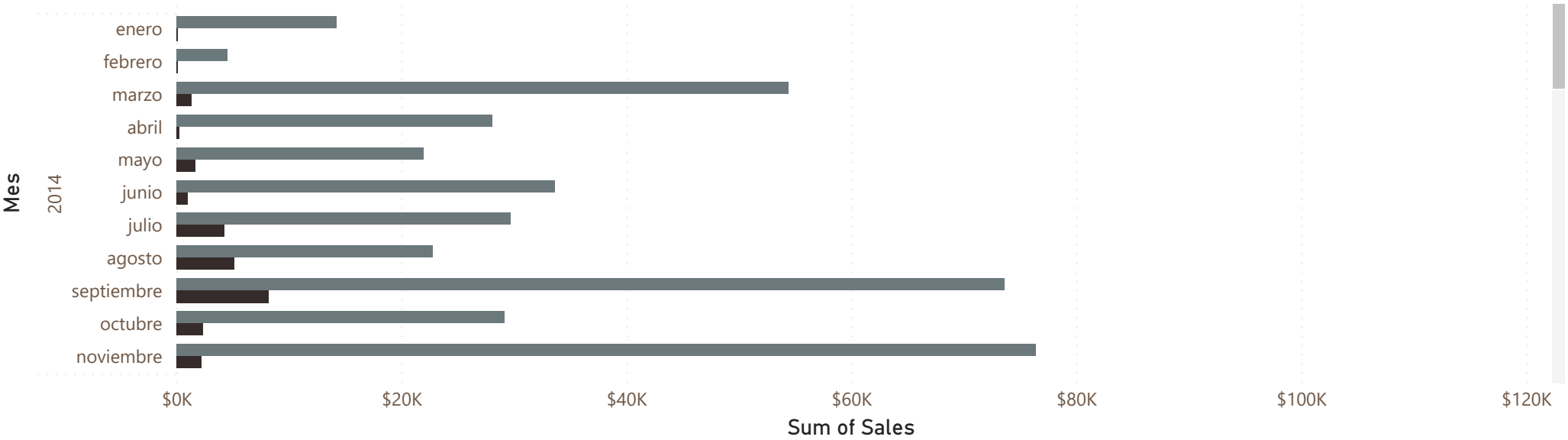
Sum of Profit and M Sales



Product Name	Office Supplies	Technology
Canon imageCLASS 2200 Advanced Copier		\$61.600
Fellowes PB500 Electric Punch Plastic Comb Binding Machine with Manual Bind	\$27.453	
Hewlett Packard LaserJet 3310 Copier		\$18.840
HP Designjet T520 Inkjet Large Format Printer - 24" Color		\$18.375
Canon PC1060 Personal Laser Copier		\$11.620

Sum of Sales by Año, Mes and Returned

Returned  (Blank)  Yes




Furniture

Category

\$2M

Sales

Sum of Profit and M Sales



Returned	Furniture	Office Supplies	Technology
	92,14%	92,14%	92,14%
Yes	7,86%	7,86%	7,86%