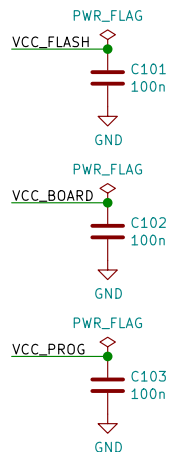
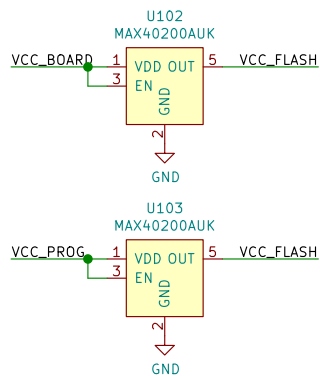
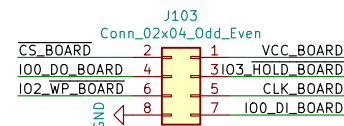
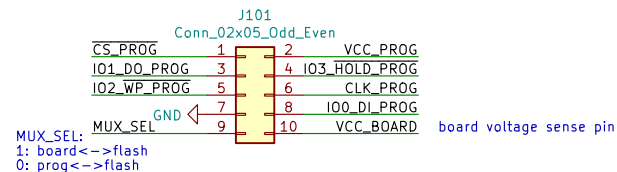
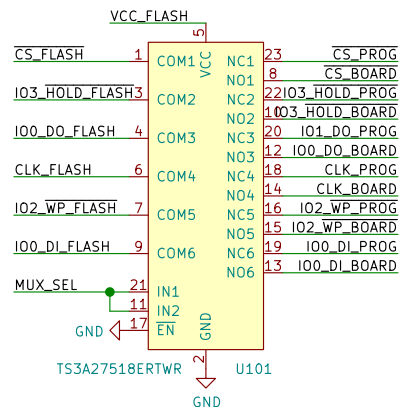
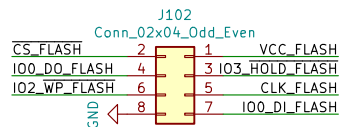


assumption: VCC_BOARD is about the same as VCC_PROG an both are between 1.8V and 3.3v



Sheet: /
File: qspimux.sch

Title:

Size: A4

Date:

KiCad E.D.A. eeschema (5.0.0-rc3-dev-2-g101b68b)

Rev:

Id: 1/1