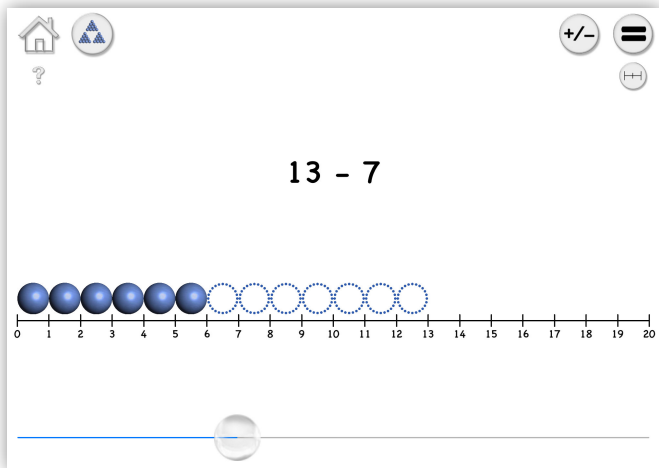




"Subtraction Activity"



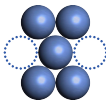
- 1) Create the number 13 and then press the  button.
- 2) Drag the slider to the left until there are 7 missing.
- 3) Read the answer using the number line.
- 4) Press  to check your answer.

Match each equation to a picture and
solve by counting the dots

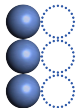
$6 - 3 =$



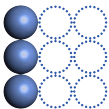
$7 - 2 =$



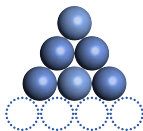
$6 - 4 =$



$4 - 2 =$




$10 - 4 =$



$4 - 1 =$



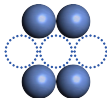
$5 - 3 =$



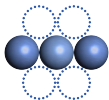
$9 - 6 =$

Solve the problems by matching each equation picture. One of the equations has no match so check carefully.

$$6 - 4 =$$



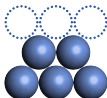
$$7 - 4 =$$



$$9 - 3 =$$



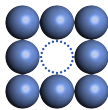
$$9 - 1 =$$



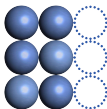
$$6 - 5 =$$



$$4 - 2 =$$



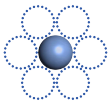
$$8 - 3 =$$



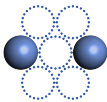
$$7 - 3 =$$

Match each equation to a picture and
solve by counting the dots

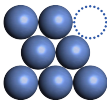
$8 - 1 =$



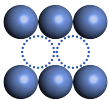
$7 - 5 =$



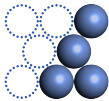
$4 - 2 =$



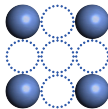
$9 - 5 =$



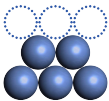
$8 - 4 =$



$7 - 2 =$



$7 - 6 =$



$8 - 2 =$