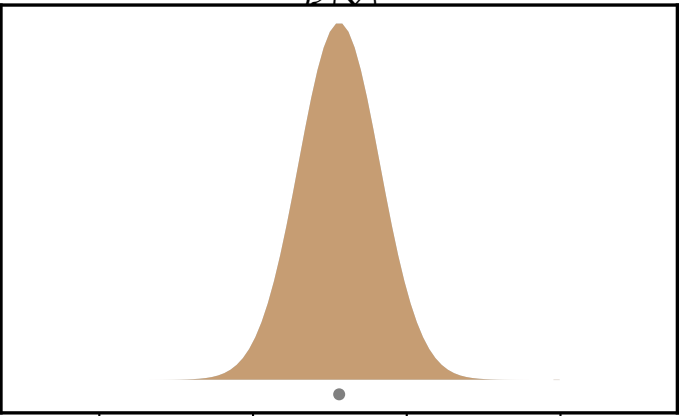


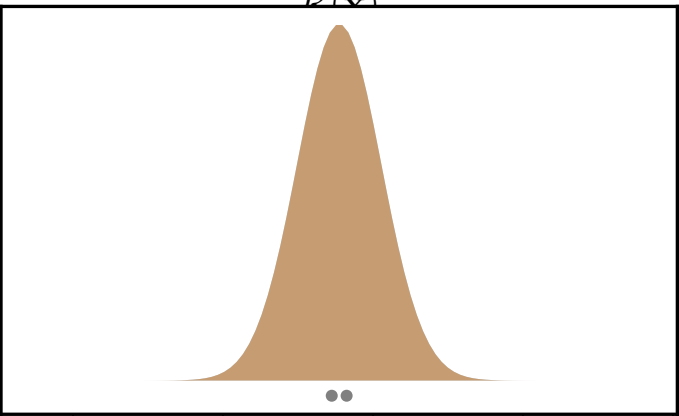
-0.5 0.0 0.5 1.0

$\mathcal{P}(\mathbf{x})$



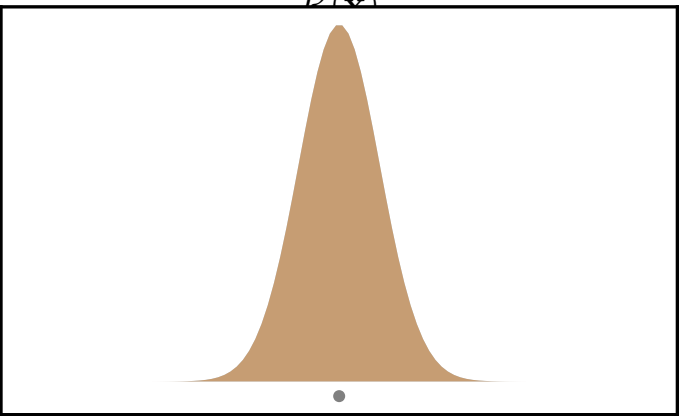
-0.5 0.0 0.5 1.0

$\mathcal{P}(\mathbf{x})$



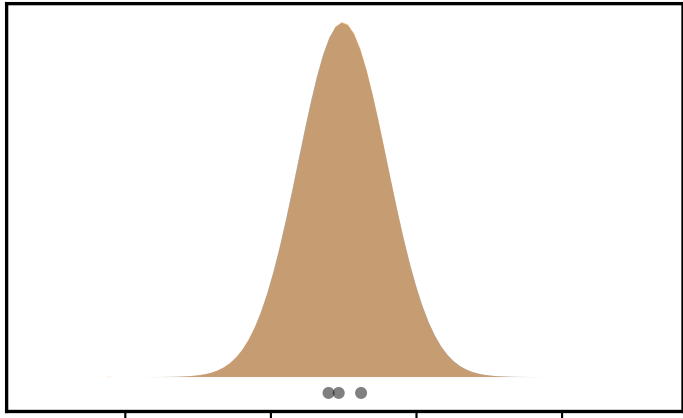
-0.5 0.0 0.5 1.0 1.5

$\mathcal{P}(\mathbf{x})$



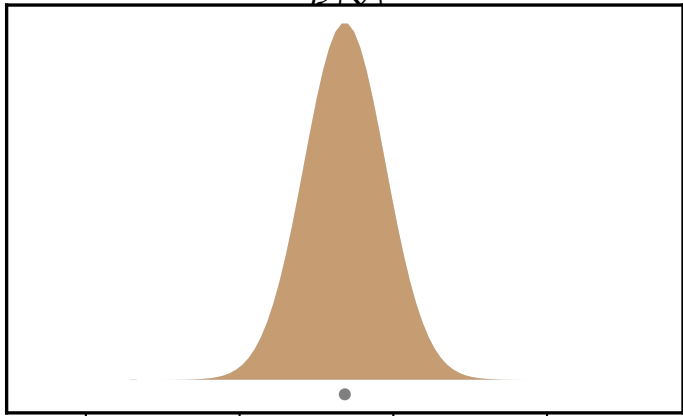
-0.5 0.0 0.5 1.0

$\mathcal{R}(\mathbf{x})$



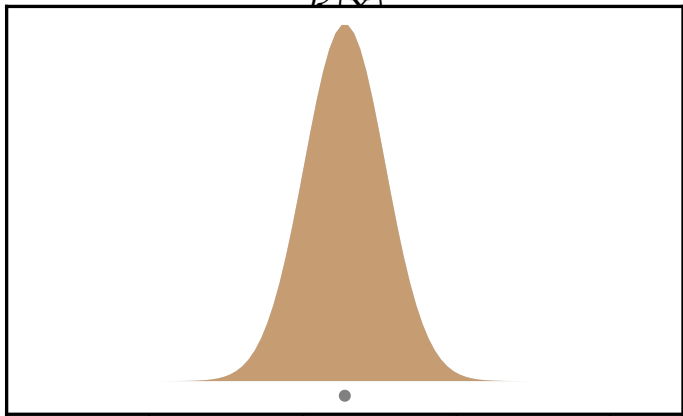
-0.5 0.0 0.5 1.0

$\mathcal{P}(\mathbf{x})$



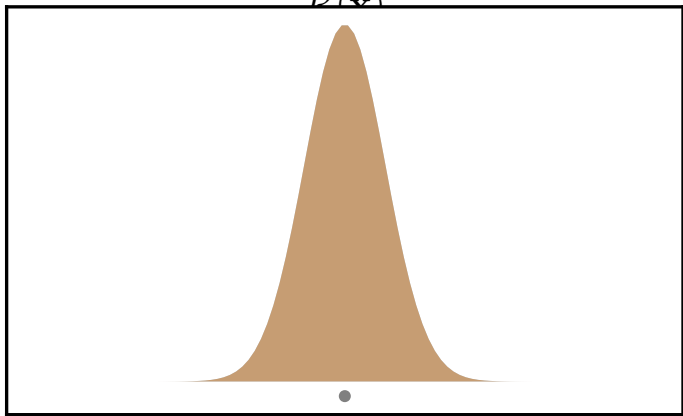
-0.5 0.0 0.5 1.0

$\mathcal{P}(\mathbf{x})$



-0.5 0.0 0.5 1.0

$\mathcal{P}(\mathbf{x})$



-0.5 0.0 0.5 1.0 1.5

$\mathcal{R}(\mathbf{x})$