



INFOSYS OPEN

356,439.3

INFOSYS CLOSE

355,920.75

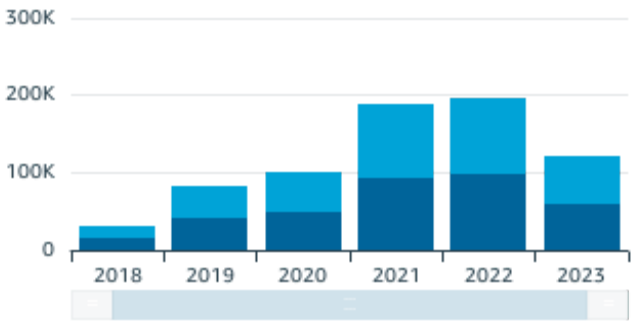
INFOSYS HIGH

359,577.6

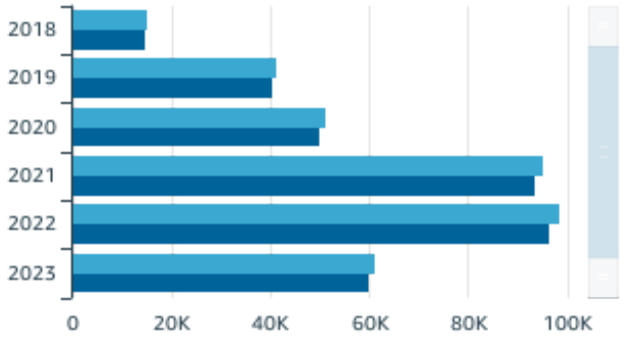
INFOSYS LOW

352,673.95

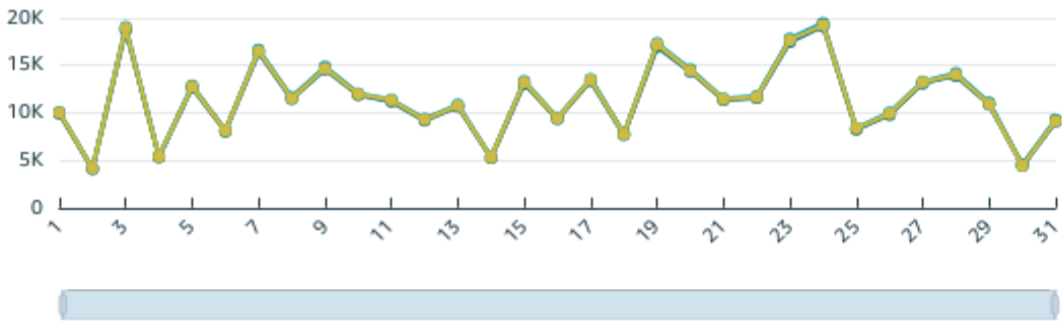
INFOSYS OPEN AND CLOSE BY YEAR



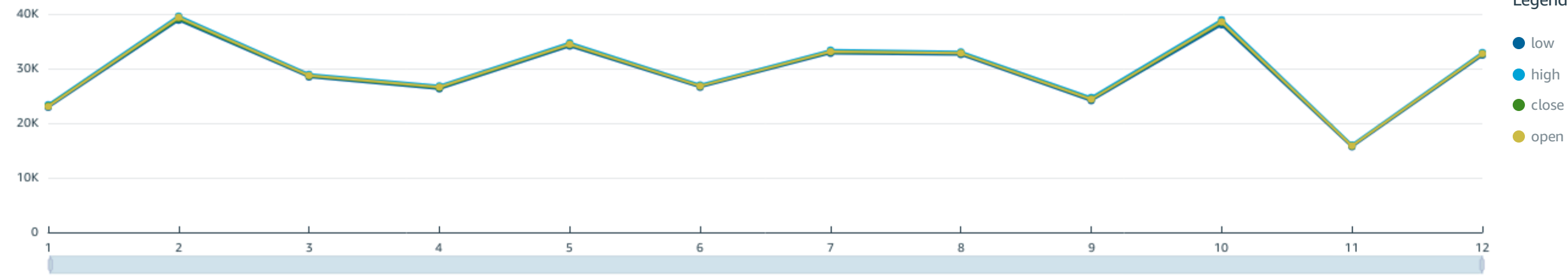
INFOSYS HIGH AND LOW BY YEAR



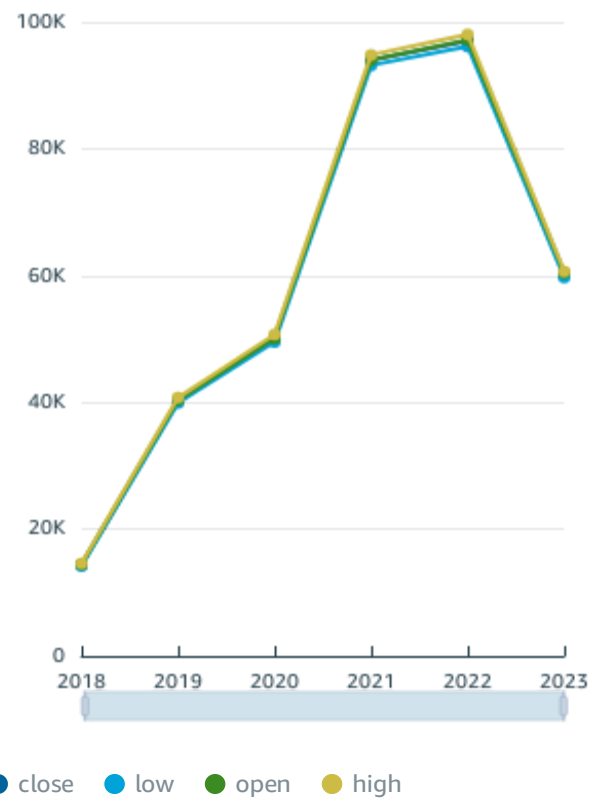
INFOSYS STOCK BY DAY



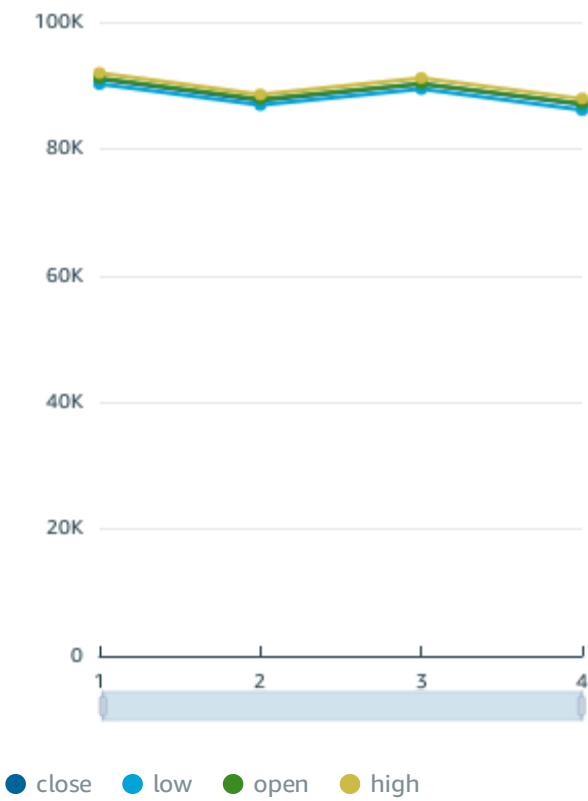
INFOSYS STOCK BY MONTH



INFOSYS STOCKS BY YEAR



INFOSYS STOCKS BY QUATER



STOCKS BY TIME YEAR, QUATER AND MONTH

year	quarter	month	close	open	high	low	volume
2018	3	8	720.55	712.55	727.15	710.55	10,875,864
2018	3	9	1,451.95	1,454.55	1,466.3	1,441.55	20,191,275
2018	4	10	6,915.05	6,947.6	7,038.5	6,808	76,632,904
2018	4	11	1,288.15	1,310.7	1,317.7	1,259.45	20,935,453
2018	4	12	3,981.6	4,023.65	4,033.65	3,953.5	48,514,500
2019	1	1	5,867.1	5,831.4	5,909.45	5,783.9	77,672,432
2019	1	2	5,946.65	5,986.75	6,019.25	5,904	46,874,934
2019	1	3	2,893.9	2,912.6	2,924.35	2,869.9	38,883,885
2019	2	4	4,419.35	4,427.35	4,456.35	4,379.05	72,802,761
2019	2	5	1,448.85	1,444.65	1,463.95	1,439.45	17,689,602
2019	2	6	2,958.2	2,965.7	2,985.05	2,939.55	23,574,968
2019	3	7	4,554.85	4,532.85	4,593.05	4,514.45	38,000,238
2019	3	8	5,522.95	5,482.2	5,556.35	5,455.15	44,409,188
2019	3	9	3,192.75	3,209.2	3,256.5	3,133.1	44,625,382
2019	4	10	2,106.7	2,110.85	2,147.85	2,080.8	50,300,303
			355,920.75	356,439.3	359,577.6	352,673.95	2,245,378,311