

11

Total POs

333

Total PO Line Items

5031

Total Ordered Units

\$352.2K

Total PO Value (USD)

% Units delivered

0.0 %

73.7 %

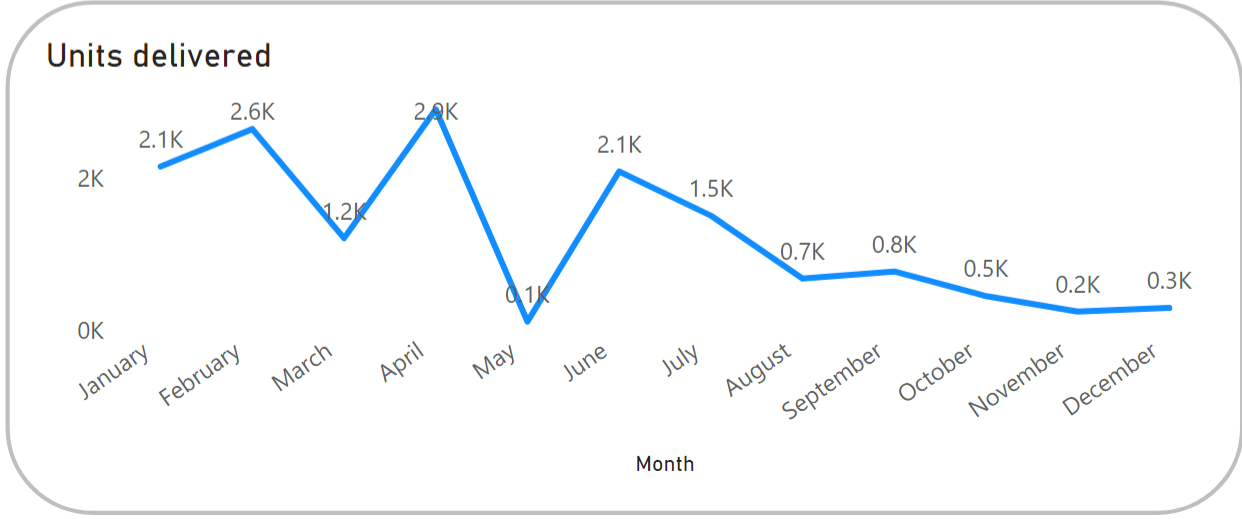
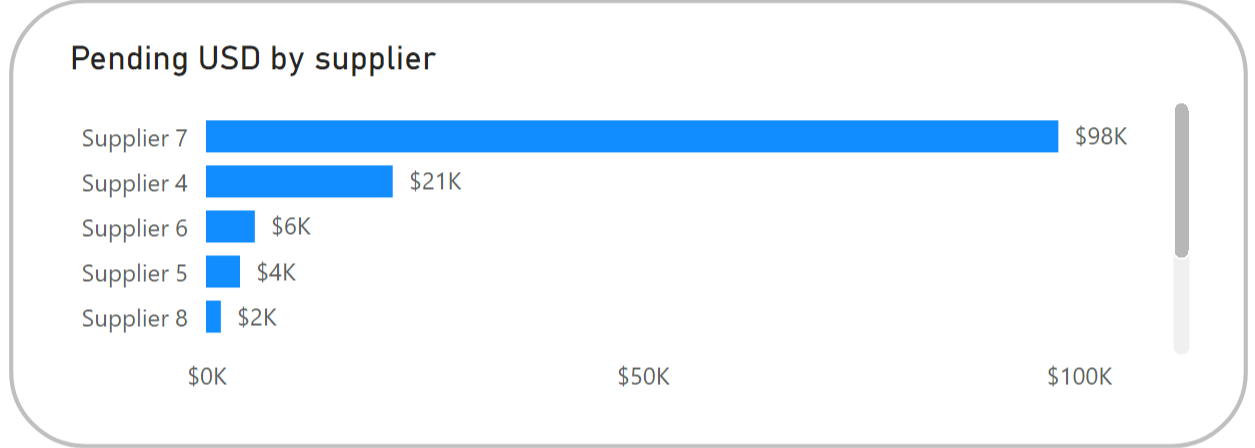
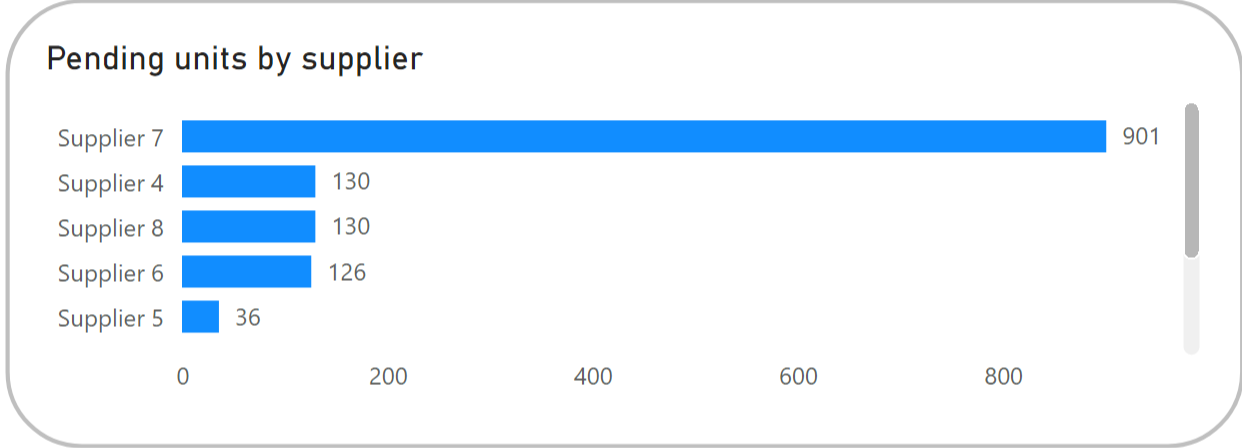
100.0 %

% USD delivered

0.0 %

63.0 %

100.0 %



Month	Year	Material Document	Supplier Name	Sum of Total Value (USD)	% Units Delivered
April	2025	4500022821	Supplier 7	36000	100.0 %
May	2025	4500022874	Supplier 4	66550	78.9 %
May	2025	4500022878	Supplier 7	48193	27.8 %
May	2025	4500022879	Supplier 8	27923	83.8 %
May	2025	4500022880	Supplier 6	19695	90.1 %
May	2025	4500022881	Supplier 5	18288	100.0 %
August	2025	4500023145	Supplier 4	29921	70.7 %
August	2025	4500023146	Supplier 7	61574	0.0 %