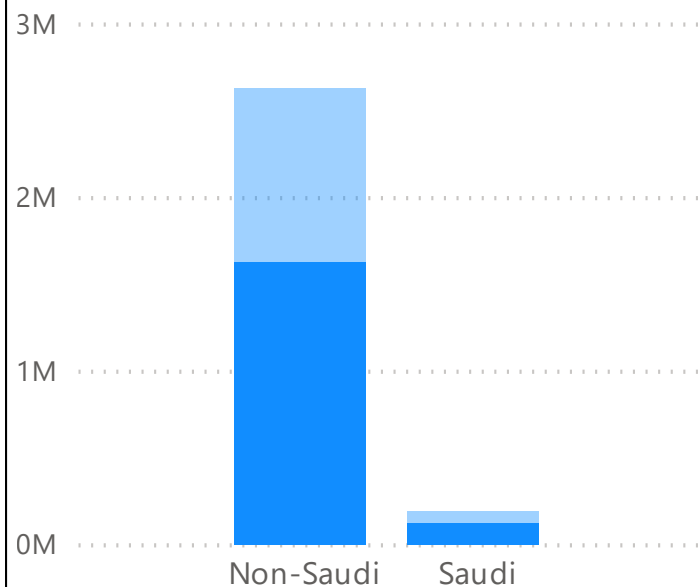


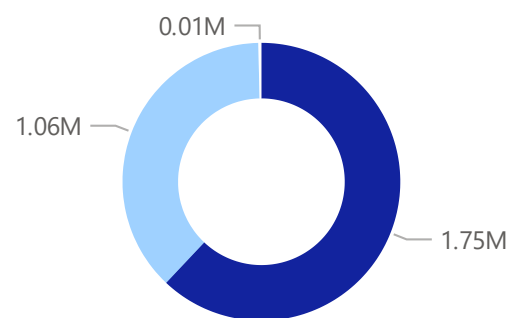
Count Devices By Nationality



Total Devices

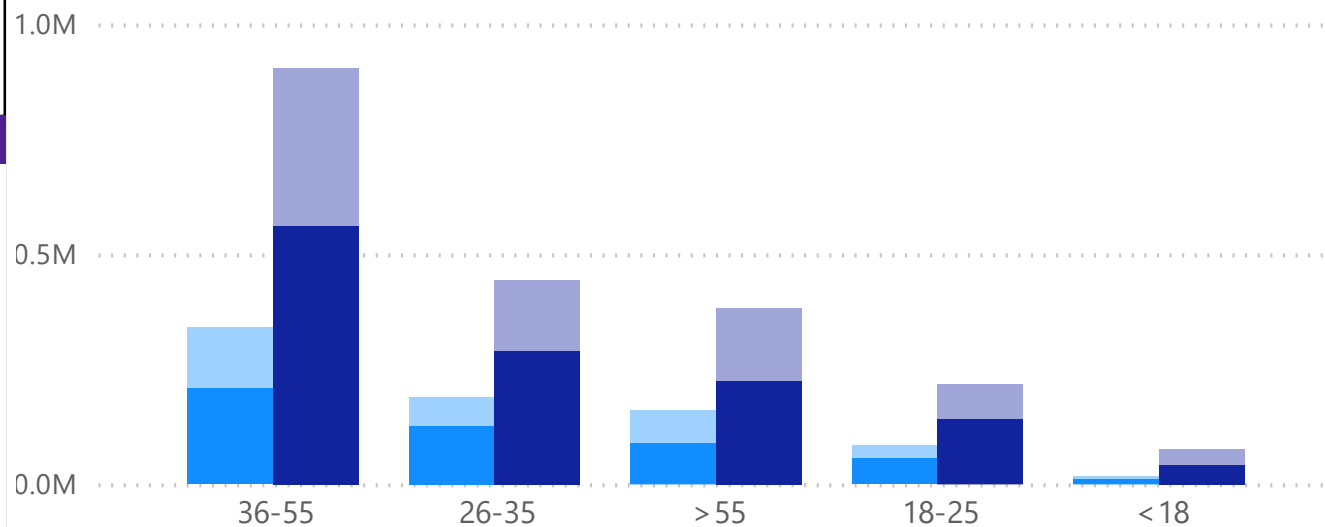
1.75M

Touch and non Touch Screen



Count of Devices by Age Range and Gender

Gender ● Female ● Male



BRAND_NAME	Count of Devices
Nokia	187184
Lenovo	186415
HTC	171422
Sony	147571
Xiaomi	147518
LG	128621
Oppo	90065
Alcatel	72813
Lava	63818
Motorola	61643
Panasonic	59249
Total	1749157

NATIONALITY	Count of Devices
India	141803
Saudi Arabia	123647
Philippines	113105
Egypt	111603
Yemen	110446
Pakistan	108445
Bangladesh	104970
Sudan	96784
Syria	72813
Indonesia	72537
Jordan	44357
Total	1749157

Count of Devices by Year and Gender

Gender ● Female ● Male

