



TOTAL TRANSAKSI

32,2 rb

TOTAL PROFIT

4,3 M

TOTAL SALES

15,3 M

ANALISIS KINERJA BISNIS KIMIA FARMA 2020 - 2023



year: 2... (1) ▾

provinsi ▾

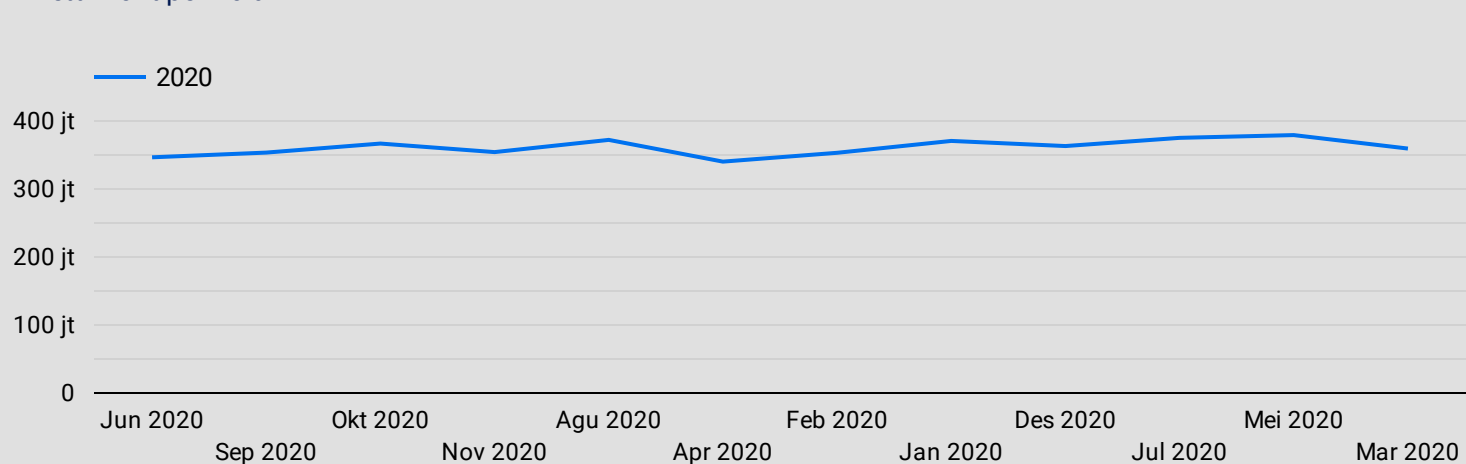
branch... (1) ▾

Nett Profit per Provinsi



nett_profit 97.236.533,05 4.334.714.614,65

Nett Profit per Bulan



TOTAL CUSTOMER

27,3 rb

TOTAL PRODUK

150,0

TOTAL CABANG

1,8 M

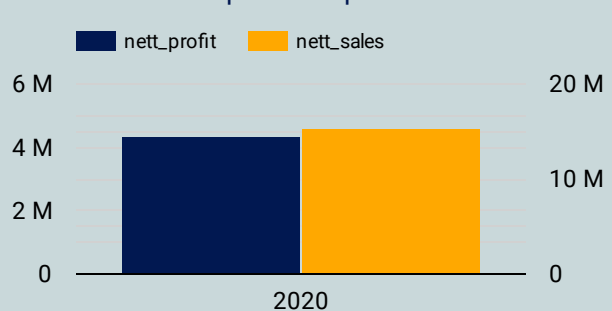
	product_name	transaction_id ▾	nett_sales	nett_profit
1.	Psycholeptics drugs, Hypnotics and sedatives ...	6.506	2.641.033.881	739.062.704,6
2.	Psycholeptics drugs, Anxiolytic drugs	5.150	2.547.787.254	726.769.059,1
3.	Drugs for obstructive airway diseases	4.168	1.950.636.588	545.937.861,25
4.	Other analgesics and antipyretics, Salicylic aci...	4.132	2.088.342.333	595.833.312,3
5.	Antihistamines for systemic use	3.371	1.899.464.718	544.971.698,65
6.	Anti-inflammatory and antirheumatic product...	3.291	1.252.087.277	334.773.155,85
7.	Anti-inflammatory and antirheumatic product...	2.809	1.323.286.978	385.544.542,85

1 - 8 / 8

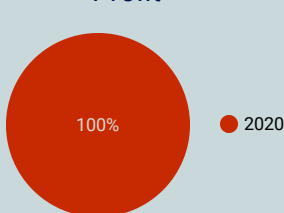
< >



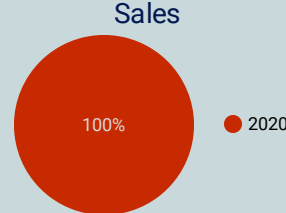
Pendapatan Tiap Tahun



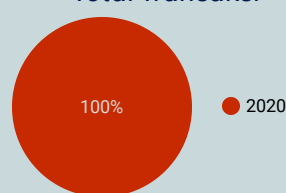
Profit



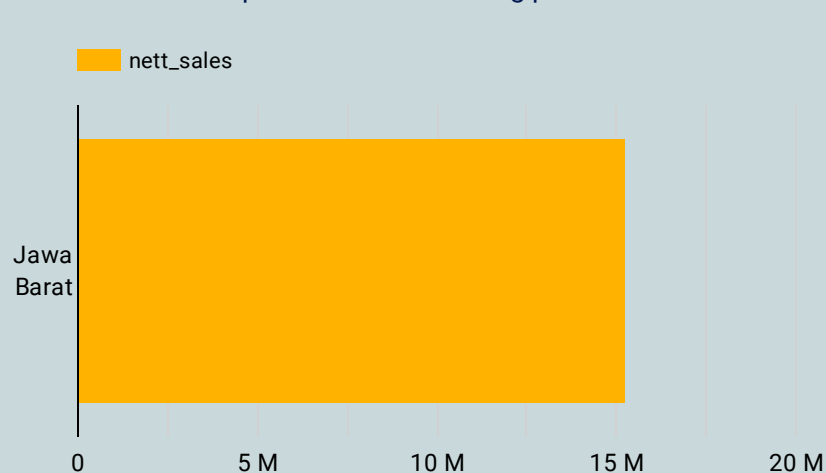
Sales



Total Transaksi



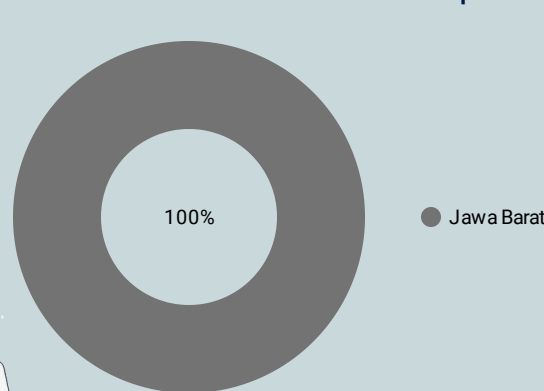
Top 10 Nett sales cabang provinsi



Top 10 Total transaksi cabang provinsi



Distribusi Stok Produk Tiap Provinsi



Top 5 Rating Cabang Tertinggi & Rating Transaksi Terendah

